Case 2	2:19-ml-02905-JAK-MRW Doc	cument 815-1 #:25496	Filed 09/22/23	Page 1 of 302	Page ID
		11.20400			
1	David S. Stellings (pro hac	vice)			
2	dstellings@lchb.com				
3	LIEFF CABRASER HEIM & BERNSTEIN, LLP	ANN			
4	250 Hudson Street, 8th Floo				
5	New York, New York 1001 Telephone: 212.355.9500	3-1413			
6	Facsimile: 212.355.9592				
7	Roland Tellis (SBN 186269))			
8	rtellis@baronbudd.com	,			
9	BARON & BUDD, P.C. 15910 Ventura Boulevard, S	Suite 1600			
10	Encino, CA 91436	1000			
11	Telephone: 818.839.2333				
12	Co-Lead Counsel for Plain	tiffs			
13					
14	UNIT	ED STATES	DISTRICT C	OURT	
15			CT OF CALIF		
16	0			0 (
17	In re ZF-TRW Airbag Con	trol Units			
18	Products Liability Litigation		MDL No. 2905		
19			Case No. 2:19-1	ml-02905-JAK	
20	ALL CASES AGAINST 7 TOYOTA DEFENDANTS				
21			JOINT DECL		
22			PLAINTIFFS' SUPPORT OF		
23			FOR FINAL A		
24			ACTION SET OF ATTORNE	,	
25			AND SERVIC	E AWARDS TO	
26			SETTLEMEN REPRESENTA		
27					
28					
				DECLARATION OF PLA SEL IN SUPPORT OF M APPROVAL AND A	

DECLARATION OF ROLAND TELLIS AND DAVID STELLINGS

We, Roland Tellis and David Stellings, declare as follows:

Roland Tellis is an attorney licensed to practice before this Court and
 all courts of the State of California. David Stellings is admitted to practice before
 this Court *pro hac vice*. We are partners in the law firms of Baron & Budd, P.C. and
 Lieff Cabraser Heimann & Bernstein, LLP, respectively, and were appointed by this
 Court as Co-Lead Counsel for Plaintiffs in the above-captioned matter. ECF 106.

8 2. We have personal knowledge of the following facts, and if called as
9 witnesses, we could and would testify competently to them. We make this
10 declaration in support of Plaintiffs' Motion for Final Approval of Class Action
11 Settlement, and award of attorneys' fees, expenses, and service awards to
12 Settlement Class Representatives under FED. R. CIV. P. 23(e), (h).

13

1

2

Litigation And Settlement History

14 3. Investigating and prosecuting this complex litigation to date has 15 required significant work, effort, and expense over the course of several years. 16 Prior to reaching the Settlement with Toyota, the Plaintiffs and proposed Settlement 17 Class Counsel conducted a comprehensive factual investigation into Plaintiffs' 18 allegations, which involves a highly technical automotive defect. Plaintiffs 19 propounded requests for production and interrogatories on the Toyota Defendants, 20 propounded jurisdictional discovery on Toyota Motor Corporation, and responded 21 to the discovery requests that Toyota served on Plaintiffs. Settlement Class Counsel 22 and Toyota's counsel also met and conferred extensively on Plaintiffs' multiple sets 23 of requests for production and interrogatories and other issues, including Toyota's 24 ESI disclosures.

4. In total, the Defendants have produced or made available more than a
million pages of documents relevant to Plaintiffs' claims and the alleged defect in
this case. Toyota itself produced approximately 145,000 pages of documents, as
well as approximately 4,500 native files including excel spreadsheets, video, and

audio files. Plaintiffs' review and synthesis of the documents and electronically stored information produced to date, as well as other independent research and
 expert work, culminated in the filing of the operative 1,300-page, factually detailed
 ACAC.

5. Settlement Class Counsel have reviewed and analyzed the extensive
6 set of relevant documents produced by Toyota and the other Defendants, as well as
7 confirmatory discovery from Toyota and material they obtained through their own
8 investigative efforts, to inform Plaintiffs' understanding of the strengths and
9 weaknesses of their claims against Toyota.

10 Following the appointment of Settlement Special Master, Patrick A. 6. 11 Juneau, Esq., we spent considerable time and resources in arm's length settlement 12 negotiations with Toyota's counsel for more than a year. The parties participated in at least six in-person mediation sessions, all of which were overseen by the Court-13 14 appointed Settlement Special Master. The parties also engaged in dozens of video 15 and telephonic conferences between these in person conferences. The parties 16 reached agreement on material terms for a settlement in the spring of 2023, and 17 spent the next several weeks drafting and finalizing the settlement agreement before 18 the Court.

19

Settlement Benefits And Anticipated Recovery

20 7. The Settlement benefits are discussed at length in the Court's 21 preliminary Approval Order (ECF 770). In short, the Settlement secures a nonreversionary Settlement Amount of \$78,500,000, inclusive of commitments, to the 22 23 benefit of the proposed Settlement Class. It also provides other valuable benefits to 24 Toyota Class Members, including a 12-year Extended New Parts Warranty valued 25 by a leading warranty expert at \$69,300,000 in economic value for Toyota Class 26 Members with Recalled Vehicles, and additional prospective value of at least 60% 27 of that amount for Unrecalled Vehicles, along with a 10-year Settlement Inspection 28 Program, which will benefit all Toyota Class Members by mandating procedures for the active investigation and documentation of airbag non-deployments in Subject
 Vehicles that may be caused by electrical overstress.

3

The Settlement Class Representatives

4 8. The Toyota Plaintiffs, who all seek to be Settlement Class 5 Representatives, have actively participated in this litigation and will continue to 6 vigorously protect the interests of the class, as they have throughout this litigation. 7 Plaintiffs understand their duties as Settlement Class Representatives and have 8 agreed to consider the interests of absent Toyota Class Members. Plaintiffs have 9 reviewed and uniformly endorsed the Settlement terms, and have no interests that 10 would be in conflict with the Toyota Class Members. Each Representative has also expressed their continued willingness to protect the Class until the Settlement is 11 12 finally approved and its administration completed.

13

<u>Time And Expense Submission</u>

14 9. Pursuant to the Court-entered Common Benefit Order ("CBO"), ECF 15 111, Liaison Counsel, each participating Plaintiff Steering Committee ("PSC") firm, 16 as well as other counsel authorized by Co-Lead Counsel to perform common 17 benefit work, submitted monthly time and expense reports to our firms. Co-Lead Counsel, Liaison Counsel and members of the PSC (along with members and staff 18 19 of their respective firms), and other counsel expressly authorized by Co-Lead 20 Counsel to perform work that may be considered for common benefit compensation 21 are collectively referred to as "Participating Counsel" below.

10. The CBO imposes limitations on the hourly rates for Participating
Counsel of \$895/hour for partners; \$350-\$600/hour for associates; \$415/hour for
document review attorneys; and \$175-\$275/hour for paralegals and assistants. *See*ECF 111 at 5-6. For many timekeepers, these Court-capped hourly rates fall well
below their standard and customary rates. The CBO also imposes limitations on
reimbursable expenses. *Id.* at 4-5.

28

1 11. Attorneys and staff working at our direction and under our supervision 2 collected these common benefit submissions and have maintained a database of all 3 submitted time and expenses. These attorneys and staff reviewed and (using best 4 reasonable efforts) audited the submissions to ensure that only time and expenses 5 that inured to the benefit of the Settlement Class and that advanced the claims 6 resolved in the Class Action Settlement have been included in the time and costs 7 presented in the fee motion.

8

Hours Incurred and Rates Billed

9 12. For the reasons discussed below, we respectfully submit that the 10 attorneys' fees, costs, and expenses requested in the accompanying motion are 11 reasonable.

12 13. This is a large and complex MDL, and involves numerous law firms 13 on both sides of the litigation. As Court-appointed Co-Lead Counsel, we are 14 charged, among other duties, to oversee and supervise all Participating Counsel and 15 to ensure compliance with the rules and guidelines for work performed and 16 expenses incurred for the common benefit of all Plaintiffs in this MDL, including 17 the Toyota Plaintiffs. In this capacity, we have ensured the reasonable, effective, 18 and efficient prosecution of this litigation and the Toyota Plaintiffs' Claims. To that 19 end, we have encouraged the attorneys working on this matter to perform 20 assignments efficiently, including by using the resources and guidance of 21 experienced attorneys on the case. We believe this approach has saved time spent 22 on the litigation overall, with the benefit of insight, guidance, and experience on 23 discrete litigation and strategy issues.

24

14. To date, Participating Counsel have incurred 69,602.5 hours of 25 common benefit time. Using the capped and reduced billing rates set by the Court 26 in the CBO, the total lodestar for in this case the common benefit work performed 27 by Participating Counsel is \$38,644,811.50. The total lodestar applying each 28 timekeeper's standard and routinely Court-approved hourly rates is \$43,214,303, so

1 the capped rates represent a reduction of nearly 10.6% (\$4,569,491.50) from the 2 market-rate fees of participating counsel.

3

In our professional judgment and based on our familiarity with the 15. 4 work performed at our direction, we estimate the work fairly and reasonably 5 attributed to efforts that benefited the Settlement Class and the prosecution of their 6 claims against Toyota as follows: from the total hours worked, 70% of the efforts 7 are attributable to the six Vehicle Manufacturer Defendants, and the remaining 30% 8 of work is specific to the two supplier Defendants (ZF and ST Micro), recognizing 9 that much of the work for the suppliers also advances the claims against the Vehicle 10 Manufacturer Defendants.

11 16. Within the amount allotted to the Vehicle Manufacturer Defendants, 12 we estimate approximately 40% of that work is reasonably associated with Toyota. 13 This apportionment to Toyota is supported by: (a) the size and scale of the Toyota 14 Class, which alone covers nearly a third of the at least 15 million Class Vehicles at 15 issue in this consolidated litigation; (b) the focused efforts on Toyota and the other 16 Defendants' joint pleading challenges to Plaintiffs' Consolidated Class Action 17 Complaint; (c) Toyota's unique attacks on Plaintiffs' claims and the resulting work 18 required to respond, including the motion to sever claims against Toyota from all 19 other Defendants, the motion to compel arbitration, and the appeal (since dropped) 20 of the same; (d) the discovery, investigative and expert work that developed and 21 advanced the Toyota Plaintiffs' claims to this favorable resolution; and (e) the 22 focused, intensive, and novel efforts to develop and negotiate over the course of more than a year a comprehensive Settlement structure with Toyota as the first 23 24 settling Defendant—including innovative features such as the Inspection 25 Program—that we reasonably anticipate will inform efficient negotiations in any 26 subsequent settlements in this case.

27 17. Pursuant to the above formula, to date, in furtherance of the work 28 described above associated with the Toyota Plaintiffs' claims against Toyota, among

Case 2:19-ml-02905-JAK-MRW Document 815-1 Filed 09/22/23 Page 7 of 302 Page ID #:25502

other tasks and responsibilities, and pursuant to the terms of the CBO, the lodestar
 resulting from those hours using the capped and reduced billing rates set by the
 Court in the CBO is \$10,820,547.22 and the blended average billing rate is
 \$500.57.¹ Using this time alone, the lodestar multiplier resulting from Settlement
 Class Counsel's fee request is 2.31.

6 18. However, even more work will be required to: (1) obtain final approval
7 of the Settlement; (2) protect the Settlement on appeal (if any appeals are lodged);
8 and (3) oversee and help implement the Settlement until the end of the three-year
9 Claims Period, which will include, among other things, responding to inquiries
10 from Toyota Class Members who owned or leased one of the approximately 5.2
11 million Subject Vehicles.

12 19. We reasonably anticipate that Settlement Class Counsel will incur
approximately 1,050 hours (\$700,000 in lodestar) to finalize, protect, and
implement the Settlement over the course of a three years claims period, and
through the course of appeals, if any. This brings the total lodestar to
\$11,520,547.22 and yields a multiplier of 2.17.

17 Attached as **Exhibit A** to this declaration is a spreadsheet that presents 20. a summary of the common benefit work performed by Participating Counsel, as 18 19 well as the "reserved" or projected time described above. The spreadsheet is 20 organized by the 13 specific task categories set forth in the CBO, and lists the law 21 firms, names, positions, number of hours worked, hourly rate, and fees for each of 22 the attorney and staff members who performed the common benefit work, and 23 formatted in substantially the same form as the model spreadsheet in Exhibit G of 24 the Court's Standing Order, with some minor adjustments to the formatting due to 25 the size and scope of the data.

26

28 \$12,100,004.84, so this number represents a reduction of nearly 10.6% (\$1,279,457.62) from the market-rate fees of participating counsel.

 ¹ The total lodestar to date for work attributable to Plaintiffs' claims against Toyota applying each timekeeper's standard and routinely Court-approved hourly rates is \$12,100,004.84, so this number represents a reduction of nearly 10.6%

1 21. Attached as **Exhibit B** to this declaration is a spreadsheet that presents 2 the same information as Exhibit A, but organized by attorney/staff member, and 3 includes a grand total of all the fees across all timekeepers and all law firms, and 4 formatted in substantially the same form as the model spreadsheet in Exhibit G of 5 the Court's Standing Order, with some minor adjustments to the formatting due to 6 the size and scope of the data.

7 22. As Exhibits A and B demonstrate, Participating Counsel expended 8 significant hours on Pleadings, Briefs, and Legal Research. This includes, among 9 other things: (1) investigating, researching and drafting a 500+ page Consolidated 10 Amended Complaint and a 1,300+ page Amended Consolidated Class Action 11 Complaint; and (2) analyzing, researching, and drafting complex motion to dismiss 12 briefing, motion to compel arbitration and motion to sever briefing, as well as the 13 settlement approval briefing. All of this was essential to informing the strengths and 14 weaknesses of the Toyota Plaintiffs' claims, and critical to the success of the case.

15 23. Discovery and Document Review also comprise a significant portion 16 of the total hours billed. But it bears repeating that in response to Plaintiffs' 17 discovery requests, Toyota produced approximately 145,000 pages of documents 18 and 4,500 native files (including Excel spreadsheets, video/audio files, etc.) in the 19 MDL, while other Defendants—including the ZF and STMicro Defendants— 20 produced the millions of pages of documents in this MDL, many of which were 21 relevant to the Toyota Plaintiffs' claims. Analyzing those documents was a massive 22 undertaking that encompassed much more than simple "doc review," as some 23 (improperly) understand that term. To streamline the review of MDL documents for 24 this litigation, we—along with attorneys at our firms working under our 25 supervision—developed and honed targeted search terms to isolate documents 26 relevant to the ACU Defect and its symptoms, and Defendants' analyses thereof, 27 and also developed a nuanced coding panel and trained attorneys in its use and in 28 the case contours. Those attorneys then carefully reviewed, analyzed, and coded

Toyota and other Defendants' productions. That analysis and coding was reviewed
 for quality control. In short, all of this time was essential in understanding the
 strengths and weaknesses of the case.

4

Settlement Class Counsel's Billing Rates Are Reasonable

24. 5 Settlement Class Counsel are highly skilled practitioners with 6 significant experience litigating complex class actions, including automotive defect 7 class actions. As such, the capped billing rates identified above are reasonable, and 8 indeed, a material reduction from the standard hourly rates used by many of the 9 attorneys working on this matter. For example, Mr. Stellings' standard hourly rate 10 is \$1,230 and Mr. Tellis' standard hourly rate is \$1,100, rates established in line 11 with the prevailing market rates for their offices (New York and Los Angeles), and 12 each have applied the CBO capped \$895 rate to their hours. For those attorneys 13 who reported their standard hourly rates in addition to the CBO capped rates, we 14 include that information in the attached Exhibits.

15 25. Settlement Class Counsel's rates have been accepted by courts in other 16 contingent complex litigation and class actions. We have cited recent cases 17 approving our rates in the Motion, including: *Ramirez v. Trans Union, LLC*, No. 12-18 CV-00632-JSC, 2022 WL 17722395, at *9 (N.D. Cal. Dec. 15, 2022) (approving 19 hourly rates ranging "from \$1,325 to \$560 for partners and associates, and \$485-20 \$455 for 'litigation support' and paralegals"); *Gutierrez, JR. v. Amplify Energy* 21 Corp., No. 8:21-cv-01628-DOC (JDEx) (C.D. Cal. Jan. 26, 2023), ECF Nos. 667, 22 726 (standard hourly rates of \$650-\$1,010/hour for partners, \$640-\$675/hour for 23 associates, and \$525/hour for discovery/document review attorneys were 24 "consistent with market rates"); In re Wells Fargo & Co. S'holder Derivative Litig., 25 445 F. Supp. 3d 508, 527 (N.D. Cal. 2020), *aff'd*, 845 F. App'x 563 (9th Cir. 2021) 26 (approving hourly rates up to \$1,075 for partners and \$660 for associates); *Waldrup* 27 v. Countrywide Fin. Corp., No. 213CV08833CASAGRX, 2020 WL 13356468, at 28 *2 (C.D. Cal. July 16, 2020) (approving Baron & Budd's hourly rates of \$825 to

1 \$975 for partners, and \$495 to \$625 for associates, requested at ECF 479-1 at 16); 2 In re Toyota Motor Corp. Unintended Acceleration Mktg., Sales Pracs., & Prod. 3 *Liab. Litig.*, No. 810ML02151JVSFMOX, 2013 WL 12327929, at *33 (C.D. Cal. 4 July 24, 2013) (approving rates up to \$950 per hour over ten years ago in 5 automotive class action); Schroeder v. Envoy Air, Inc., No. CV 16-4911-MWF 6 (KSX), 2019 WL 2000578, at *8 (C.D. Cal. May 6, 2019) (approving rates of up to 7 \$890 for partners and up to \$750 for associates); Keegan v. Am. Honda Motor Co., 8 *Inc.*, No. CV 1009508 MMM AJWx, 2014 WL 12551213, at *23 (C.D. Cal. Jan. 9 21, 2014) (approving class counsel's hourly rates up to \$875 for partners and \$595 10 for associates). 11 26. Additionally, empirical data regarding the average rates charged in this 12 District supports the reasonableness of Settlement Class Counsel's billing rates. 13 Specifically, the "Real Rate Report identifies attorney rates by location, experience, 14 firm size, areas of expertise and industry, as well as specific practice areas, and is 15 based on actual legal billing, matter information, and paid and processed invoices 16 from more than eighty companies." Rolex Watch USA Inc. v. Zeotec Diamonds Inc., 17 No. CV021089PSGVBKX, 2021 WL 4786889, at *3 (C.D. Cal. Aug. 24, 2021). 18 The most recent Real Rate Report, based on data collected through Q2 27. 19 of 2022 (i.e., not adjusted for the subsequent inflation in the last year), reflects 20 hourly rates for litigation partners in Los Angeles of \$516 (for the first quartile) to 21 \$1,049 (for the third quartile), with an average hourly rate of \$725. For Los Angeles 22 litigation associates, hourly rates are \$400-\$855 per-hour, with an average hourly 23 rate of \$642. A copy of the real Rate Report is attached as **Exhibit C** to this 24 declaration. 25 **Costs Incurred**

26 28. Settlement Class Counsel seek reimbursement of \$472,730.40 in
27 litigation expenses. This includes \$397,730.40 in costs already incurred for the
28 benefit of the Class, as well as \$75,000 in projected costs that Settlement Class

Counsel is responsibly reserving to cover expenses associated with the on-the ground enforcement and assistance efforts this Settlement will require over the next
 three years—including, for example, maintaining the document hosting platform,
 and protecting the settlement until after all potential appeals are resolved. The CBO
 imposes limitations on travel and other costs to further ensure the reasonableness
 thereof.

7 29. In Table 1, below, the requested costs are broken down by the 8 categories enumerated in Exhibit B to the Common Benefit Order. See ECF 111, 9 Ex. B. To arrive at the costs attributed to the Toyota Settlement for reimbursement, 10 Settlement Class Counsel applied the framework described in paragraphs 15-16 11 above to the common benefit expenses incurred to date, and included certain costs 12 specifically attributable only to the Toyota Plaintiffs' claims and to effectuating and 13 supporting the proposed Settlement, to thus to reasonably and fairly allocate the 14 costs attributable to the Plaintiffs' claims against Toyota.

<u>Table 1</u>						
Costs by Category						
CBO Category	Common Benefit Costs					
1 - Assessment Fees	N/A					
2 - Federal Express / Local Courier, etc.	\$4,238.48					
3 - Postage Charges	\$347.29					
4 - Facsimile Charges	\$0					
5 - Long Distance	\$55.64					
6 - In-House Photocopying	\$2,394.76					
7 - Outside Photocopying	\$529.98					
8 - Hotels	\$25,026.29					
9 - Meals	\$6,916.08					
10 - Mileage	\$0					
11 - Air Travel	\$40,257.11					
	DECLARATION OF PL					

15

16

17

18

19

20

21

22

23

24

25

26

27

28

Costs by Categ	ory
CBO Category	Common Benefit Costs
12 - Deposition Costs	\$230.15
13 – Lexis/Westlaw	\$52,050.01
14 - Court Fees	\$4,966.05
15 - Witness / Expert Fees	\$130,295.88
16 - Investigation Fees / Service Fees	\$11,382.17
17 - Transcripts	\$123.03
18 - Ground Transportation	\$7,623.53
19 - Miscellaneous	\$0
Additional expenses not included in CBO categories:	-
eDiscovery Platform	\$100,501.88
Settlement Special Master	\$10,792.07
Subtotal	\$397,730.40
Reserved	\$75,000
Total	\$472,730.40

30. A few categories merit further explanation. A significant cost
 (\$100,501.88) was for the eDiscovery services and document processing platform.
 Although not included as a category in the CBO, this cost was necessary for
 processing, maintaining, and analyzing the millions pages of documents produced
 in this case.

18

31. Settlement Class Counsel also incurred material additional expenses
for experts on a number of technical and other subjects. This is not surprising given
the technical nature of the litigation and the thorough efforts undertaken to resolve
it. The experts' involvement was significant and their contributions were critical to
the litigation and resolution.

* * * 1 2 32. For the foregoing reasons, and those outlined in Plaintiffs' Motion, 3 Plaintiffs seek final approval of the Settlement as well as an award of \$25 million in 4 fees and \$472,730.40 in costs pursuant to Federal Rule of Civil Procedure 23(h), to 5 be allocated by Co-Lead Counsel among Participating Counsel that performed work 6 related to Plaintiffs' claims against Toyota in this case. 7 33. Based on our significant experience in complex automotive defect 8 class cases like this one, and Settlement Class Counsel's work in this case day in 9 and day out for over four years, we are confident in the result obtained for the 10 Toyota Class Members here and the process used to reach it, and strongly 11 recommend its approval. 12 We declare under penalty of perjury under the laws of the State of California 13 14 that the foregoing is true and correct. Executed this 22nd day of September 2023 at 15 Encino, California by Roland Tellis and at New York, New York by David Stellings. 16 17 /s/ Roland Tellis 18 **Roland Tellis** 19 20 /s/ David Stellings 21 **David Stellings** 22 23 24 25 26 27 28 DECLARATION OF PLAINTIFFS' CO-LEAD

Case 2:19-ml-02905-JAK-MRW Document 815-1 Filed 09/22/23 Page 14 of 302 Page ID #:25509

EXHIBIT A

Case 2:19-mI-02905-JAK-MRW Document 815-1 Filed 09/22/23 Exhibit A - Summary of Hours and Ledestar Organized by Task Codes #.25510

		Fask Category 1: Lead Cour	nsel Duties			
Firm	Timekeeper	Standard Hourly Rate	Reduced Hourly Rate	Hours	Standard Hourly Lodestar	Reduced Hourly Lodestar
Baron & Budd, P.C.	Benavidez, Ernest (Paralegal)	\$250.00	\$250.00	147.2	\$36.800.00	\$36,800.00
Baron & Budd, P.C.	Fernandes, David B. (Associate)	\$600.00	\$600.00	5.3	\$3.180.00	\$3.180.00
Baron & Budd, P.C.	Fernandes, David B. (Associate)	\$675.00	\$600.00	59.7	\$40,297.50	\$35,820.00
Baron & Budd, P.C.	Royster, Shannon (Associate)	\$625.00	\$600.00	25.1	\$15,687.50	\$15,060.00
Baron & Budd, P.C.	Smiley, Elizabeth (Associate)	\$575.00	\$575.00	0.3	\$172.50	\$172.50
Baron & Budd, P.C.	Tamburelli, Adam (Associate)	\$600.00	\$600.00	4	\$2,400.00	\$2,400.00
Baron & Budd, P.C.	Tamburelli, Adam (Associate)	\$675.00	\$600.00	58	\$39,150.00	\$34.800.00
Baron & Budd, P.C.	Tellis, Roland (Partner)	\$1,100.00	\$895.00	1	\$1,100.00	\$895.00
Lieff Cabraser Heimann & Bernstein, LLP	BERTRAM, ANNE (Paralegal)	\$360.00	\$275.00	4.2	\$1,512.00	\$1,155.00
Lieff Cabraser Heimann & Bernstein, LLP	CHINN, VICTORIA (Associate)	\$525.00	\$525.00	3.1	\$1,627.50	\$1,627.50
Lieff Cabraser Heimann & Bernstein, LLP	DESAI, NIMISH (Partner)	\$1,010.00	\$895.00	1.6	\$1,616.00	\$1,432.00
Lieff Cabraser Heimann & Bernstein, LLP	JORDAN, CHRISTOPHER (Staff Attorney/Contract)	\$525.00	\$415.00	4.5	\$2,362.50	\$1,867.50
Lieff Cabraser Heimann & Bernstein, LLP	KENFIELD-KELLEHER, MURIEL (Associate)	\$500.00	\$500.00	1.1	\$550.00	\$550.00
Lieff Cabraser Heimann & Bernstein, LLP	MCBRIDE, KATHERINE (Associate)	\$675.00	\$600.00	19.7	\$13,297.50	\$11,820.00
Lieff Cabraser Heimann & Bernstein, LLP	MCBRIDE, KATHERINE (Partner)	\$675.00	\$675.00	28.5	\$19,237.50	\$19,237.50
Lieff Cabraser Heimann & Bernstein, LLP	MUNOZ, CHRISTOPHER (Paralegal)	\$510.00	\$275.00	5	\$2.550.00	\$1,375.00
Lieff Cabraser Heimann & Bernstein, LLP	NGUYEN, PHONG-CHAU (Partner)	\$790.00	\$790.00	32.4	\$25,596.00	\$25,596.00
Lieff Cabraser Heimann & Bernstein, LLP	NICOLAOU, JOHN (Partner)	\$745.00	\$745.00	6	\$4.470.00	\$4,470.00
Lieff Cabraser Heimann & Bernstein, LLP	STELLINGS, DAVID (Partner)	\$1,230.00	\$895.00	84.4	\$103,812.00	\$75,538.00
Lieff Cabraser Heimann & Bernstein, LLP	WILLIN, MITCHELL (Paralegal)	\$510.00	\$275.00	38.5	\$19,635.00	\$10,587.50
Lien Cabraser Heimann & Demstein, LLF	Total Task Category 1	\$310.00	φ275.00	529.6	\$335.053.50	\$10,387.50 \$284.383.50
		tegory 2: Investigations and	Factual Research	529.0	\$333,033.30	\$204,303.30
Firm	Timekeeper	Standard Hourly Rate	Reduced Hourly Rate	Hours	Standard Hourly Lodestar	Reduced Hourly Lodestar
Ahdoot & Wolfson	Ahdoot, Robert (Partner)	\$895.00	\$895.00	8.5	\$7,607.50	\$7,607.50
Ahdoot & Wolfson	King, Bradley (Partner)	\$850.00	\$850.00	28	\$23,800.00	\$23,800.00
Ahdoot & Wolfson	Maya, Theodore (Partner)	\$895.00	\$895.00	10.1	\$9,039.50	\$9,039.50
Ahdoot & Wolfson	McAuley, Sean (Paralegal)	\$250.00	\$250.00	56.4	\$14,100.00	\$14,100.00
Ahdoot & Wolfson	Wolfson, Tina (Partner)	\$895.00	\$895.00	43.6	\$39,022.00	\$39,022.00
Baron & Budd, P.C.	Benavidez, Ernest (Paralegal)	\$250.00	\$250.00	12.9	\$3,225.00	\$3,225.00
Baron & Budd, P.C.	Fernandes, David B. (Associate)	\$675.00	\$600.00	24.8	\$16,740.00	\$14,880.00
Baron & Budd, P.C.	Mann, Jonas (Associate)	\$600.00	\$600.00	40.7	\$24,420.00	\$24,420.00
Baron & Budd, P.C.	Royster, Shannon (Associate)	\$625.00	\$600.00	5.5	\$3.437.50	\$3,300.00
Baron & Budd, P.C.	Tamburelli, Adam (Associate)	\$675.00	\$600.00	14.4	\$9.720.00	\$8.640.00
Baron & Budd, P.C.						
	Tellis, Roland (Partner)	\$1,100.00	\$895.00			\$11,635.00
· ·	Tellis, Roland (Partner) Barnett, Clay (Partner)	\$1,100.00 \$1.100.00	\$895.00 \$895.00	13	\$14,300.00	\$11,635.00 \$4,385.50
Beasley Allen Crow Methvin Portis & Miles, PC	Barnett, Clay (Partner)	\$1,100.00	\$895.00	13 4.9	\$14,300.00 \$5,390.00	\$4,385.50
Beasley Allen Crow Methvin Portis & Miles, PC Beasley Allen Crow Methvin Portis & Miles, PC	Barnett, Clay (Partner) Miles, Dee (Partner)	\$1,100.00 \$1,100.00		13	\$14,300.00 \$5,390.00 \$3,630.00	\$4,385.50 \$2,953.50
Beasley Allen Crow Methvin Portis & Miles, PC	Barnett, Clay (Partner)	\$1,100.00	\$895.00 \$895.00	13 4.9 3.3	\$14,300.00 \$5,390.00	\$4,385.50
Beasley Allen Crow Methvin Portis & Miles, PC Beasley Allen Crow Methvin Portis & Miles, PC Beasley Allen Crow Methvin Portis & Miles, PC Bleichmar Fonti & Auld LLP (PSC)	Barnett, Clay (Partner) Miles, Dee (Partner) Russell, Brenda (Paralegal) Davis, Anne (Partner)	\$1,100.00 \$1,100.00 \$250.00 \$895.00	\$895.00 \$895.00 \$250.00 \$895.00	13 4.9 3.3 5 0.9	\$14,300.00 \$5,390.00 \$3,630.00 \$1,250.00 \$805.50	\$4,385.50 \$2,953.50 \$1,250.00 \$805.50
Beasley Allen Crow Methvin Portis & Miles, PC Beasley Allen Crow Methvin Portis & Miles, PC Beasley Allen Crow Methvin Portis & Miles, PC Bleichmar Fonti & Auld LLP (PSC) Bleichmar Fonti & Auld LLP (PSC)	Barnett, Clay (Partner) Miles, Dee (Partner) Russell, Brenda (Paralegal) Davis, Anne (Partner) Koo, Jooyoung (Staff Attorney/Contract)	\$1,100.00 \$1,100.00 \$250.00 \$895.00 \$525.00	\$895.00 \$895.00 \$250.00 \$895.00 \$415.00	13 4.9 3.3 5 0.9 8	\$14,300.00 \$5,390.00 \$3,630.00 \$1,250.00 \$805.50 \$4,200.00	\$4,385.50 \$2,953.50 \$1,250.00 \$805.50 \$3,320.00
Beasley Allen Crow Methvin Portis & Miles, PC Beasley Allen Crow Methvin Portis & Miles, PC Beasley Allen Crow Methvin Portis & Miles, PC Bleichmar Fonti & Auld LLP (PSC) Bleichmar Fonti & Auld LLP (PSC) Bleichmar Fonti & Auld LLP (PSC)	Barnett, Clay (Partner) Miles, Dee (Partner) Russell, Brenda (Paralegal) Davis, Anne (Partner) Koo, Jooyoung (Staff Attorney/Contract) Ornelas, Angelica (Associate)	\$1,100.00 \$1,100.00 \$250.00 \$895.00 \$525.00 \$760.00	\$895.00 \$895.00 \$250.00 \$895.00 \$415.00 \$600.00	13 4.9 3.3 5 0.9 8 2.5	\$14,300.00 \$5,390.00 \$3,630.00 \$1,250.00 \$805.50 \$4,200.00 \$1,900.00	\$4,385.50 \$2,953.50 \$1,250.00 \$805.50 \$3,320.00 \$1,500.00
Beasley Allen Crow Methvin Portis & Miles, PC Beasley Allen Crow Methvin Portis & Miles, PC Beasley Allen Crow Methvin Portis & Miles, PC Bleichmar Fonti & Auld LLP (PSC) Bleichmar Fonti & Auld LLP (PSC) Bleichmar Fonti & Auld LLP (PSC)	Barnett, Clay (Partner) Miles, Dee (Partner) Russell, Brenda (Paralegal) Davis, Anne (Partner) Koo, Jooyoung (Staff Attorney/Contract) Ornelas, Angelica (Associate) Samra, Joshua (Associate)	\$1,100.00 \$1,100.00 \$250.00 \$895.00 \$525.00 \$760.00 \$665.00	\$895.00 \$895.00 \$250.00 \$895.00 \$415.00 \$600.00 \$600.00	13 4.9 3.3 5 0.9 8 2.5 3.4	\$14,300.00 \$5,390.00 \$3,630.00 \$1,250.00 \$805.50 \$4,200.00 \$1,900.00 \$2,261.00	\$4,385.50 \$2,953.50 \$1,250.00 \$805.50 \$3,320.00 \$1,500.00 \$2,040.00
Beasley Allen Crow Methvin Portis & Miles, PC Beasley Allen Crow Methvin Portis & Miles, PC Beasley Allen Crow Methvin Portis & Miles, PC Bleichmar Fonti & Auld LLP (PSC) Bleichmar Fonti & Auld LLP (PSC)	Barnett, Clay (Partner) Miles, Dee (Partner) Russell, Brenda (Paralegal) Davis, Anne (Partner) Koo, Jooyoung (Staff Attorney/Contract) Ornelas, Angelica (Associate) Samra, Joshua (Associate) Sullivan, Kasey (Staff Attorney/Contract)	\$1,100.00 \$1,100.00 \$250.00 \$895.00 \$525.00 \$760.00 \$665.00 \$525.00	\$895.00 \$895.00 \$250.00 \$895.00 \$415.00 \$600.00 \$600.00 \$415.00	13 4.9 3.3 5 0.9 8 2.5 3.4 11.4	\$14,300.00 \$5,390.00 \$3,630.00 \$1,250.00 \$805.50 \$4,200.00 \$1,900.00 \$2,261.00 \$5,985.00	\$4,385.50 \$2,953.50 \$1,250.00 \$805.50 \$3,320.00 \$1,500.00 \$2,040.00 \$4,731.00
Beasley Allen Crow Methvin Portis & Miles, PC Beasley Allen Crow Methvin Portis & Miles, PC Beasley Allen Crow Methvin Portis & Miles, PC Bleichmar Fonti & Auld LLP (PSC) Bleichmar Fonti & Auld LLP (PSC)	Barnett, Clay (Partner) Miles, Dee (Partner) Russell, Brenda (Paralegal) Davis, Anne (Partner) Koo, Jooyoung (Staff Attorney/Contract) Ornelas, Angelica (Associate) Samra, Joshua (Associate) Sullivan, Kasey (Staff Attorney/Contract) Sum, Sylvia (Staff Attorney/Contract)	\$1,100.00 \$1,100.00 \$250.00 \$895.00 \$525.00 \$760.00 \$665.00 \$525.00 \$470.00	\$895.00 \$895.00 \$250.00 \$895.00 \$415.00 \$600.00 \$600.00	13 4.9 3.3 5 0.9 8 2.5 3.4	\$14,300.00 \$5,390.00 \$3,630.00 \$1,250.00 \$805.50 \$4,200.00 \$1,900.00 \$2,261.00 \$5,985.00 \$4,700.00	\$4,385.50 \$2,953.50 \$1,250.00 \$805.50 \$3,320.00 \$1,500.00 \$2,040.00
Beasley Allen Crow Methvin Portis & Miles, PC Beasley Allen Crow Methvin Portis & Miles, PC Beasley Allen Crow Methvin Portis & Miles, PC Bleichmar Fonti & Auld LLP (PSC) Bleichmar Fonti & Auld LLP (PSC)	Barnett, Clay (Partner) Miles, Dee (Partner) Russell, Brenda (Paralegal) Davis, Anne (Partner) Koo, Jooyoung (Staff Attorney/Contract) Ornelas, Angelica (Associate) Samra, Joshua (Associate) Sullivan, Kasey (Staff Attorney/Contract) Sum, Sylvia (Staff Attorney/Contract) Weaver, Lesley (Partner)	\$1,100.00 \$1,100.00 \$250.00 \$895.00 \$525.00 \$760.00 \$665.00 \$525.00 \$470.00 \$1,150.00	\$895.00 \$895.00 \$250.00 \$895.00 \$415.00 \$600.00 \$600.00 \$415.00 \$415.00 \$415.00 \$895.00	13 4.9 3.3 5 0.9 8 2.5 3.4 11.4 10 1.1	\$14,300.00 \$5,390.00 \$3,630.00 \$1,250.00 \$805.50 \$4,200.00 \$1,900.00 \$2,261.00 \$5,985.00 \$4,700.00 \$1,265.00	\$4,385.50 \$2,953.50 \$1,250.00 \$805.50 \$3,320.00 \$1,500.00 \$2,040.00 \$4,731.00 \$4,150.00 \$984.50
Beasley Allen Crow Methvin Portis & Miles, PC Beasley Allen Crow Methvin Portis & Miles, PC Beasley Allen Crow Methvin Portis & Miles, PC Bleichmar Fonti & Auld LLP (PSC) Bleichmar Fonti & Auld LLP (PSC)	Barnett, Clay (Partner) Miles, Dee (Partner) Russell, Brenda (Paralegal) Davis, Anne (Partner) Koo, Jooyoung (Staff Attorney/Contract) Ornelas, Angelica (Associate) Samra, Joshua (Associate) Sullivan, Kasey (Staff Attorney/Contract) Sullivan, Kasey (Staff Attorney/Contract) Weaver, Lesley (Partner) Ulrich, Tyler (Partner)	\$1,100.00 \$1,100.00 \$250.00 \$895.00 \$525.00 \$760.00 \$665.00 \$525.00 \$470.00 \$1,150.00 \$980.00	\$895.00 \$895.00 \$250.00 \$895.00 \$415.00 \$600.00 \$600.00 \$415.00 \$415.00 \$415.00 \$895.00 \$895.00	13 4.9 3.3 5 0.9 8 2.5 3.4 11.4 10 1.1 9.2	\$14,300.00 \$5,390.00 \$3,630.00 \$1,250.00 \$805.50 \$4,200.00 \$1,900.00 \$2,261.00 \$5,985.00 \$4,700.00 \$1,265.00 \$9,016.00	\$4,385.50 \$2,953.50 \$1,250.00 \$805.50 \$3,320.00 \$1,500.00 \$2,040.00 \$4,731.00 \$4,150.00 \$984.50 \$8,234.00
Beasley Allen Crow Methvin Portis & Miles, PC Beasley Allen Crow Methvin Portis & Miles, PC Beasley Allen Crow Methvin Portis & Miles, PC Bleichmar Fonti & Auld LLP (PSC) Bleichmar Fonti & Auld LLP (PSC)	Barnett, Clay (Partner) Miles, Dee (Partner) Russell, Brenda (Paralegal) Davis, Anne (Partner) Koo, Jooyoung (Staff Attorney/Contract) Ornelas, Angelica (Associate) Samra, Joshua (Associate) Sullivan, Kasey (Staff Attorney/Contract) Sum, Sylvia (Staff Attorney/Contract) Weaver, Lesley (Partner) Ulrich, Tyler (Partner) Witte, Ryan (Partner)	\$1,100.00 \$1,100.00 \$250.00 \$895.00 \$525.00 \$760.00 \$665.00 \$525.00 \$470.00 \$1,150.00 \$980.00 \$970.00	\$895.00 \$895.00 \$250.00 \$415.00 \$600.00 \$600.00 \$415.00 \$415.00 \$415.00 \$895.00 \$895.00 \$895.00	13 4.9 3.3 5 0.9 8 2.5 3.4 11.4 10 1.1 9.2 3.7	\$14,300.00 \$5,390.00 \$3,630.00 \$1,250.00 \$805.50 \$4,200.00 \$1,900.00 \$2,261.00 \$5,985.00 \$4,700.00 \$1,265.00 \$9,016.00 \$3,589.00	\$4,385.50 \$2,953.50 \$1,250.00 \$805.50 \$3,320.00 \$1,500.00 \$2,040.00 \$4,731.00 \$4,731.00 \$4,150.00 \$984.50 \$8,234.00 \$3,311.50
Beasley Allen Crow Methvin Portis & Miles, PC Beasley Allen Crow Methvin Portis & Miles, PC Beasley Allen Crow Methvin Portis & Miles, PC Bleichmar Fonti & Auld LLP (PSC) Bleichmar Fonti & Auld LLP (PSC)	Barnett, Clay (Partner) Miles, Dee (Partner) Russell, Brenda (Paralegal) Davis, Anne (Partner) Koo, Jooyoung (Staff Attorney/Contract) Ornelas, Angelica (Associate) Samra, Joshua (Associate) Sullivan, Kasey (Staff Attorney/Contract) Sullivan, Kasey (Staff Attorney/Contract) Weaver, Lesley (Partner) Ulrich, Tyler (Partner) Witte, Ryan (Partner) Zack, Stephen (Partner)	\$1,100.00 \$1,100.00 \$250.00 \$895.00 \$525.00 \$760.00 \$665.00 \$525.00 \$470.00 \$1,150.00 \$980.00 \$970.00 \$1,460.00	\$895.00 \$895.00 \$250.00 \$415.00 \$600.00 \$600.00 \$415.00 \$415.00 \$415.00 \$895.00 \$895.00 \$895.00 \$895.00	13 4.9 3.3 5 0.9 8 2.5 3.4 11.4 10 1.1 9.2 3.7 1.1	\$14,300.00 \$5,390.00 \$3,630.00 \$1,250.00 \$805.50 \$4,200.00 \$1,900.00 \$2,261.00 \$5,985.00 \$4,700.00 \$1,265.00 \$9,016.00 \$3,589.00 \$1,606.00	\$4,385.50 \$2,953.50 \$1,250.00 \$805.50 \$3,320.00 \$1,500.00 \$2,040.00 \$4,731.00 \$4,731.00 \$4,150.00 \$8,234.00 \$3,311.50 \$984.50
Beasley Allen Crow Methvin Portis & Miles, PC Beasley Allen Crow Methvin Portis & Miles, PC Beasley Allen Crow Methvin Portis & Miles, PC Bleichmar Fonti & Auld LLP (PSC) Bleichmar Fonti & Auld LP (PSC) Bleichmar Fonti & Auld P (PSC) Bleichmar Fonti & Auld P (PSC) (PSC)	Barnett, Clay (Partner) Miles, Dee (Partner) Russell, Brenda (Paralegal) Davis, Anne (Partner) Koo, Jooyoung (Staff Attorney/Contract) Ornelas, Angelica (Associate) Samra, Joshua (Associate) Sullivan, Kasey (Staff Attorney/Contract) Sullivan, Kasey (Staff Attorney/Contract) Weaver, Lesley (Partner) Ulrich, Tyler (Partner) Witte, Ryan (Partner) Zack, Stephen (Partner) Bartlett, Caroline (Partner)	\$1,100.00 \$1,100.00 \$250.00 \$895.00 \$525.00 \$760.00 \$665.00 \$525.00 \$470.00 \$1,150.00 \$970.00 \$1,460.00 \$875.00	\$895.00 \$895.00 \$250.00 \$415.00 \$600.00 \$600.00 \$415.00 \$415.00 \$895.00 \$895.00 \$895.00 \$895.00 \$895.00 \$895.00	13 4.9 3.3 5 0.9 8 2.5 3.4 11.4 10 1.1 9.2 3.7 1.1 5.7	\$14,300.00 \$5,390.00 \$3,630.00 \$1,250.00 \$4,200.00 \$1,900.00 \$2,261.00 \$5,985.00 \$4,700.00 \$1,265.00 \$9,016.00 \$3,589.00 \$1,606.00 \$48,737.50	\$4,385.50 \$2,953.50 \$1,250.00 \$805.50 \$3,320.00 \$1,500.00 \$2,040.00 \$4,731.00 \$4,731.00 \$984.50 \$8,234.00 \$3,311.50 \$984.50 \$48,737.50
Beasley Allen Crow Methvin Portis & Miles, PC Beasley Allen Crow Methvin Portis & Miles, PC Beasley Allen Crow Methvin Portis & Miles, PC Bleichmar Fonti & Auld LLP (PSC) Bleichmar Fonti & Auld LLP (PSC)	Barnett, Clay (Partner) Miles, Dee (Partner) Russell, Brenda (Paralegal) Davis, Anne (Partner) Koo, Jooyoung (Staff Attorney/Contract) Ornelas, Angelica (Associate) Samra, Joshua (Associate) Sullivan, Kasey (Staff Attorney/Contract) Sullivan, Kasey (Staff Attorney/Contract) Weaver, Lesley (Partner) Ulrich, Tyler (Partner) Witte, Ryan (Partner) Zack, Stephen (Partner)	\$1,100.00 \$1,100.00 \$250.00 \$895.00 \$525.00 \$760.00 \$665.00 \$525.00 \$470.00 \$1,150.00 \$980.00 \$970.00 \$1,460.00	\$895.00 \$895.00 \$250.00 \$415.00 \$600.00 \$600.00 \$415.00 \$415.00 \$415.00 \$895.00 \$895.00 \$895.00 \$895.00	13 4.9 3.3 5 0.9 8 2.5 3.4 11.4 10 1.1 9.2 3.7 1.1	\$14,300.00 \$5,390.00 \$3,630.00 \$1,250.00 \$805.50 \$4,200.00 \$1,900.00 \$2,261.00 \$5,985.00 \$4,700.00 \$1,265.00 \$9,016.00 \$3,589.00 \$1,606.00	\$4,385.50 \$2,953.50 \$1,250.00 \$805.50 \$3,320.00 \$1,500.00 \$2,040.00 \$4,731.00 \$4,731.00 \$4,150.00 \$8,234.00 \$3,311.50 \$984.50

Case 2:19-ml-02905-JAK-MRW Document 815-1 Filed 09/22/23 Exhibit A - Summary of Hours and Ledestar Organized by Task Codes #.25511

Carella Byrne Cecchi Olstein Brody & Agnello, P.C.	Makhail, Mark (Associate)	\$600.00	\$600.00	1.1	\$660.00	\$660.00
Carella Byrne Cecchi Olstein Brody & Agnello, P.C.	Steele, Jordan (Associate)	\$600.00	\$600.00	15	\$9,000.00	\$9,000.00
Carella Byrne Cecchi Olstein Brody & Agnello, P.C.	Temptesta, Laura (Paralegal)	\$225.00	\$225.00	3.6	\$810.00	\$810.00
Casey Gerry Schenk Francavilla Blatt & Penfield LLP	Barron, Seth (Associate)	\$375.00	\$375.00	3.1	\$1,162.50	\$1,162.50
Casey Gerry Schenk Francavilla Blatt & Penfield LLP	Blatt, Gayle M. (Partner)	\$995.00	\$895.00	0.3	\$298.50	\$268.50
asey Gerry Schenk Francavilla Blatt & Penfield LLP	Casey, David S., Jr. (Partner)	\$1,100.00	\$895.00	0.3	\$330.00	\$268.50
asey Gerry Schenk Francavilla Blatt & Penfield LLP	Davis, James (Associate)	\$475.00	\$475.00	1.6	\$760.00	\$760.00
Dicello Levitt & Casey LLC	Tangren, John (Partner)	\$1,210.00	\$895.00	0.2	\$242.00	\$179.00
Gibbs Law Group, LLP	Blumenthal, Aaron (Associate)	\$605.00	\$600.00	15.3	\$9,256.50	\$9,180.00
Gibbs Law Group, LLP	Corbitt, Caroline (Associate)	\$430.00	\$430.00	6.3	\$2,709.00	\$2,709.00
Gibbs Law Group, LLP	Gibbs, Jason (Paralegal)	\$280.00	\$275.00	31.7	\$8,876.00	\$8,717.50
Gibbs Law Group, LLP	Hughes, Dylan (Partner)	\$935.00	\$895.00	9.4	\$8,789.00	\$8,413.00
Gibbs Law Group, LLP	Kosbie, Jeff (Associate)	\$605.00	\$600.00	0.4	\$242.00	\$240.00
Gibbs Law Group, LLP	Lopez, Steve (Partner)	\$670.00	\$670.00	9.4	\$6,298.00	\$6,298.00
Gibbs Law Group, LLP	Mah, Rosanne (Of Counsel)	\$740.00	\$740.00	7.7	\$5,698.00	\$5,698.00
Gibbs Law Group, LLP	Rivas, Rosemary (Partner)	\$905.00	\$895.00	3.6	\$3,258.00	\$3,222.00
Gibbs Law Group, LLP	Sominski, Dasha (Associate)	\$365.00	\$365.00	0.2	\$73.00	\$73.00
Gibbs Law Group, LLP	Stein, Dave (Partner)	\$815.00	\$815.00	0.2	\$163.00	\$163.00
Hellmuth & Johnson PLLC	Borle, Cortland (Associate)	\$450.00	\$450.00	1.6	\$720.00	\$720.00
Hellmuth & Johnson PLLC	Capra, Rebecca (Paralegal)	\$165.00	\$165.00	0.4	\$66.00	\$66.00
Hellmuth & Johnson PLLC	Cashman, Michael (Partner)	\$895.00	\$895.00	21.2	\$18,974.00	\$18,974.00
Hellmuth & Johnson PLLC	Hagstrom, Richard (Partner)	\$895.00	\$895.00	37.4	\$33,473.00	\$33,473.00
Hellmuth & Johnson PLLC	Kuhlmann, Nicholas (Associate)	\$600.00	\$600.00	53.5	\$32,100.00	\$32,100.00
Hellmuth & Johnson PLLC	Otsuka, Gregory (Partner)	\$760.00	\$760.00	31.3	\$23,788.00	\$23,788.00
Hellmuth & Johnson PLLC	Zerbe, Rodney (Partner)	\$610.00	\$610.00	0.3	\$183.00	\$183.00
Keller Rohrback L.L.P.	Cappio, Gretchen (Partner)	\$1,095.00	\$895.00	4.5	\$4,927.50	\$4,027.50
Keller Rohrback L.L.P.	Gardner, Kathryn (Paralegal)	\$315.00	\$275.00	2.8	\$882.00	\$770.00
Keller Rohrback L.L.P.	McDevitt, Ryan (Partner)	\$830.00	\$830.00	12	\$9,960.00	\$9,960.00
Keller Rohrback L.L.P.	Mersing, Jacob (Paralegal)	\$420.00	\$275.00	20	\$8,400.00	\$5,500.00
Keller Rohrback L.L.P.	Morowitz, Rachel (Associate)	\$525.00	\$525.00	119.2	\$62,580.00	\$62,580.00
Keller Rohrback L.L.P.	Sarko, Lynn (Partner)	\$1,320.00	\$895.00	0.5	\$660.00	\$447.50
Keller Rohrback L.L.P.	Wilkinson, Carrie (Paralegal)	\$395.00	\$275.00	0.5	\$197.50	\$137.50
Kessler Topaz Meltzer & Check, LLP	Jeffrey, Carolyn (Staff Attorney/Contract)	\$300.00	\$300.00	21	\$6,300.00	\$6,300.00
Kessler Topaz Meltzer & Check, LLP	Meltzer, Joseph (Partner)	\$1,000.00	\$895.00	2.5	\$2,500.00	\$2,237.50
Kessler Topaz Meltzer & Check, LLP	Monks, William (Staff Attorney/Contract)	\$575.00	\$415.00	1.1	\$632.50	\$456.50
Kessler Topaz Meltzer & Check, LLP	Righter, Caitlin (Staff Attorney/Contract)	\$260.00	\$260.00	11.4	\$2,964.00	\$2,964.00
Kessler Topaz Meltzer & Check, LLP	Troutner, Melissa (Partner)	\$950.00	\$895.00	4.2	\$3,990.00	\$3,759.00
Levi & Korsinksy, LLP	Korsinsky, Eduard (Partner)	\$1,050.00	\$895.00	0.2	\$210.00	\$179.00
Levi & Korsinksy, LLP	Levi, Joseph (Partner)	\$1,050.00	\$895.00	4.2	\$4,410.00	\$3,759.00
Levi & Korsinksy, LLP	Maccarone, Courtney (Associate)	\$675.00	\$600.00	4.5	\$3,037.50	\$2,700.00
Levi & Korsinksy, LLP	Mah, Rosanne (Partner)	\$700.00	\$700.00	0.8	\$560.00	\$560.00
Levi & Korsinksy, LLP	Rivas, Rosemary (Partner)	\$975.00	\$895.00	18.5	\$18,037.50	\$16,557.50
Lieff Cabraser Heimann & Bernstein, LLP	BALKOSKI, JANE (Paralegal)	\$360.00	\$275.00	3.6	\$1,296.00	\$990.00
Lieff Cabraser Heimann & Bernstein, LLP	BELUSHKO BARROWS, NIKKI (Paralegal)	\$535.00	\$275.00	11	\$5,885.00	\$3,025.00
Lieff Cabraser Heimann & Bernstein, LLP	BERTRAM, ANNE (Paralegal)	\$360.00	\$275.00	5.3	\$1,908.00	\$1,457.50
Lieff Cabraser Heimann & Bernstein, LLP	BROWN, AIDAN (Paralegal)	\$500.00	\$275.00	53.1	\$26,550.00	\$14,602.50
Lieff Cabraser Heimann & Bernstein, LLP	CABRASER, ELIZABETH (Partner)	\$1,460.00	\$895.00	3.3	\$4,818.00	\$2,953.50
Lieff Cabraser Heimann & Bernstein, LLP	CALANGIAN, MARGIE (Paralegal)	\$535.00	\$275.00	0.5	\$267.50	\$137.50
Lieff Cabraser Heimann & Bernstein, LLP	DESAI, NIMISH (Partner)	\$1,010.00	\$895.00	1.6	\$1,616.00	\$1,432.00
Lieff Cabraser Heimann & Bernstein, LLP	KENFIELD-KELLEHER, MURIEL (Associate)	\$500.00	\$500.00	5.2	\$2,600.00	\$2,600.00
Lieff Cabraser Heimann & Bernstein, LLP	LICHTMAN, JASON (Partner)	\$875.00	\$875.00	1.4	\$2,800.00	\$2,800.00
Lieff Cabraser Heimann & Bernstein, LLP	LIM, TRACY (Paralegal)	\$465.00	\$275.00	0.8	\$1,225.00	\$1,225.00
Lieff Cabraser Heimann & Bernstein, LLP Lieff Cabraser Heimann & Bernstein, LLP	MCBRIDE, KATHERINE (Associate)	\$465.00	\$275.00	22	\$372.00 \$14,850.00	\$220.00
Lieff Cabraser Heimann & Bernstein, LLP	MCBRIDE, KATHERINE (Associate) MCBRIDE, KATHERINE (Partner)	\$675.00	\$675.00	7.3	\$14,850.00	\$13,200.00

Case 2:19-mI-02905-JAK-MRW Document 815-1 Filed 09/22/23 Exhibit A - Summary of Hours and Ledestar Organized by Task Codes #.25512 Page 17 of 302 Page ID

Lieff Cohrong Llaimong & Demotrie LLD		\$505 00	¢445.00	204.0	¢1 10 500 00	¢440,400,00
Lieff Cabraser Heimann & Bernstein, LLP	MICLUT, ANDREEA (Staff Attorney/Contract)	\$525.00 \$525.00	\$415.00	284.8	\$149,520.00 \$39,270.00	\$118,192.00
Lieff Cabraser Heimann & Bernstein, LLP	MILORO, SCOTT (Staff Attorney/Contract)		\$415.00		+ · · · / · · · ·	\$31,042.00
Lieff Cabraser Heimann & Bernstein, LLP	MUKHERJI, RENEE (Paralegal)	\$535.00	\$275.00	1.4 5.3	\$749.00	\$385.00
Lieff Cabraser Heimann & Bernstein, LLP	NGUYEN, PHONG-CHAU (Partner)	\$790.00	\$790.00		\$4,187.00	\$4,187.00
Lieff Cabraser Heimann & Bernstein, LLP	NICOLAOU, JOHN (Partner)	\$745.00	\$745.00	25.4 2.3	\$18,923.00	\$18,923.00
Lieff Cabraser Heimann & Bernstein, LLP	SELHORST, HANNAH (Paralegal)	\$395.00	\$275.00		\$908.50	\$632.50
Lieff Cabraser Heimann & Bernstein, LLP	SIDDIQI, NABILA (Paralegal)	\$470.00	\$275.00	2.3	\$1,081.00	\$632.50
Lieff Cabraser Heimann & Bernstein, LLP	STELLINGS, DAVID (Partner)	\$1,230.00	\$895.00	9.4	\$11,562.00	\$8,413.00
Lieff Cabraser Heimann & Bernstein, LLP	TARPEH, JLE (Paralegal)	\$510.00	\$275.00	204.9	\$104,499.00	\$56,347.50
Lieff Cabraser Heimann & Bernstein, LLP	TROUVAIS, BENJAMIN (Paralegal)	\$425.00	\$275.00	10	\$4,250.00	\$2,750.00
Lieff Cabraser Heimann & Bernstein, LLP	UY, KATRINA (Paralegal)	\$535.00	\$275.00	1.8	\$963.00	\$495.00
Lieff Cabraser Heimann & Bernstein, LLP	WILLIN, MITCHELL (Paralegal)	\$510.00	\$275.00	146.3	\$74,613.00	\$40,232.50
Podhurst Orseck, P.A.	Fernandez Andes, Chris (Paralegal)	\$345.00	\$275.00	4.2	\$1,449.00	\$1,155.00
Podhurst Orseck, P.A.	Gravante, John (Partner)	\$755.00	\$755.00	4.5	\$3,397.50	\$3,397.50
Podhurst Orseck, P.A.	Pell, Stephanie (Staff Attorney/Contract)	\$445.00	\$415.00	0.5	\$222.50	\$207.50
Podhurst Orseck, P.A.	Penelas, Christopher (Paralegal)	\$345.00	\$275.00	4.4	\$1,518.00	\$1,210.00
Podhurst Orseck, P.A.	Yarzabal, Iliana (Paralegal)	\$345.00	\$275.00	5.8	\$2,001.00	\$1,595.00
Pritzker Levine LLP	Corbitt, Caroline (Associate)	\$725.00	\$600.00	0.7	\$507.50	\$420.00
Pritzker Levine LLP	Haggarty, Heather (Associate)	\$850.00	\$600.00	3	\$2,550.00	\$1,800.00
Pritzker Levine LLP	Levine, Jonathan (Partner)	\$1,100.00	\$895.00	0.3	\$330.00	\$268.50
Pritzker Levine LLP	Pritzker, Elizabeth (Partner)	\$1,100.00	\$895.00	1	\$1,100.00	\$895.00
Robbins Geller Rudman and Dowd LLP	Brandon, Kelley (Paralegal)	\$325.00	\$275.00	11.5	\$3,737.50	\$3,162.50
Robbins Geller Rudman and Dowd LLP	Dearman, Mark (Partner)	\$1,070.00	\$895.00	3.8	\$4,066.00	\$3,401.00
Robbins Geller Rudman and Dowd LLP	Marenco, Ricardo (Associate)	\$540.00	\$540.00	5.3	\$2,862.00	\$2,862.00
Robbins Geller Rudman and Dowd LLP	Puerto, Patricia (Paralegal)	\$395.00	\$275.00	1.5	\$592.50	\$412.50
Robins Kaplan, LLP	Adler, Nicholas J. (Paralegal)	\$435.00	\$275.00	1.5	\$652.50	\$412.50
Robins Kaplan, LLP	Hurt, J. Austin (Of Counsel)	\$745.00	\$745.00	48.4	\$36,058.00	\$36,058.00
Robins Kaplan, LLP	Nadem, Kathleen M. (Staff Attorney/Contract)	\$255.00	\$255.00	3.6	\$918.00	\$918.00
Robins Kaplan, LLP	Pacelli, Michael J. (Associate)	\$795.00	\$600.00	0.7	\$556.50	\$420.00
Robins Kaplan, LLP	Potter, Ann M. (Paralegal)	\$410.00	\$275.00	30.5	\$12,505.00	\$8,387.50
Robins Kaplan, LLP	Slaughter, Stacey P. (Partner)	\$1,095.00	\$895.00	5.6	\$6,132.00	\$5,012.00
Robins Kaplan, LLP	Sottorff, Felipe (Staff Attorney/Contract)	\$255.00	\$255.00	3	\$765.00	\$765.00
Seeger Weiss LLP	Christopher Ayers (Partner)	\$1,075.00	\$895.00	3.8	\$4,085.00	\$3,401.00
Seeger Weiss LLP	Leslie Kramer (Paralegal)	\$295.00	\$275.00	15.1	\$4,454.50	\$4,152.50
	Total Task Category 2			1947.2	\$1,135,710.00	\$956,873.00
	Task Category	gory 3: Case Management a	nd Litigation Strategy			
Firm	Timekeeper	Standard Hourly Rate	Reduced Hourly Rate	Hours	Standard Hourly Lodestar	Reduced Hourly Lodesta
Ahdoot & Wolfson	Ahdoot, Robert (Partner)	\$895.00	\$895.00	3.6	\$3,222.00	\$3,222.00
Ahdoot & Wolfson	Benson, Samantha (Paralegal)	\$250.00	\$250.00	8.3	\$2,075.00	\$2,075.00
Ahdoot & Wolfson	Brashear, Amber (Paralegal)	\$250.00	\$250.00	0.3	\$75.00	\$75.00
Ahdoot & Wolfson	Bui, Michelle (Paralegal)	\$250.00	\$250.00	0.3	\$75.00	\$75.00
Ahdoot & Wolfson	Cabrera, Kathryn (Paralegal)	\$250.00	\$250.00	0.5	\$125.00	\$125.00
Ahdoot & Wolfson	DiLeggi, Dawn (Paralegal)	\$250.00	\$250.00	4.7	\$1,175.00	\$1,175.00
Ahdoot & Wolfson	Fabian, Jessielle (Paralegal)	\$250.00	\$250.00	3.9	\$975.00	\$975.00
Ahdoot & Wolfson	King, Bradley (Partner)	\$850.00	\$850.00	13.1	\$11,135.00	\$11,135.00
			\$250.00	24.3	\$6,075.00	\$6,075.00
Ahdoot & Wolfson	Loritsch, Windy (Paralegal)	\$250.00	φ200.00			
Ahdoot & Wolfson Ahdoot & Wolfson		\$250.00 \$250.00	\$250.00	5.2	\$1,300.00	\$1,300.00
	Loritsch, Windy (Paralegal)			5.2 1.1	\$1,300.00 \$984.50	\$1,300.00 \$984.50
Ahdoot & Wolfson	Loritsch, Windy (Paralegal) Lowe, Laura (Paralegal)	\$250.00	\$250.00			
Ahdoot & Wolfson Ahdoot & Wolfson	Loritsch, Windy (Paralegal) Lowe, Laura (Paralegal) Maya, Theodore (Partner)	\$250.00 \$895.00	\$250.00 \$895.00	1.1	\$984.50 \$13,855.00	\$984.50
Ahdoot & Wolfson Ahdoot & Wolfson Ahdoot & Wolfson	Loritsch, Windy (Paralegal) Lowe, Laura (Paralegal) Maya, Theodore (Partner) Stiner, Christopher (Partner)	\$250.00 \$895.00 \$850.00	\$250.00 \$895.00 \$850.00	1.1 16.3	\$984.50	\$984.50 \$13,855.00
Ahdoot & Wolfson Ahdoot & Wolfson Ahdoot & Wolfson Ahdoot & Wolfson	Loritsch, Windy (Paralegal) Lowe, Laura (Paralegal) Maya, Theodore (Partner) Stiner, Christopher (Partner) Wolfson, Tina (Partner)	\$250.00 \$895.00 \$850.00 \$895.00	\$250.00 \$895.00 \$850.00 \$895.00	1.1 16.3 19.5	\$984.50 \$13,855.00 \$17,452.50	\$984.50 \$13,855.00 \$17,452.50
Ahdoot & Wolfson Ahdoot & Wolfson Ahdoot & Wolfson Ahdoot & Wolfson Baron & Budd, P.C.	Loritsch, Windy (Paralegal) Lowe, Laura (Paralegal) Maya, Theodore (Partner) Stiner, Christopher (Partner) Wolfson, Tina (Partner) Allen, Molly Goza (Staff Attorney/Contract)	\$250.00 \$895.00 \$850.00 \$895.00 \$415.00	\$250.00 \$895.00 \$850.00 \$895.00 \$415.00	1.1 16.3 19.5 21.9	\$984.50 \$13,855.00 \$17,452.50 \$9,088.50	\$984.50 \$13,855.00 \$17,452.50 \$9,088.50

Case 2:19-mI-02905-JAK-MRW Document 815-1 Filed 09/22/23 Exhibit A - Summary of Hours and Ledestar Organized by Task Codes #.25513

Baron & Budd, P.C.	Fernandes, David B. (Associate)	\$675.00	\$600.00	944.7	\$637,672.50	\$566,820.00
Baron & Budd, P.C.	Franklin-Robinson, LaKenya (Staff Attorney/Contract)	\$415.00	\$415.00	7	\$2,905.00	\$2,905.00
Baron & Budd, P.C.	Heilman, Joe (Staff Attorney/Contract)	\$415.00	\$415.00	98.1	\$40.711.50	\$40,711,50
Baron & Budd, P.C.	Lichter, Jay Michael (Associate)	\$600.00	\$600.00	20.3	\$12,180.00	\$12,180.00
Baron & Budd, P.C.	Lipinski, Jeffrey (Staff Attorney/Contract)	\$415.00	\$415.00	3.8	\$1,577.00	\$1,577.00
Baron & Budd, P.C.	Mann, Jonas (Associate)	\$600.00	\$600.00	89.3	\$53,580.00	\$53,580.00
Baron & Budd, P.C.	Neal, Ravyn (Staff Attorney/Contract)	\$415.00	\$415.00	8	\$3,320.00	\$3,320.00
Baron & Budd, P.C.	Oeffner, Jessica (Staff Attorney/Contract)	\$415.00	\$415.00	49.8	\$20,667.00	\$20,667.00
Baron & Budd, P.C.	Royster, Shannon (Associate)	\$600.00	\$600.00	22.9	\$13,740.00	\$13,740.00
Baron & Budd, P.C.	Royster, Shannon (Associate)	\$625.00	\$600.00	63.5	\$39,687.50	\$38,100.00
Baron & Budd, P.C.	Shaffin, Ori (Staff Attorney/Contract)	\$415.00	\$415.00	5.6	\$2,324.00	\$2,324.00
Baron & Budd, P.C.	Smilley, Elizabeth (Associate)	\$575.00	\$575.00	2.6	\$1,495.00	\$1,495.00
Baron & Budd, P.C.	Tamburelli, Adam (Associate)	\$600.00	\$600.00	43.6	\$26.160.00	\$26,160.00
Baron & Budd, P.C.	Tamburelli, Adam (Associate)	\$675.00	\$600.00	858.2	\$579,285.00	\$514,920.00
Baron & Budd, P.C.	Tellis, Roland (Partner)	\$895.00	\$895.00	7.4	\$6,623.00	\$514,920.00
Baron & Budd, P.C. Baron & Budd, P.C.	Tellis, Roland (Partner)	\$895.00	\$895.00	102.2	\$112,420.00	\$91,469.00
Baron & Budd, P.C. Beasley Allen Crow Methvin Portis & Miles, PC	Baldwin, Chris (Staff Attorney/Contract)	\$1,100.00	\$895.00	0.7	\$112,420.00 \$245.00	\$91,469.00 \$245.00
Beasley Allen Crow Methvin Portis & Miles, PC	Barnett, Clay (Partner)	\$1,100.00	\$895.00	52.4	\$57,640.00	\$46,898.00
Beasley Allen Crow Methvin Portis & Miles, PC	Martin, Dylan (Associate)	\$550.00	\$550.00	0.4	\$220.00	\$220.00
Beasley Allen Crow Methvin Portis & Miles, PC	Miles, Dee (Partner)	\$895.00	\$895.00	1.5	\$1,342.50	\$1,342.50
Beasley Allen Crow Methvin Portis & Miles, PC	Miles, Dee (Partner)	\$1,100.00	\$895.00	47.1	\$51,810.00	\$42,154.50
Beasley Allen Crow Methvin Portis & Miles, PC	Russell, Brenda (Paralegal)	\$250.00	\$250.00	143.8	\$35,950.00	\$35,950.00
Beasley Allen Crow Methvin Portis & Miles, PC	Williams, Mitch (Associate)	\$650.00	\$600.00	13.5	\$8,775.00	\$8,100.00
Bleichmar Fonti & Auld LLP (PSC)	Bertero, Anthony (Staff Attorney/Contract)	\$450.00	\$415.00	8	\$3,600.00	\$3,320.00
Bleichmar Fonti & Auld LLP (PSC)	Davis, Anne (Partner)	\$895.00	\$895.00	10.6	\$9,487.00	\$9,487.00
Bleichmar Fonti & Auld LLP (PSC)	Koo, Jooyoung (Staff Attorney/Contract)	\$525.00	\$415.00	5.5	\$2,887.50	\$2,282.50
Bleichmar Fonti & Auld LLP (PSC)	Law, Julie (Paralegal)	\$385.00	\$275.00	0.4	\$154.00	\$110.00
Bleichmar Fonti & Auld LLP (PSC)	Ornelas, Angelica (Associate)	\$760.00	\$600.00	10.2	\$7,752.00	\$6,120.00
Bleichmar Fonti & Auld LLP (PSC)	Robertson, Kelsey (Staff Attorney/Contract)	\$350.00	\$350.00	3.5	\$1,225.00	\$1,225.00
Bleichmar Fonti & Auld LLP (PSC)	Samra, Joshua (Associate)	\$665.00	\$600.00	12	\$7,980.00	\$7,200.00
Bleichmar Fonti & Auld LLP (PSC)	Simnowitz, Sara (Associate)	\$860.00	\$600.00	2.6	\$2,236.00	\$1,560.00
Bleichmar Fonti & Auld LLP (PSC)	Sullivan, Kasey (Staff Attorney/Contract)	\$525.00	\$415.00	4.9	\$2,572.50	\$2,033.50
Bleichmar Fonti & Auld LLP (PSC)	Sum, Sylvia (Staff Attorney/Contract)	\$470.00	\$415.00	16.1	\$7,567.00	\$6,681.50
Bleichmar Fonti & Auld LLP (PSC)	Weaver, Lesley (Partner)	\$1,150.00	\$895.00	46.7	\$53,705.00	\$41,796.50
Boies, Schiller & Flexner LLP	Beaton, Marcos (Of Counsel)	\$790.00	\$790.00	92.7	\$73,233.00	\$73,233.00
Boies, Schiller & Flexner LLP	Butterworth, Brandon (Associate)	\$740.00	\$600.00	6.5	\$4,810.00	\$3,900.00
Boies, Schiller & Flexner LLP	Licata, Samantha (Associate)	\$670.00	\$600.00	4.4	\$2,948.00	\$2,640.00
Boies, Schiller & Flexner LLP	Mikulic, Michael (Associate)	\$740.00	\$600.00	6.8	\$5,032.00	\$4,080.00
Boies, Schiller & Flexner LLP	Ulrich, Tyler (Partner)	\$980.00	\$895.00	21.9	\$21,462.00	\$19,600.50
Boies, Schiller & Flexner LLP	Witte, Ryan (Partner)	\$970.00	\$895.00	74.3	\$72,071.00	\$66,498.50
Boies, Schiller & Flexner LLP	Zack, Stephen (Partner)	\$1,460.00	\$895.00	48.3	\$70,518.00	\$43,228.50
Carella Byrne Cecchi Olstein Brody & Agnello, P.C.	Bartlett, Caroline (Partner)	\$875.00	\$875.00	15.4	\$13,475.00	\$13,475.00
Carella Byrne Cecchi Olstein Brody & Agnello, P.C.	Bower, Zach (Partner)	\$875.00	\$875.00	0.5	\$437.50	\$437.50
Carella Byrne Cecchi Olstein Brody & Agnello, P.C.	Caraballo, Luis (Paralegal)	\$225.00	\$225.00	70	\$15,750.00	\$15,750.00
Carella Byrne Cecchi Olstein Brody & Agnello, P.C.	Cecchi, James (Partner)	\$1,000.00	\$895.00	2	\$2,000.00	\$1,790.00
Carella Byrne Cecchi Olstein Brody & Agnello, P.C.	Ecklund, Donald (Partner)	\$900.00	\$895.00	5.5	\$4,950.00	\$4,922.50
Carella Byrne Cecchi Olstein Brody & Agnello, P.C.	Innes, Michael (Partner)	\$750.00	\$750.00	0.6	\$450.00	\$450.00
Carella Byrne Cecchi Olstein Brody & Agnello, P.C.	Makhail, Mark (Associate)	\$600.00	\$600.00	5.6	\$3,360.00	\$3,360.00
Carella Byrne Cecchi Olstein Brody & Agnello, P.C.	Rago, Mary Ellen (Paralegal)	\$225.00	\$225.00	0.9	\$202.50	\$202.50
Carella Byrne Cecchi Olstein Brody & Agnello, P.C.	Steele, Jordan (Associate)	\$600.00	\$223.00	22.2	\$13,320.00	\$13,320.00
Carella Byrne Cecchi Olstein Brody & Agnello, P.C.	Temptesta, Laura (Paralegal)	\$225.00	\$225.00	37.7	\$8,482.50	\$13,320.00
asey Gerry Schenk Francavilla Blatt & Penfield LLP	Barron, Seth (Associate)	\$375.00	\$375.00	4.6	\$1,725.00	\$1,725.00
asey Gerry Schenk I landvilla Diall & Ferrifeld LLP						
asey Gerry Schenk Francavilla Blatt & Penfield LLP	Blatt, Gayle M. (Partner)	\$995.00	\$895.00	55.3	\$55,023.50	\$49,493.50

Case 2:19-ml-02905-JAK-MRW Document 815-1 Filed 09/22/23 Exhibit A - Summary of Hours and Ledestar Organized by Task Codes #.25514 Page 19 of 302 Page ID

Casey Gerry Schenk Francavilla Blatt & Penfield LLP	Casey, III, Dave (Associate)	\$395.00	\$395.00	3.3	\$1,303.50	\$1,303.50
Casey Gerry Schenk Francavilla Blatt & Penfield LLP	Davis, James (Associate)	\$475.00	\$475.00	53.3	\$25,317.50	\$25,317.50
Casey Gerry Schenk Francavilla Blatt & Penfield LLP	Guerra, P. Camille (Partner)	\$815.00	\$815.00	115.3	\$93,969.50	\$93,969.50
Casey Gerry Schenk Francavilla Blatt & Penfield LLP	McBain, Catherine (Associate)	\$505.00	\$505.00	0.3	\$151.50	\$151.50
Casey Gerry Schenk Francavilla Blatt & Penfield LLP	Narasimhan, Ajit (Paralegal)	\$215.00	\$215.00	2.5	\$537.50	\$537.50
Casey Gerry Schenk Francavilla Blatt & Penfield LLP	Ratajesak, Vicki (Paralegal)	\$235.00	\$235.00	0.2	\$47.00	\$47.00
casey Gerry Schenk Francavilla Blatt & Penfield LLP	Robinson, Jeremy (Partner)	\$950.00	\$895.00	19.8	\$47.00	\$17,721.00
Casey Gerry Schenk Francavilla Blatt & Penfield LLP Dicello Levitt & Casey LLC	Sinning, Nancy (Paralegal)	\$265.00	\$265.00	11.5 10.6	\$3,047.50	\$3,047.50
,	Banks, Sharon (Paralegal)	\$415.00	\$275.00		\$4,399.00	\$2,915.00
Dicello Levitt & Casey LLC	Ferri, Daniel (Partner)	\$1,110.00	\$895.00	12.4	\$13,764.00	\$11,098.00
Dicello Levitt & Casey LLC	Levitt, Adam (Partner)	\$1,430.00	\$895.00	82.3	\$117,689.00	\$73,658.50
Dicello Levitt & Casey LLC	Otto, Ashtin (Paralegal)	\$325.00	\$275.00	0.8	\$260.00	\$220.00
Dicello Levitt & Casey LLC	Prom, Adam (Associate)	\$760.00	\$600.00	0.7	\$532.00	\$420.00
Dicello Levitt & Casey LLC	Tangren, John (Partner)	\$1,210.00	\$895.00	25	\$30,250.00	\$22,375.00
Gibbs Law Group, LLP	Bloomfield, Joshua (Of Counsel)	\$775.00	\$775.00	25.4	\$19,685.00	\$19,685.00
Gibbs Law Group, LLP	Corbitt, Caroline (Associate)	\$430.00	\$430.00	1.2	\$516.00	\$516.00
Gibbs Law Group, LLP	Gibboney, Kyla (Associate)	\$605.00	\$600.00	0.1	\$60.50	\$60.00
Gibbs Law Group, LLP	Gibbs, Eric (Partner)	\$1,065.00	\$895.00	0.8	\$852.00	\$716.00
Gibbs Law Group, LLP	Hutchinson, Parker (Of Counsel)	\$660.00	\$660.00	1.4	\$924.00	\$924.00
Gibbs Law Group, LLP	Kosbie, Jeff (Associate)	\$605.00	\$600.00	7.9	\$4,779.50	\$4,740.00
Gibbs Law Group, LLP	Lopez, Steve (Partner)	\$670.00	\$670.00	3.2	\$2,144.00	\$2,144.00
Gibbs Law Group, LLP	Mah, Rosanne (Of Counsel)	\$740.00	\$740.00	0.9	\$666.00	\$666.00
Gibbs Law Group, LLP	Risoldi, Alyssa (Staff Attorney/Contract)	\$390.00	\$390.00	39	\$15,210.00	\$15,210.00
Gibbs Law Group, LLP	Rivas, Rosemary (Partner)	\$895.00	\$895.00	3.5	\$3,132.50	\$3,132.50
Gibbs Law Group, LLP	Rivas, Rosemary (Partner)	\$905.00	\$895.00	5	\$4,525.00	\$4,475.00
Gibbs Law Group, LLP	Stein, Dave (Partner)	\$815.00	\$815.00	1	\$815.00	\$815.00
Hellmuth & Johnson PLLC	Cashman, Michael (Partner)	\$895.00	\$895.00	5.5	\$4,922.50	\$4,922.50
Hellmuth & Johnson PLLC	Hagstrom, Richard (Partner)	\$895.00	\$895.00	41.3	\$36,963.50	\$36,963.50
Hellmuth & Johnson PLLC	Kuhlmann, Nicholas (Associate)	\$600.00	\$600.00	15.4	\$9,240.00	\$9,240.00
Hellmuth & Johnson PLLC	Otsuka, Gregory (Partner)	\$760.00	\$760.00	13.5	\$10,260.00	\$10,260.00
Keller Rohrback L.L.P.	Borseth, Xannie (Paralegal)	\$300.00	\$275.00	0.2	\$60.00	\$55.00
Keller Rohrback L.L.P.	Cappio, Gretchen (Partner)	\$1,095.00	\$895.00	75	\$82,125.00	\$67,125.00
Keller Rohrback L.L.P.	Chan, Alex (Paralegal)	\$365.00	\$275.00	36.2	\$13,213.00	\$9,955.00
Keller Rohrback L.L.P.	Daniel, Adele (Associate)	\$650.00	\$600.00	0.1	\$65.00	\$60.00
Keller Rohrback L.L.P.	Emerson, Erika (Associate)	\$605.00	\$600.00	5.8	\$3,509.00	\$3,480.00
Keller Rohrback L.L.P.	Gardner, Kathryn (Paralegal)	\$315.00	\$275.00	16.9	\$5,323.50	\$4,647.50
Keller Rohrback L.L.P.	Garrido, Joel (Paralegal)	\$365.00	\$275.00	17.6	\$6,424.00	\$4,840.00
Keller Rohrback L.L.P.	Gussin, Zachary (Associate)	\$625.00	\$600.00	1.4	\$875.00	\$840.00
Keller Rohrback L.L.P.	Guthrie, Heather R. (Paralegal)	\$330.00	\$275.00	0.8	\$264.00	\$220.00
Keller Rohrback L.L.P.	Harris, Ardua (Paralegal)	\$270.00	\$270.00	4	\$1,080.00	\$1,080.00
Keller Rohrback L.L.P.	Hill, Jennifer (Paralegal)	\$425.00	\$275.00	2	\$850.00	\$550.00
Keller Rohrback L.L.P.	LaPorte, Kait (Paralegal)	\$280.00	\$275.00	7.6	\$2,128.00	\$2,090.00
Keller Rohrback L.L.P.	Likit, Jan (Paralegal)	\$260.00	\$260.00	0.4	\$104.00	\$104.00
Keller Rohrback L.L.P.	McCeney, Abigail (Paralegal)	\$260.00	\$260.00	1	\$260.00	\$260.00
Keller Rohrback L.L.P.	McDevitt, Ryan (Partner)	\$830.00	\$830.00	287.4	\$238,542.00	\$238,542.00
Keller Rohrback L.L.P.	Mersing, Jacob (Paralegal)	\$420.00	\$275.00	198.2	\$83,244.00	\$54,505.00
Keller Rohrback L.L.P.	Meyer, Wyatt (Paralegal)	\$90.00	\$90.00	198.2	\$1,080.00	\$1,080.00
Keller Rohrback L.L.P.	Morowitz, Rachel (Associate)	\$525.00	\$525.00	59.9	\$1,080.00	\$1,080.00
Keller Rohrback L.L.P.	Nealious, Bianca (Paralegal)	\$335.00	\$275.00	41.2	\$31,447.50	\$11,330.00
Keller Rohrback L.L.P. Keller Rohrback L.L.P.		\$335.00	\$275.00	41.2 0.2	\$13,802.00	\$11,330.00 \$120.00
	Preusch, Matthew J. (Associate)					
Keller Rohrback L.L.P.	Pry, Jonathan (Paralegal)	\$260.00	\$260.00	1.7	\$442.00	\$442.00
Keller Rohrback L.L.P.	Read, Sydney (Associate)	\$495.00	\$495.00	48.3	\$23,908.50	\$23,908.50
Keller Rohrback L.L.P.	Rodgers, Aubrey (Paralegal)	\$385.00	\$275.00	15	\$5,775.00	\$4,125.00
Keller Rohrback L.L.P.	Sarko, Lynn (Partner)	\$1,320.00	\$895.00	7.3	\$9,636.00	\$6,533.50

Case 2:19-ml-02905-JAK-MRW Document 815-1 Filed 09/22/23 Exhibit A - Summary of Hours and Ledestar Organized by Task Codes #.25515 Page 20 of 302 Page ID

Keller Rohrback L.L.P.	Smith, Alex (Paralegal)	\$395.00	\$275.00	2.9	\$1.145.50	\$797.50
Keller Rohrback L.L.P.	Spangler, Brian E. (Paralegal)	\$335.00	\$275.00	24.6	\$8,241.00	\$6,765.00
Keller Rohrback L.L.P.	Tiezazu, Y. Tizzy (Paralegal)	\$305.00	\$275.00	24.0	\$335.50	\$302.50
Keller Rohrback L.L.P.	Tunkkari, Katja (Paralegal)	\$300.00	\$275.00	21.6	\$6,480.00	\$5,940.00
Keller Rohrback L.L.P.					\$8,253.00	
Keller Rohrback L.L.P. Keller Rohrback L.L.P.	Verdugo, Gabe E. (Associate)	\$630.00 \$365.00	\$600.00 \$275.00	13.1 7.3	\$8,253.00 \$2.664.50	\$7,860.00 \$2.007.50
	Wilson, Kiana (Paralegal)	¥		-	+ /	
Keller Rohrback L.L.P.	Wright, Emma (Paralegal)	\$595.00	\$275.00	11.5	\$6,842.50	\$3,162.50
Kessler Topaz Meltzer & Check, LLP	Amjed, Naumon (Partner)	\$970.00	\$895.00	2.1	\$2,037.00	\$1,879.50
Kessler Topaz Meltzer & Check, LLP	Bell, Adrienne (Associate)	\$575.00	\$575.00	189.9	\$109,192.50	\$109,192.50
Kessler Topaz Meltzer & Check, LLP	Graden, Tyler (Associate)	\$740.00	\$600.00	6	\$4,440.00	\$3,600.00
Kessler Topaz Meltzer & Check, LLP	Hemsley, Courtney (Paralegal)	\$320.00	\$275.00	32.8	\$10,496.00	\$9,020.00
Kessler Topaz Meltzer & Check, LLP	Juliano, Maggie (Staff Attorney/Contract)	\$385.00	\$385.00	0.2	\$77.00	\$77.00
Kessler Topaz Meltzer & Check, LLP	Lamb Port, Lisa (Associate)	\$740.00	\$600.00	2.1	\$1,554.00	\$1,260.00
Kessler Topaz Meltzer & Check, LLP	Lesser, Natalie (Associate)	\$535.00	\$535.00	13.8	\$7,383.00	\$7,383.00
Kessler Topaz Meltzer & Check, LLP	Maro, James (Partner)	\$950.00	\$895.00	2	\$1,900.00	\$1,790.00
Kessler Topaz Meltzer & Check, LLP	McGinley, Lauren (Associate)	\$480.00	\$480.00	4.8	\$2,304.00	\$2,304.00
Kessler Topaz Meltzer & Check, LLP	Meltzer, Joseph (Partner)	\$1,000.00	\$895.00	28.9	\$28,900.00	\$25,865.50
Kessler Topaz Meltzer & Check, LLP	Monks, William (Staff Attorney/Contract)	\$575.00	\$415.00	1.6	\$920.00	\$664.00
Kessler Topaz Meltzer & Check, LLP	Paffas, Holly (Paralegal)	\$275.00	\$275.00	0.4	\$110.00	\$110.00
Kessler Topaz Meltzer & Check, LLP	Peoples, Andrew (Staff Attorney/Contract)	\$410.00	\$410.00	0.1	\$41.00	\$41.00
Kessler Topaz Meltzer & Check, LLP	Sheronas, Kelsey (Associate)	\$440.00	\$440.00	1.1	\$484.00	\$484.00
Kessler Topaz Meltzer & Check, LLP	Swift, Mary (Paralegal)	\$320.00	\$275.00	4.3	\$1,376.00	\$1,182.50
Kessler Topaz Meltzer & Check, LLP	Tamerier, Julie (Paralegal)	\$85.00	\$85.00	0.5	\$42.50	\$42.50
Kessler Topaz Meltzer & Check, LLP	Topaz, Marc (Partner)	\$1,000.00	\$895.00	2.5	\$2,500.00	\$2,237.50
Kessler Topaz Meltzer & Check, LLP	Troutner, Melissa (Partner)	\$950.00	\$895.00	25.4	\$24,130.00	\$22,733.00
Kessler Topaz Meltzer & Check, LLP	Whitman, Johnston (Partner)	\$950.00	\$895.00	5.2	\$4,940.00	\$4,654.00
Kessler Topaz Meltzer & Check, LLP	Winchester, Robin (Partner)	\$950.00	\$895.00	5.1	\$4,845.00	\$4,564.50
Kessler Topaz Meltzer & Check, LLP	Yeates, Melissa (Partner)	\$950.00	\$895.00	1.5	\$1,425.00	\$1,342.50
Law Offices of Richard M. Hagstrom	Hagstrom, Richard (Partner)	\$980.00	\$895.00	2.3	\$2,254.00	\$2,058.50
Levi & Korsinksy, LLP	Korsinsky, Eduard (Partner)	\$1,050.00	\$895.00	0.4	\$420.00	\$358.00
Levi & Korsinksy, LLP	Levi, Joseph (Partner)	\$1,050.00	\$895.00	0.2	\$210.00	\$179.00
Levi & Korsinksy, LLP	Maccarone, Courtney (Associate)	\$675.00	\$600.00	85.6	\$57,780.00	\$51,360.00
Levi & Korsinksy, LLP	Mah, Rosanne (Partner)	\$700.00	\$700.00	42.2	\$29,540.00	\$29,540.00
Levi & Korsinksy, LLP	Rivas, Rosemary (Partner)	\$975.00	\$895.00	19.8	\$19,305.00	\$17,721.00
Levi & Korsinksy, LLP	Schmitt, Christopher (Staff Attorney/Contract)	\$475.00	\$415.00	23.7	\$11,257.50	\$9,835.50
Lieff Cabraser Heimann & Bernstein, LLP	ANTHONY, RICHARD (Paralegal)	\$535.00	\$275.00	0.5	\$267.50	\$137.50
Lieff Cabraser Heimann & Bernstein, LLP	BALKOSKI, JANE (Paralegal)	\$360.00	\$275.00	30.2	\$10,872.00	\$8,305.00
Lieff Cabraser Heimann & Bernstein, LLP	BAYRON, ERICA (Paralegal)	\$510.00	\$275.00	61	\$31,110.00	\$16,775.00
Lieff Cabraser Heimann & Bernstein, LLP	BEHRMANN, DAWN (Paralegal)	\$390.00	\$275.00	3.5	\$1,365.00	\$962.50
Lieff Cabraser Heimann & Bernstein, LLP	BELUSHKO BARROWS, NIKKI (Paralegal)	\$535.00	\$275.00	1.7	\$909.50	\$467.50
Lieff Cabraser Heimann & Bernstein, LLP	BERTRAM, ANNE (Paralegal)	\$360.00	\$275.00	40.8	\$14,688.00	\$11,220.00
Lieff Cabraser Heimann & Bernstein, LLP	BILKISS, ABBY (Staff Attorney/Contract)	\$415.00	\$415.00	11	\$4,565.00	\$4,565.00
Lieff Cabraser Heimann & Bernstein, LLP	BROWN, AIDAN (Paralegal)	\$500.00	\$275.00	334.7	\$167,350.00	\$92,042.50
Lieff Cabraser Heimann & Bernstein, LLP	BUDNER, KEVIN (Partner)	\$790.00	\$790.00	0.8	\$632.00	\$632.00
Lieff Cabraser Heimann & Bernstein, LLP	CABRASER, ELIZABETH (Partner)	\$1,460.00	\$895.00	0.9	\$1,314.00	\$805.50
Lieff Cabraser Heimann & Bernstein, LLP	CALANGIAN, MARGIE (Paralegal)	\$535.00	\$275.00	26.8	\$14,338.00	\$7,370.00
Lieff Cabraser Heimann & Bernstein, LLP	CHIPLOCK, DANIEL (Partner)	\$1,080.00	\$895.00	2.2	\$2,376.00	\$1,969.00
Lieff Cabraser Heimann & Bernstein, LLP	DESAI, NIMISH (Partner)	\$1,080.00	\$895.00	37.6	\$37,976.00	\$1,969.00
Lieff Cabraser Heimann & Bernstein, LLP		\$1,010.00	\$415.00	1	\$525.00	\$33,652.00
Lieff Cabraser Heimann & Bernstein, LLP Lieff Cabraser Heimann & Bernstein, LLP	GEISSLER, ROGER (Staff Attorney/Contract) GRANT, ANTHONY (Paralegal)	\$525.00	\$415.00	1.4	\$525.00	\$415.00
· · ·						
	GRIFFITH, SPENCER (Paralegal)	\$405.00	\$275.00	5.5	\$2,227.50	\$1,512.50
Lieff Cabraser Heimann & Bernstein, LLP		<i></i>	0445.00			
Lieff Cabraser Heimann & Bernstein, LLP Lieff Cabraser Heimann & Bernstein, LLP Lieff Cabraser Heimann & Bernstein, LLP	JONES, KAREN (Staff Attorney/Contract) KENFIELD-KELLEHER, MURIEL (Associate)	\$525.00 \$500.00	\$415.00 \$500.00	3 54.6	\$1,575.00 \$27,300.00	\$1,245.00 \$27,300.00

Case 2:19-mI-02905-JAK-MRW Document 815-1 Filed 09/22/23 Exhibit A - Summary of Hours and Ledestar Organized by Task Codes

Lieff Cabraser Heimann & Bernstein, LLP	KRUGER, ERIK (Paralegal)	\$510.00	\$275.00	26	\$13,260.00	\$7,150.00
Lieff Cabraser Heimann & Bernstein, LLP	LICHTMAN, JASON (Partner)	\$875.00	\$875.00	5.6	\$4,900.00	\$4,900.00
Lieff Cabraser Heimann & Bernstein, LLP	LIM, TRACY (Paralegal)	\$465.00	\$275.00	14.5	\$6,742.50	\$3,987.50
Lieff Cabraser Heimann & Bernstein, LLP	MCBRIDE, KATHERINE (Associate)	\$675.00	\$600.00	176.4	\$119,070.00	\$105,840.00
Lieff Cabraser Heimann & Bernstein, LLP	MCBRIDE, KATHERINE (Partner)	\$675.00	\$675.00	77.4	\$52,245.00	\$52,245.00
Lieff Cabraser Heimann & Bernstein, LLP	MICLUT, ANDREEA (Staff Attorney/Contract)	\$525.00	\$415.00	3.4	\$1,785.00	\$1,411.00
Lieff Cabraser Heimann & Bernstein, LLP	MILORO, SCOTT (Staff Attorney/Contract)	\$525.00	\$415.00	105.3	\$55,282.50	\$43,699.50
Lieff Cabraser Heimann & Bernstein, LLP	NEE, MAYA (Paralegal)	\$455.00	\$275.00	48.9	\$22,249.50	\$13,447.50
Lieff Cabraser Heimann & Bernstein, LLP	NGUYEN, PHONG-CHAU (Partner)	\$790.00	\$790.00	190.6	\$150,574.00	\$150,574.00
Lieff Cabraser Heimann & Bernstein, LLP	NICOLAOU, JOHN (Partner)	\$745.00	\$745.00	372.3	\$277,363.50	\$277,363.50
Lieff Cabraser Heimann & Bernstein, LLP	PUSTILNIK, ALIX (Staff Attorney/Contract)	\$415.00	\$415.00	8.9	\$3,693.50	\$3,693.50
Lieff Cabraser Heimann & Bernstein, LLP	RAHIMI, FAWAD (Paralegal)	\$535.00	\$275.00	36.9	\$19,741.50	\$10,147.50
Lieff Cabraser Heimann & Bernstein, LLP	RUDNICK, JENNIFER (Paralegal)	\$510.00	\$275.00	2.5	\$1,275.00	\$687.50
Lieff Cabraser Heimann & Bernstein, LLP	SELHORST, HANNAH (Paralegal)	\$395.00	\$275.00	19	\$7,505.00	\$5,225.00
Lieff Cabraser Heimann & Bernstein, LLP	STELLINGS, DAVID (Partner)	\$1,230.00	\$895.00	1054.9	\$1,297,527.00	\$944,135.50
Lieff Cabraser Heimann & Bernstein, LLP	TARPEH, JLE (Paralegal)	\$510.00	\$275.00	271.7	\$138,567.00	\$74,717.50
Lieff Cabraser Heimann & Bernstein, LLP	TEXIER, MUNA (Paralegal)	\$535.00	\$275.00	7.3	\$3,905.50	\$2,007.50
Podhurst Orseck, P.A.	Del Riego, Alissa (Associate)	\$655.00	\$600.00	82.2	\$53,841.00	\$49,320.00
Podhurst Orseck, P.A.	Gravante, John (Partner)	\$755.00	\$755.00	44.2	\$33,371.00	\$33,371.00
Podhurst Orseck, P.A.	Levy, Nathalie (Staff Attorney/Contract)	\$590.00	\$415.00	20.1	\$11,859.00	\$8,341.50
Podhurst Orseck, P.A.	Lopez, Alejandro (Staff Attorney/Contract)	\$590.00	\$415.00	0.5	\$295.00	\$207.50
Podhurst Orseck, P.A.	Pell, Stephanie (Staff Attorney/Contract)	\$415.00	\$415.00	2	\$830.00	\$830.00
Podhurst Orseck, P.A.	Pell, Stephanie (Staff Attorney/Contract)	\$445.00	\$415.00	10	\$4,450.00	\$4,150.00
Podhurst Orseck, P.A.	Prieto, Peter (Partner)	\$1,050.00	\$895.00	16.3	\$17,115.00	\$14,588.50
Podhurst Orseck, P.A.	Weinshall, Matt (Partner)	\$755.00	\$755.00	8.2	\$6.191.00	\$6,191.00
Podhurst Orseck, P.A.	Yarzabal, Iliana (Paralegal)	\$345.00	\$275.00	131.9	\$45,505.50	\$36,272.50
Pritzker Levine LLP	Caracuzzo, Bethany (Partner)	\$950.00	\$895.00	8.6	\$8,170.00	\$7,697.00
Pritzker Levine LLP	Corbitt, Caroline (Associate)	\$725.00	\$600.00	12.7	\$9,207.50	\$7,620.00
Pritzker Levine LLP	Dowaliby, Joanna (Paralegal)	\$295.00	\$275.00	0.8	\$236.00	\$220.00
Pritzker Levine LLP	Haggarty, Heather (Associate)	\$850.00	\$600.00	38.9	\$33,065.00	\$23,340.00
Pritzker Levine LLP	Levine, Jonathan (Partner)	\$1,100.00	\$895.00	129.3	\$142,230.00	\$115,723.50
Pritzker Levine LLP	Pritzker, Elizabeth (Partner)	\$1,100.00	\$895.00	9.1	\$10,010.00	\$8,144.50
Pritzker Levine LLP	Whitney, Anne (Associate)	\$415.00	\$415.00	9.4	\$3,901.00	\$3,901.00
Robbins Geller Rudman and Dowd LLP	Alperstein, Jason (Partner)	\$840.00	\$840.00	0.3	\$252.00	\$252.00
Robbins Geller Rudman and Dowd LLP	Curtiss, Brooke (Staff Attorney/Contract)	\$440.00	\$415.00	6.1	\$2,684.00	\$2,531.50
Robbins Geller Rudman and Dowd LLP	Davis, Alina (Associate)	\$675.00	\$600.00	0.6	\$405.00	\$360.00
Robbins Geller Rudman and Dowd LLP	Dearman, Mark (Partner)	\$1,070.00	\$895.00	26.7	\$28,569.00	\$23,896.50
Robbins Geller Rudman and Dowd LLP	Geller, Paul (Partner)	\$1,375.00	\$895.00	3.5	\$4,812.50	\$3,132.50
Robbins Geller Rudman and Dowd LLP	Hanson, Katina (Paralegal)	\$395.00	\$275.00	61.8	\$24,411.00	\$16,995.00
Robbins Geller Rudman and Dowd LLP	Jensen, Rachel (Partner)	\$960.00	\$895.00	2	\$1,920.00	\$1,790.00
Robbins Geller Rudman and Dowd LLP	Marenco, Ricardo (Associate)	\$540.00	\$540.00	27.9	\$15,066.00	\$15,066.00
Robbins Geller Rudman and Dowd LLP	Puerto, Patricia (Paralegal)	\$395.00	\$275.00	9.1	\$3,594.50	\$2,502.50
Robbins Geller Rudman and Dowd LLP	Sawyer, Maxwell (Associate)	\$475.00	\$475.00	0.2	\$95.00	\$95.00
Robbins Geller Rudman and Dowd LLP	Tack, Deborah (Paralegal)	\$395.00	\$275.00	9.4	\$3,713.00	\$2,585.00
Robins Kaplan, LLP	Hurt, J. Austin (Of Counsel)	\$745.00	\$745.00	223.5	\$166,507.50	\$166,507.50
Robins Kaplan, LLP	Pacelli, Michael J. (Associate)	\$795.00	\$600.00	73.1	\$58,114.50	\$43,860.00
Robins Kaplan, LLP	Potter, Ann M. (Paralegal)	\$410.00	\$275.00	13.4	\$5,494.00	\$3,685.00
Robins Kaplan, LLP	Slaughter, Stacey P. (Partner)	\$895.00	\$895.00	2.6	\$2,327.00	\$2,327.00
Robins Kaplan, LLP	Slaughter, Stacey P. (Partner)	\$1,095.00	\$895.00	97.9	\$107,200.50	\$87,620.50
Seeger Weiss LLP	Arteaga, Alexandra (Paralegal)	\$395.00	\$275.00	3.6	\$1,422.00	\$990.00
Seeger Weiss LLP	Ayers, Christopher (Partner)	\$1,075.00	\$895.00	5.4	\$5,805.00	\$4,833.00
Seeger Weiss LLP	Christopher A. Seeger (Partner)	\$985.00	\$895.00	1.5	\$1,477.50	\$1,342.50
Seeger Weiss LLP	Christopher Ayers (Partner)	\$1,075.00	\$895.00	24.1	\$25,907.50	\$21,569.50
Seeger Weiss LLP	Jennifer Scullion (Partner)	\$850.00	\$850.00	0.5	\$425.00	\$425.00

Case 2:19-mI-02905-JAK-MRW Document 815-1 Filed 09/22/23 Exhibit A - Summary of Hours and Ledestar Organized by Task Codes #.25517

Seeger Weiss LLP	Leslie Kramer (Paralegal)	\$295.00	\$275.00	19.5	\$5,752.50	\$5,362.50
Seeger Weiss LLP	Scullion, Jennifer (Partner)	\$850.00	\$850.00	3.3	\$2,805.00	\$2,805.00
	Total Task Category 3			9699.4	\$7,001,477.00	\$5,916,339.00
		Task Category 4: Disc	overy			
Firm	Timekeeper	Standard Hourly Rate	Reduced Hourly Rate	Hours	Standard Hourly Lodestar	Reduced Hourly Lodestar
Ahdoot & Wolfson	Benson, Samantha (Paralegal)	\$250.00	\$250.00	0.4	\$100.00	\$100.00
Ahdoot & Wolfson	Bui, Michelle (Paralegal)	\$250.00	\$250.00	0.7	\$175.00	\$175.00
Ahdoot & Wolfson	King, Bradley (Partner)	\$850.00	\$850.00	0.4	\$340.00	\$340.00
Ahdoot & Wolfson	Loritsch, Windy (Paralegal)	\$250.00	\$250.00	0.6	\$150.00	\$150.00
Ahdoot & Wolfson	Lowe, Laura (Paralegal)	\$250.00	\$250.00	0.9	\$225.00	\$225.00
Ahdoot & Wolfson	Maya, Theodore (Partner)	\$895.00	\$895.00	0.9	\$805.50	\$805.50
Ahdoot & Wolfson	Stiner, Christopher (Partner)	\$850.00	\$850.00	39.9	\$33,915.00	\$33,915.00
Ahdoot & Wolfson	Wolfson, Tina (Partner)	\$895.00	\$895.00	10.9	\$9,755.50	\$9,755.50
Baron & Budd, P.C.	Allen, Molly Goza (Staff Attorney/Contract)	\$415.00	\$415.00	0.8	\$332.00	\$332.00
Baron & Budd, P.C.	Fernandes, David B. (Associate)	\$600.00	\$600.00	74.1	\$44,460.00	\$44,460.00
Baron & Budd, P.C.	Fernandes, David B. (Associate)	\$675.00	\$600.00	692	\$467,100.00	\$415,200.00
Baron & Budd, P.C.	Kent, Joseph (Staff Attorney/Contract)	\$415.00	\$415.00	16	\$6,640.00	\$6,640.00
Baron & Budd, P.C.	Mann, Jonas (Associate)	\$600.00	\$600.00	88.4	\$53,040.00	\$53,040.00
Baron & Budd, P.C.	Oeffner, Jessica (Staff Attorney/Contract)	\$415.00	\$415.00	2.8	\$1,162.00	\$1,162.00
Baron & Budd, P.C.	Royster, Shannon (Associate)	\$600.00	\$600.00	142.5	\$85,500.00	\$85,500.00
Baron & Budd, P.C.	Royster, Shannon (Associate)	\$625.00	\$600.00	88.2	\$55,125.00	\$52,920.00
Baron & Budd, P.C.	Smiley, Elizabeth (Associate)	\$575.00	\$575.00	15	\$8,625.00	\$8,625.00
Baron & Budd, P.C.	Tamburelli, Adam (Associate)	\$600.00	\$600.00	21.1	\$12,660.00	\$12,660.00
Baron & Budd, P.C.	Tamburelli, Adam (Associate)	\$675.00	\$600.00	996.8	\$672,840.00	\$598,080.00
Baron & Budd, P.C.	Tellis, Roland (Partner)	\$1,100.00	\$895.00	161.5	\$177,650.00	\$144,542.50
Beasley Allen Crow Methvin Portis & Miles, PC	Barnett, Clay (Partner)	\$800.00	\$800.00	1.2	\$960.00	\$960.00
Beasley Allen Crow Methvin Portis & Miles, PC	Barnett, Clay (Partner)	\$1,100.00	\$895.00	17.1	\$18,810.00	\$15,304.50
Beasley Allen Crow Methvin Portis & Miles, PC	Mann, Trent (Paralegal)	\$350.00	\$275.00	2.4	\$840.00	\$660.00
Beasley Allen Crow Methvin Portis & Miles, PC	Martin, Dylan (Associate)	\$550.00	\$550.00	22.8	\$12,540.00	\$12,540.00
Beasley Allen Crow Methvin Portis & Miles, PC	Miles, Dee (Partner)	\$1,100.00	\$895.00	5.8	\$6,380.00	\$5,191.00
Beasley Allen Crow Methvin Portis & Miles, PC	Russell, Brenda (Paralegal)	\$250.00	\$250.00	13.9	\$3,475.00	\$3,475.00
Beasley Allen Crow Methvin Portis & Miles, PC	Williams, Mitch (Associate)	\$600.00	\$600.00	2.5	\$1,500.00	\$1,500.00
Beasley Allen Crow Methvin Portis & Miles, PC	Williams, Mitch (Associate)	\$650.00	\$600.00	16.3	\$10,595.00	\$9,780.00
Bleichmar Fonti & Auld LLP (PSC)	Davis, Anne (Partner)	\$895.00	\$895.00	1.3	\$1,163.50	\$1,163.50
Bleichmar Fonti & Auld LLP (PSC)	Koo, Jooyoung (Staff Attorney/Contract)	\$525.00	\$415.00	4	\$2,100.00	\$1,660.00
Bleichmar Fonti & Auld LLP (PSC)	Ornelas, Angelica (Associate)	\$760.00	\$600.00	10.5	\$7,980.00	\$6,300.00
Bleichmar Fonti & Auld LLP (PSC)	Sullivan, Kasey (Staff Attorney/Contract)	\$525.00	\$415.00	1.3	\$682.50	\$539.50
Bleichmar Fonti & Auld LLP (PSC)	Weaver, Lesley (Partner)	\$1,150.00	\$895.00	6.2	\$7,130.00	\$5,549.00
Boies, Schiller & Flexner LLP	Butterworth, Brandon (Associate)	\$740.00	\$600.00	7	\$5,180.00	\$4,200.00
Boies, Schiller & Flexner LLP	Ulrich, Tyler (Partner)	\$980.00	\$895.00	9	\$8,820.00	\$8,055.00
Boies, Schiller & Flexner LLP	Witte, Ryan (Partner)	\$970.00	\$895.00	17.1	\$16,587.00	\$15,304.50
Boies, Schiller & Flexner LLP	Zack, Stephen (Partner)	\$1,460.00	\$895.00	12.9	\$18,834.00	\$11,545.50
Carella Byrne Cecchi Olstein Brody & Agnello, P.C.	Bartlett, Caroline (Partner)	\$875.00	\$875.00	10.7	\$9,362.50	\$9,362.50
Carella Byrne Cecchi Olstein Brody & Agnello, P.C.	Cecchi, James (Partner)	\$1,000.00	\$895.00	3.5	\$3,500.00	\$3,132.50
Carella Byrne Cecchi Olstein Brody & Agnello, P.C.	Falduto, Jeff (Paralegal)	\$225.00	\$225.00	1.7	\$382.50	\$382.50
Carella Byrne Cecchi Olstein Brody & Agnello, P.C.	Makhail, Mark (Associate)	\$600.00	\$600.00	32.1	\$19,260.00	\$19,260.00
Carella Byrne Cecchi Olstein Brody & Agnello, P.C.	McPherson, Ken (Paralegal)	\$225.00	\$225.00	8.2	\$1,845.00	\$1,845.00
Carella Byrne Cecchi Olstein Brody & Agnello, P.C.	Rago, Mary Ellen (Paralegal)	\$225.00	\$225.00	0.6	\$135.00	\$135.00
Carella Byrne Cecchi Olstein Brody & Agnello, P.C.	Steele, Jordan (Associate)	\$600.00	\$600.00	31.3	\$18,780.00	\$18,780.00
Carella Byrne Cecchi Olstein Brody & Agnello, P.C.	Taylor, Lindsey (Partner)	\$875.00	\$875.00	0.5	\$437.50	\$437.50
Casey Gerry Schenk Francavilla Blatt & Penfield LLP	Blatt, Gayle M. (Partner)	\$895.00	\$895.00	3.9	\$3,490.50	\$3,490.50
Casey Gerry Schenk Francavilla Blatt & Penfield LLP	Blatt, Gayle M. (Partner)	\$995.00	\$895.00	4.6	\$4,577.00	\$4,117.00
Casey Gerry Schenk Francavilla Blatt & Penfield LLP	Davis, James (Associate)	\$475.00	\$475.00	0.5	\$237.50	\$237.50
Casey Gerry Schenk Francavilla Blatt & Penfield LLP	Davis, Michelle (Paralegal)	\$275.00	\$275.00	5.5	\$1,512.50	\$1,512.50

Case 2:19-mI-02905-JAK-MRW Document 815-1 Filed 09/22/23 Exhibit A - Summary of Hours and Ledestar Organized by Task Codes #.25510 Page 10

Casey Gerry Schenk Francavilla Blatt & Penfield LLP	Guerra, P. Camille (Partner)	\$815.00	\$815.00	17.7	\$14,425.50	\$14,425.50
Dicello Levitt & Casey LLC	Levitt, Adam (Partner)	\$1,430.00	\$895.00	6.8	\$9,724.00	\$6,086.00
Dicello Levitt & Casey LLC	Tangren, John (Partner)	\$1,210.00	\$895.00	3.1	\$3,751.00	\$2,774.50
Gibbs Law Group, LLP	Bloomfield, Joshua (Of Counsel)	\$775.00	\$775.00	134.9	\$104,547.50	\$104,547.50
Gibbs Law Group, LLP	Gibbs, Eric (Partner)	\$1,065.00	\$895.00	0.4	\$426.00	\$358.00
Gibbs Law Group, LLP	Hutchinson, Parker (Of Counsel)	\$660.00	\$660.00	8	\$5,280.00	\$5,280.00
Gibbs Law Group, LLP	Kosbie, Jeff (Associate)	\$605.00	\$600.00	6	\$3,630.00	\$3,600.00
Gibbs Law Group, LLP	Lopez, Steve (Partner)	\$670.00	\$670.00	5.5	\$3,685.00	\$3,685.00
Gibbs Law Group, LLP	Mah, Rosanne (Of Counsel)	\$740.00	\$740.00	52	\$38,480.00	\$38,480.00
Gibbs Law Group, LLP	Risoldi, Alyssa (Staff Attorney/Contract)	\$390.00	\$390.00	33.3	\$12,987.00	\$12,987.00
Gibbs Law Group, LLP	Rivas, Rosemary (Partner)	\$905.00	\$895.00	10.5	\$9,502.50	\$9,397.50
Hellmuth & Johnson PLLC	Cashman, Michael (Partner)	\$895.00	\$895.00	5.7	\$5,101.50	\$5,101.50
Hellmuth & Johnson PLLC	Hagstrom, Richard (Partner)	\$895.00	\$895.00	0.4	\$358.00	\$358.00
Hellmuth & Johnson PLLC	Kuhlmann, Nicholas (Associate)	\$600.00	\$600.00	0.2	\$120.00	\$120.00
Hellmuth & Johnson PLLC	Otsuka, Gregory (Partner)	\$760.00	\$760.00	0.5	\$380.00	\$380.00
Keller Rohrback L.L.P.	Cappio, Gretchen (Partner)	\$1,095.00	\$895.00	42.9	\$46,975.50	\$38,395.50
Keller Rohrback L.L.P.	Fierro, Eric (Partner)	\$875.00	\$875.00	6.6	\$5,775.00	\$5,775.00
Keller Rohrback L.L.P.	Gussin, Zachary (Associate)	\$625.00	\$600.00	42.7	\$26,687.50	\$25,620.00
Keller Rohrback L.L.P.	McDevitt, Ryan (Partner)	\$830.00	\$830.00	112.8	\$93,624.00	\$93,624.00
Keller Rohrback L.L.P.	Mersing, Jacob (Paralegal)	\$420.00	\$275.00	98.2	\$41,244.00	\$27,005.00
Keller Rohrback L.L.P.	Morowitz, Rachel (Associate)	\$525.00	\$525.00	47	\$24,675.00	\$24,675.00
Keller Rohrback L.L.P.	Nealious, Bianca (Paralegal)	\$335.00	\$275.00	0.4	\$134.00	\$110.00
Keller Rohrback L.L.P.	Read, Sydney (Associate)	\$495.00	\$495.00	208.8	\$103,356.00	\$103,356.00
Keller Rohrback L.L.P.	Tiezazu, Y. Tizzy (Paralegal)	\$305.00	\$275.00	0.6	\$183.00	\$165.00
Keller Rohrback L.L.P.	Verdugo, Gabe E. (Associate)	\$630.00	\$600.00	18.8	\$11,844.00	\$11,280.00
Keller Rohrback L.L.P.	Wilson, Kiana (Paralegal)	\$365.00	\$275.00	2	\$730.00	\$550.00
Kessler Topaz Meltzer & Check, LLP	Block, Adam (Staff Attorney/Contract)	\$350.00	\$350.00	16.8	\$5,880.00	\$5,880.00
Kessler Topaz Meltzer & Check, LLP	Corson, Megan (Paralegal)	\$275.00	\$275.00	9.7	\$2,667.50	\$2,667.50
Kessler Topaz Meltzer & Check, LLP	Hemsley, Courtney (Paralegal)	\$320.00	\$275.00	10.6	\$3,392.00	\$2,915.00
Kessler Topaz Meltzer & Check, LLP	Howell, Matthew (Associate)	\$420.00	\$420.00	6.9	\$2,898.00	\$2,898.00
Kessler Topaz Meltzer & Check, LLP	Lamb Port, Lisa (Associate)	\$740.00	\$600.00	252.1	\$186,554.00	\$151,260.00
Kessler Topaz Meltzer & Check, LLP	Lesser, Natalie (Associate)	\$535.00	\$535.00	17.2	\$9,202.00	\$9,202.00
Kessler Topaz Meltzer & Check, LLP	Maro, James (Partner)	\$950.00	\$895.00	2.9	\$3,202.00	\$9,202.00
Kessler Topaz Meltzer & Check, LLP	McGinley, Lauren (Associate)	\$480.00	\$480.00	16.1	\$2,755.00	\$2,595.50
Kessler Topaz Meltzer & Check, LLP		\$480.00	\$895.00	4	\$4,000.00	\$3,580.00
	Meltzer, Joseph (Partner)			72.4		
Kessler Topaz Meltzer & Check, LLP Kessler Topaz Meltzer & Check, LLP	Peoples, Andrew (Staff Attorney/Contract) Port, Lisa Lamb (Associate)	\$410.00 \$740.00	\$410.00 \$600.00	140.4	\$29,684.00	\$29,684.00 \$84,240.00
					\$103,896.00	
Kessler Topaz Meltzer & Check, LLP Kessler Topaz Meltzer & Check, LLP	Sheronas, Kelsey (Associate) Troutner, Melissa (Partner)	\$440.00 \$950.00	\$440.00 \$895.00	69.5 26.3	\$30,580.00 \$24,985.00	\$30,580.00 \$23,538.50
Kessler Topaz Meltzer & Check, LLP	Yeates, Melissa (Partner)	\$950.00	\$895.00	10.6	\$10,070.00	\$9,487.00
Law Offices of Richard M. Hagstrom	Hagstrom, Richard (Partner)	\$980.00	\$895.00	4	\$3,920.00	\$3,580.00
Levi & Korsinksy, LLP	Rivas, Rosemary (Partner)	\$975.00	\$895.00	-	\$4,875.00	\$4,475.00
Lieff Cabraser Heimann & Bernstein, LLP	BALKOSKI, JANE (Paralegal)	\$360.00	\$275.00	0.5	\$180.00	\$137.50
Lieff Cabraser Heimann & Bernstein, LLP	BERTRAM, ANNE (Paralegal)	\$360.00	\$275.00	10.5	\$3,780.00	\$2,887.50
Lieff Cabraser Heimann & Bernstein, LLP	BILKISS, ABBY (Staff Attorney/Contract)	\$415.00	\$415.00	8.5	\$3,527.50	\$3,527.50
Lieff Cabraser Heimann & Bernstein, LLP	BROWN, AIDAN (Paralegal)	\$500.00	\$275.00	119.7	\$59,850.00	\$32,917.50
Lieff Cabraser Heimann & Bernstein, LLP	CALANGIAN, MARGIE (Paralegal)	\$535.00	\$275.00	13.6	\$7,276.00	\$3,740.00
Lieff Cabraser Heimann & Bernstein, LLP	CHINN, VICTORIA (Associate)	\$525.00	\$525.00	3.9	\$2,047.50	\$2,047.50
Lieff Cabraser Heimann & Bernstein, LLP	DESAI, NIMISH (Partner)	\$1,010.00	\$895.00	0.5	\$505.00	\$447.50
Lieff Cabraser Heimann & Bernstein, LLP	GEISSLER, ROGER (Staff Attorney/Contract)	\$525.00	\$415.00	7.5	\$3,937.50	\$3,112.50
Lieff Cabraser Heimann & Bernstein, LLP	GRANT, ANTHONY (Paralegal)	\$535.00	\$275.00	28	\$14,980.00	\$7,700.00
Lieff Cabraser Heimann & Bernstein, LLP	KENFIELD-KELLEHER, MURIEL (Associate)	\$500.00	\$500.00	187.6	\$93,800.00	\$93,800.00
Lieff Cabraser Heimann & Bernstein, LLP	KRAVATZ, JILLIAN (Paralegal)	\$360.00	\$275.00	11.2	\$4,032.00	\$3,080.00
Lieff Cabraser Heimann & Bernstein, LLP	KRUGER, ERIK (Paralegal)	\$510.00	\$275.00	1.3	\$663.00	\$357.50

Case 2:19-mI-02905-JAK-MRW Document 815-1 Filed 09/22/23 Exhibit A - Summary of Hours and Ledestar Organized by Task Codes

		\$075 00	\$075 00	4.4	\$0.507.50	\$0 F07 F0
Lieff Cabraser Heimann & Bernstein, LLP	LICHTMAN, JASON (Partner)	\$875.00	\$875.00	4.1	\$3,587.50	\$3,587.50
Lieff Cabraser Heimann & Bernstein, LLP	LIM, TRACY (Paralegal)	\$465.00	\$275.00	0.2	\$93.00	\$55.00
Lieff Cabraser Heimann & Bernstein, LLP	MCBRIDE, KATHERINE (Associate)	\$675.00	\$600.00	281.6	\$190,080.00	\$168,960.00
Lieff Cabraser Heimann & Bernstein, LLP	MCBRIDE, KATHERINE (Partner)	\$675.00	\$675.00	180.8	\$122,040.00	\$122,040.00
Lieff Cabraser Heimann & Bernstein, LLP	MILORO, SCOTT (Staff Attorney/Contract)	\$525.00	\$415.00	11.8	\$6,195.00	\$4,897.00
Lieff Cabraser Heimann & Bernstein, LLP	NGUYEN, PHONG-CHAU (Partner)	\$790.00	\$790.00	263.3	\$208,007.00	\$208,007.00
Lieff Cabraser Heimann & Bernstein, LLP	NICOLAOU, JOHN (Partner)	\$745.00	\$745.00	745.8	\$555,621.00	\$555,621.00
Lieff Cabraser Heimann & Bernstein, LLP	PUSTILNIK, ALIX (Staff Attorney/Contract)	\$415.00	\$415.00	396	\$164,340.00	\$164,340.00
Lieff Cabraser Heimann & Bernstein, LLP	RAHIMI, FAWAD (Paralegal)	\$535.00	\$275.00	5.5	\$2,942.50	\$1,512.50
Lieff Cabraser Heimann & Bernstein, LLP	STELLINGS, DAVID (Partner)	\$1,230.00	\$895.00	129.4	\$159,162.00	\$115,813.00
Lieff Cabraser Heimann & Bernstein, LLP	TARPEH, JLE (Paralegal)	\$510.00	\$275.00	26.3	\$13,413.00	\$7,232.50
Lieff Cabraser Heimann & Bernstein, LLP	TEXIER, MUNA (Paralegal)	\$535.00	\$275.00	1.9	\$1,016.50	\$522.50
Podhurst Orseck, P.A.	Del Riego, Alissa (Associate)	\$655.00	\$600.00	28.5	\$18,667.50	\$17,100.00
Podhurst Orseck, P.A.	Gravante, John (Partner)	\$755.00	\$755.00	30.9	\$23,329.50	\$23,329.50
Podhurst Orseck, P.A.	Iliana Yarzabal (Paralegal)	\$345.00	\$275.00	1.2	\$414.00	\$330.00
Podhurst Orseck, P.A.	Pell, Stephanie (Staff Attorney/Contract)	\$445.00	\$415.00	1	\$445.00	\$415.00
Podhurst Orseck, P.A.	Prieto, Peter (Partner)	\$1,050.00	\$895.00	1.5	\$1,575.00	\$1,342.50
Podhurst Orseck, P.A.	Weinshall, Matt (Partner)	\$755.00	\$755.00	0.5	\$377.50	\$377.50
Podhurst Orseck, P.A.	Yarzabal, Iliana (Paralegal)	\$345.00	\$275.00	66.3	\$22,873.50	\$18,232.50
Pritzker Levine LLP	Haggarty, Heather (Associate)	\$850.00	\$600.00	0.2	\$170.00	\$120.00
Pritzker Levine LLP	Levine, Jonathan (Partner)	\$1,100.00	\$895.00	15.3	\$16,830.00	\$13,693.50
Robbins Geller Rudman and Dowd LLP	Alperstein, Jason (Partner)	\$840.00	\$840.00	2.8	\$2,352.00	\$2,352.00
Robbins Geller Rudman and Dowd LLP	Dearman, Mark (Partner)	\$1,070.00	\$895.00	6.5	\$6,955.00	\$5,817.50
Robbins Geller Rudman and Dowd LLP	Jensen, Rachel (Partner)	\$960.00	\$895.00	4.1	\$3,936.00	\$3,669.50
Robbins Geller Rudman and Dowd LLP	Sawyer, Maxwell (Associate)	\$475.00	\$475.00	4.8	\$2,280.00	\$2,280.00
Robins Kaplan, LLP	Hurt, J. Austin (Of Counsel)	\$745.00	\$745.00	159.4	\$118,753.00	\$118,753.00
Robins Kaplan, LLP	Hurt, J. Austin (Partner)	\$705.00	\$705.00	9.6	\$6,768.00	\$6,768.00
Robins Kaplan, LLP	Pacelli, Michael J. (Associate)	\$795.00	\$600.00	106.3	\$84,508.50	\$63,780.00
Robins Kaplan, LLP	Potter, Ann M. (Paralegal)	\$410.00	\$275.00	14.6	\$5,986.00	\$4,015.00
Robins Kaplan, LLP	Slaughter, Stacey P. (Partner)	\$895.00	\$895.00	0.1	\$89.50	\$89.50
Robins Kaplan, LLP	Slaughter, Stacey P. (Partner)	\$1,095.00	\$895.00	44.4	\$48,618.00	\$39,738.00
Seeger Weiss LLP	Ayers, Christopher (Partner)	\$1,075.00	\$895.00	8.5	\$9,137.50	\$7,607.50
Seeger Weiss LLP	Azarian, Nicole (Paralegal)	\$275.00	\$275.00	1	\$275.00	\$275.00
Seeger Weiss LLP	Christopher Ayers (Partner)	\$1,075.00	\$895.00	19.9	\$21,392.50	\$17,810.50
Seeger Weiss LLP	Leslie Kramer (Paralegal)	\$295.00	\$275.00	19.3	\$5,693.50	\$5,307.50
Seeger Weiss LLP	Safdar, Humaira (Associate)	\$525.00	\$525.00	0.6	\$315.00	\$315.00
Seeger Weiss LLP	Tawil, David (Associate)	\$675.00	\$600.00	10.8	\$7,290.00	\$6,480.00
Seeger Weiss LLP	Tyjer, Sabrina (Paralegal)	\$395.00	\$275.00	4.5	\$1,777.50	\$1,237.50
-	Total Task Category 4	•		7140.7	\$4,850,294.50	\$4,415,073.00
		Task Category 5: Documer	nt Review			
Firm	Timekeeper	Standard Hourly Rate	Reduced Hourly Rate	Hours	Standard Hourly Lodestar	Reduced Hourly Lodesta
Ahdoot & Wolfson	Stiner, Christopher (Partner)	\$850.00	\$850.00	0.7	\$595.00	\$595.00
Ahdoot & Wolfson	Unal, Sarper (Associate)	\$550.00	\$550.00	175.7	\$96,635.00	\$96,635.00
Ahdoot & Wolfson	Wolfson, Tina (Partner)	\$895.00	\$895.00	0.3	\$268.50	\$268.50
Baron & Budd, P.C.	Allen, Molly Goza (Staff Attorney/Contract)	\$415.00	\$415.00	262	\$108,730.00	\$108,730.00
						\$49,592.50
Baron & Budd, P.C.		\$415.00	\$415.00	119.5	\$49,592.50	
	Baird, Joseph (Staff Attorney/Contract)	\$415.00				
Baron & Budd, P.C.	Baird, Joseph (Staff Attorney/Contract) Benavidez, Ernest (Paralegal)	\$415.00 \$250.00	\$250.00	65.9	\$16,475.00	\$16,475.00
Baron & Budd, P.C. Baron & Budd, P.C.	Baird, Joseph (Staff Attorney/Contract) Benavidez, Ernest (Paralegal) Brown, Aaron (Staff Attorney/Contract)	\$415.00 \$250.00 \$415.00	\$250.00 \$415.00	65.9 191	\$16,475.00 \$79,265.00	\$16,475.00 \$79,265.00
Baron & Budd, P.C. Baron & Budd, P.C. Baron & Budd, P.C.	Baird, Joseph (Staff Attorney/Contract) Benavidez, Ernest (Paralegal) Brown, Aaron (Staff Attorney/Contract) Brown, Angela (Staff Attorney/Contract)	\$415.00 \$250.00 \$415.00 \$415.00	\$250.00 \$415.00 \$415.00	65.9 191 37.8	\$16,475.00 \$79,265.00 \$15,687.00	\$16,475.00 \$79,265.00 \$15,687.00
Baron & Budd, P.C. Baron & Budd, P.C. Baron & Budd, P.C. Baron & Budd, P.C.	Baird, Joseph (Staff Attorney/Contract) Benavidez, Ernest (Paralegal) Brown, Aaron (Staff Attorney/Contract) Brown, Angela (Staff Attorney/Contract) Cluff, Sterling (Associate)	\$415.00 \$250.00 \$415.00 \$415.00 \$675.00	\$250.00 \$415.00 \$415.00 \$600.00	65.9 191 37.8 3.2	\$16,475.00 \$79,265.00 \$15,687.00 \$2,160.00	\$16,475.00 \$79,265.00 \$15,687.00 \$1,920.00
Baron & Budd, P.C. Baron & Budd, P.C. Baron & Budd, P.C. Baron & Budd, P.C. Baron & Budd, P.C.	Baird, Joseph (Staff Attorney/Contract) Benavidez, Ernest (Paralegal) Brown, Aaron (Staff Attorney/Contract) Brown, Angela (Staff Attorney/Contract) Cluff, Sterling (Associate) Darche, Benjamin (Staff Attorney/Contract)	\$415.00 \$250.00 \$415.00 \$415.00 \$675.00 \$415.00	\$250.00 \$415.00 \$415.00 \$600.00 \$415.00	65.9 191 37.8 3.2 216	\$16,475.00 \$79,265.00 \$15,687.00 \$2,160.00 \$89,640.00	\$16,475.00 \$79,265.00 \$15,687.00 \$1,920.00 \$89,640.00
Baron & Budd, P.C. Baron & Budd, P.C. Baron & Budd, P.C. Baron & Budd, P.C.	Baird, Joseph (Staff Attorney/Contract) Benavidez, Ernest (Paralegal) Brown, Aaron (Staff Attorney/Contract) Brown, Angela (Staff Attorney/Contract) Cluff, Sterling (Associate)	\$415.00 \$250.00 \$415.00 \$415.00 \$675.00	\$250.00 \$415.00 \$415.00 \$600.00	65.9 191 37.8 3.2	\$16,475.00 \$79,265.00 \$15,687.00 \$2,160.00	\$16,475.00 \$79,265.00 \$15,687.00 \$1,920.00

Case 2:19-ml-02905-JAK-MRW Document 815-1 Filed 09/22/23 Exhibit A - Summary of Hours and Ledestar Organized by Task Codes

Baron & Budd, P.C.	Kent, Joseph (Staff Attorney/Contract)	\$415.00	\$415.00	1089	\$451,935.00	\$451,935.00
Baron & Budd, P.C.	Korff, Lydia (Staff Attorney/Contract)	\$415.00	\$415.00	120.8	\$50,132.00	\$50,132.00
Baron & Budd, P.C.	Lawson, Melanie (Staff Attorney/Contract)	\$415.00	\$415.00	120.8	\$76,650.50	\$76,650.50
Baron & Budd, P.C.	Lipinski, Jeffrey (Staff Attorney/Contract)	\$415.00	\$415.00	275.2	\$114,208.00	\$114,208.00
Baron & Budd, P.C.	Mann, Jonas (Associate)	\$600.00	\$600.00	17	\$10,200.00	\$10,200.00
Baron & Budd, P.C.	McDonald, Paul (Staff Attorney/Contract)	\$415.00	\$415.00	304	\$126,160.00	\$126,160.00
Baron & Budd, P.C.	Neal, Ravyn (Staff Attorney/Contract)	\$415.00	\$415.00	1668.8	\$692,552.00	\$692,552.00
Baron & Budd, P.C. Baron & Budd, P.C.	Oeffner, Jessica (Staff Attorney/Contract)	\$415.00	\$415.00	236	\$97,940.00	\$97,940.00
Baron & Budd, P.C. Baron & Budd, P.C.	Oettinger, Daniel (Staff Attorney/Contract)	\$415.00	\$415.00	824	\$97,940.00	\$97,940.00
Baron & Budd, P.C.		\$415.00	\$415.00	375.3	\$155,749.50	\$155,749.50
Baron & Budd, P.C. Baron & Budd, P.C.	Persand, Vivian (Staff Attorney/Contract) Rabess, Clement (Staff Attorney/Contract)	\$415.00	\$415.00	375.3	\$1,347,920.00	\$1,347,920.00
Baron & Budd, P.C. Baron & Budd, P.C.	Robelot, Ryan A, (Staff Attorney/Contract)	\$415.00	\$415.00	142.1	\$1,347,920.00	\$1,347,920.00
	Royster, Shannon (Associate)	\$600.00	\$600.00	0.3	\$180.00	\$180.00
Baron & Budd, P.C.		\$625.00	\$600.00	83.2	\$180.00	\$180.00
Baron & Budd, P.C.	Royster, Shannon (Associate)		\$600.00	296		
Baron & Budd, P.C.	Salazar, Erika (Staff Attorney/Contract)	\$415.00			\$122,840.00	\$122,840.00
Baron & Budd, P.C.	Shaffin, Ori (Staff Attorney/Contract)	\$415.00	\$415.00	286.7	\$118,980.50	\$118,980.50
Baron & Budd, P.C.	Smiley, Elizabeth (Associate)	\$575.00	\$575.00	4.1	\$2,357.50	\$2,357.50
Baron & Budd, P.C.	Son, David (Staff Attorney/Contract)	\$415.00	\$415.00	1168	\$484,720.00	\$484,720.00
Baron & Budd, P.C.	Tamburelli, Adam (Associate)	\$600.00	\$600.00	3.6	\$2,160.00	\$2,160.00
Baron & Budd, P.C.	Tamburelli, Adam (Associate)	\$675.00	\$600.00	221.6	\$149,580.00	\$132,960.00
Baron & Budd, P.C.	Tellis, Roland (Partner)	\$1,100.00	\$895.00	20.1	\$22,110.00	\$17,989.50
Baron & Budd, P.C.	Turner, Meghan (Staff Attorney/Contract)	\$415.00	\$415.00	224	\$92,960.00	\$92,960.00
Baron & Budd, P.C.	Yi, Kimberly (Staff Attorney/Contract)	\$415.00	\$415.00	304	\$126,160.00	\$126,160.00
Beasley Allen Crow Methvin Portis & Miles, PC	Wynn, Jonathan (Staff Attorney/Contract)	\$415.00	\$415.00	68.6	\$28,469.00	\$28,469.00
Bleichmar Fonti & Auld LLP (PSC)	Ornelas, Angelica (Associate)	\$760.00	\$600.00	0.1	\$76.00	\$60.00
Bleichmar Fonti & Auld LLP (PSC)	Sum, Sylvia (Staff Attorney/Contract)	\$415.00	\$415.00	254.3	\$105,534.50	\$105,534.50
Bleichmar Fonti & Auld LLP (PSC)	Sum, Sylvia (Staff Attorney/Contract)	\$470.00	\$415.00	254.3	\$119,521.00	\$105,534.50
Carella Byrne Cecchi Olstein Brody & Agnello, P.C.	Bartlett, Caroline (Partner)	\$875.00	\$875.00	10.2	\$8,925.00	\$8,925.00
Carella Byrne Cecchi Olstein Brody & Agnello, P.C.	Bower, Zach (Partner)	\$875.00	\$875.00	4.5	\$3,937.50	\$3,937.50
Carella Byrne Cecchi Olstein Brody & Agnello, P.C.	Falduto, Jeff (Paralegal)	\$225.00	\$225.00	4.3	\$967.50	\$967.50
Carella Byrne Cecchi Olstein Brody & Agnello, P.C.	Lettire, Ian (Paralegal)	\$225.00	\$225.00	9.3	\$2,092.50	\$2,092.50
Carella Byrne Cecchi Olstein Brody & Agnello, P.C.	Rago, Mary Ellen (Paralegal)	\$225.00	\$225.00	0.3	\$67.50	\$67.50
Carella Byrne Cecchi Olstein Brody & Agnello, P.C.	Steele, Jordan (Associate)	\$600.00	\$600.00	5.5	\$3,300.00	\$3,300.00
Carella Byrne Cecchi Olstein Brody & Agnello, P.C.	Temptesta, Laura (Paralegal)	\$225.00	\$225.00	12.8	\$2,880.00	\$2,880.00
Carella Byrne Cecchi Olstein Brody & Agnello, P.C.	Tyson, Steven (Associate)	\$550.00	\$550.00	20.2	\$11,110.00	\$11,110.00
asey Gerry Schenk Francavilla Blatt & Penfield LLP	Blatt, Gayle M. (Partner)	\$995.00	\$895.00	0.2	\$199.00	\$179.00
asey Gerry Schenk Francavilla Blatt & Penfield LLP	Dave, Sanjeev (Staff Attorney/Contract)	\$415.00	\$415.00	181.5	\$75,322.50	\$75,322.50
asey Gerry Schenk Francavilla Blatt & Penfield LLP	Dave, Sanjeev (Staff Attorney/Contract)	\$450.00	\$415.00	128	\$57,600.00	\$53,120.00
asey Gerry Schenk Francavilla Blatt & Penfield LLP	Guerra, P. Camille (Partner)	\$815.00	\$815.00	0.9	\$733.50	\$733.50
Gibbs Law Group, LLP	Bloomfield, Joshua (Of Counsel)	\$775.00	\$775.00	91.5	\$70,912.50	\$70,912.50
Gibbs Law Group, LLP	Gardner, Dorry (Staff Attorney/Contract)	\$390.00	\$390.00	62.5	\$24,375.00	\$24,375.00
Gibbs Law Group, LLP	Gardner, Dorry (Staff Attorney/Contract)	\$415.00	\$415.00	170	\$70,550.00	\$70,550.00
Gibbs Law Group, LLP	Risoldi, Alyssa (Staff Attorney/Contract)	\$390.00	\$390.00	252.2	\$98,358.00	\$98,358.00
Gibbs Law Group, LLP	Rivas, Rosemary (Partner)	\$415.00	\$415.00	1.1	\$456.50	\$456.50
Gibbs Law Group, LLP	Rivas, Rosemary (Partner)	\$895.00	\$895.00	0.2	\$179.00	\$179.00
Keller Rohrback L.L.P.	Fierro, Eric (Partner)	\$875.00	\$875.00	3.8	\$3,325.00	\$3,325.00
Keller Rohrback L.L.P.	Jones, Kris C. (Paralegal)	\$480.00	\$275.00	172.6	\$82,848.00	\$47,465.00
Keller Rohrback L.L.P.	Jones, Kris C. (Staff Attorney/Contract)	\$330.00	\$330.00	710.1	\$234,333.00	\$234,333.00
Keller Rohrback L.L.P.	McDevitt, Ryan (Partner)	\$830.00	\$830.00	4.6	\$3,818.00	\$3,818.00
Keller Rohrback L.L.P.	Mersing, Jacob (Paralegal)	\$420.00	\$275.00	2.6	\$1,092.00	\$715.00
Kessler Topaz Meltzer & Check, LLP	Block, Adam (Staff Attorney/Contract)	\$350.00	\$350.00	182.9	\$64,015.00	\$64,015.00
Levi & Korsinksy, LLP	Maccarone, Courtney (Associate)	\$675.00	\$600.00	0.5	\$337.50	\$300.00
Levi & Korsinksy, LLP	Messina, Ryan (Staff Attorney/Contract)	\$500.00	\$415.00	2.1	\$1,050.00	\$871.50
Levi & Korsinksy, LLP	Rivas, Rosemary (Partner)	\$975.00	\$895.00	1.2	\$1,170.00	\$1,074.00

Case 2:19-ml-02905-JAK-MRW Document 815-1 Filed 09/22/23 Exhibit A - Summary of Hours and Ledestar Organized by Task Codes #.25521

		AF05.00	0075.00	= 0	A 4 000 F0	A0 (70 F0
Lieff Cabraser Heimann & Bernstein, LLP	ANTHONY, RICHARD (Paralegal)	\$535.00	\$275.00	7.9	\$4,226.50	\$2,172.50
Lieff Cabraser Heimann & Bernstein, LLP	BILKISS, ABBY (Staff Attorney/Contract)	\$415.00	\$415.00	381	\$158,115.00	\$158,115.00
Lieff Cabraser Heimann & Bernstein, LLP	CHINN, VICTORIA (Associate)	\$525.00	\$525.00	297.7	\$156,292.50	\$156,292.50
Lieff Cabraser Heimann & Bernstein, LLP	CHINN, VICTORIA (Staff Attorney/Contract)	\$525.00	\$415.00	134.3	\$70,507.50	\$55,734.50
Lieff Cabraser Heimann & Bernstein, LLP	GEISSLER, ROGER (Associate)	\$525.00	\$525.00	113.7	\$59,692.50	\$59,692.50
Lieff Cabraser Heimann & Bernstein, LLP	GEISSLER, ROGER (Staff Attorney/Contract)	\$525.00	\$415.00	1592.5	\$836,062.50	\$660,887.50
Lieff Cabraser Heimann & Bernstein, LLP	GRANT, ANTHONY (Paralegal)	\$535.00	\$275.00	48.2	\$25,787.00	\$13,255.00
Lieff Cabraser Heimann & Bernstein, LLP	JONES, KAREN (Staff Attorney/Contract)	\$525.00	\$415.00	161.4	\$84,735.00	\$66,981.00
Lieff Cabraser Heimann & Bernstein, LLP	JORDAN, CHRISTOPHER (Associate)	\$525.00	\$525.00	145.2	\$76,230.00	\$76,230.00
Lieff Cabraser Heimann & Bernstein, LLP	JORDAN, CHRISTOPHER (Staff Attorney/Contract)	\$525.00	\$415.00	1248	\$655,200.00	\$517,920.00
Lieff Cabraser Heimann & Bernstein, LLP	KENFIELD-KELLEHER, MURIEL (Associate)	\$500.00	\$500.00	41.8	\$20,900.00	\$20,900.00
Lieff Cabraser Heimann & Bernstein, LLP	MCBRIDE, KATHERINE (Associate)	\$675.00	\$600.00	13.3	\$8,977.50	\$7,980.00
Lieff Cabraser Heimann & Bernstein, LLP	MCBRIDE, KATHERINE (Partner)	\$675.00	\$675.00	8.5	\$5,737.50	\$5,737.50
Lieff Cabraser Heimann & Bernstein, LLP	MILORO, SCOTT (Associate)	\$525.00	\$525.00	211.4	\$110,985.00	\$110,985.00
Lieff Cabraser Heimann & Bernstein, LLP	MILORO, SCOTT (Staff Attorney/Contract)	\$525.00	\$415.00	2754.1	\$1,445,902.50	\$1,142,951.50
Lieff Cabraser Heimann & Bernstein, LLP	NGUYEN, PHONG-CHAU (Partner)	\$790.00	\$790.00	0.2	\$158.00	\$158.00
Lieff Cabraser Heimann & Bernstein, LLP	NICOLAOU, JOHN (Partner)	\$745.00	\$745.00	224.1	\$166,954.50	\$166,954.50
Lieff Cabraser Heimann & Bernstein, LLP	OH, MARISSA (Associate)	\$525.00	\$525.00	181.1	\$95,077.50	\$95,077.50
Lieff Cabraser Heimann & Bernstein, LLP	OH, MARISSA (Staff Attorney/Contract)	\$415.00	\$415.00	1621.8	\$673,047.00	\$673,047.00
Lieff Cabraser Heimann & Bernstein, LLP	OH, MARISSA (Staff Attorney/Contract)	\$525.00	\$415.00	903	\$474,075.00	\$374,745.00
Lieff Cabraser Heimann & Bernstein, LLP	OXMAN, ELLY (Paralegal)	\$535.00	\$275.00	0.5	\$267.50	\$137.50
Lieff Cabraser Heimann & Bernstein, LLP	RAHIMI, FAWAD (Paralegal)	\$535.00	\$275.00	9.2	\$4,922.00	\$2,530.00
Lieff Cabraser Heimann & Bernstein, LLP	SHINDELBOWER, JERRY (Staff Attorney/Contract)	\$525.00	\$415.00	40	\$21,000.00	\$16,600.00
Lieff Cabraser Heimann & Bernstein, LLP	TEXIER, MUNA (Paralegal)	\$535.00	\$275.00	25.7	\$13,749.50	\$7,067.50
Podhurst Orseck, P.A.	Gravante, John (Partner)	\$755.00	\$755.00	1	\$755.00	\$755.00
Podhurst Orseck, P.A.	Pell, Stephanie (Staff Attorney/Contract)	\$415.00	\$415.00	242.5	\$100,637.50	\$100,637.50
Podhurst Orseck, P.A.	Pell, Stephanie (Staff Attorney/Contract)	\$445.00	\$415.00	221	\$98,345.00	\$91,715.00
Podhurst Orseck, P.A.	Prieto, Peter (Partner)	\$1,050.00	\$895.00	0.5	\$525.00	\$447.50
Podhurst Orseck, P.A.	Spulak, Matt (Staff Attorney/Contract)	\$755.00	\$415.00	5	\$3,775.00	\$2,075.00
Pritzker Levine LLP	Whitney, Anne (Associate)	\$415.00	\$415.00	74.1	\$30,751.50	\$30,751.50
Robins Kaplan, LLP	Hurt, J. Austin (Of Counsel)	\$745.00	\$745.00	2	\$1,490.00	\$1,490.00
Robins Kaplan, LLP	Larson, Tamara L. (Staff Attorney/Contract)	\$365.00	\$365.00	0.1	\$36.50	\$36.50
Robins Kaplan, LLP	Slaughter, Stacey P. (Partner)	\$1,095.00	\$895.00	1.6	\$1,752.00	\$1,432.00
· · ·	Total Task Category 5			25920.2	\$11,890,951.00	\$11,007,415.50
	Task Cate	egory 6: Pleadings, Briefs a	nd Legal Research			
Firm	Task Cate Timekeeper	egory 6: Pleadings, Briefs a Standard Hourly Rate	nd Legal Research Reduced Hourly Rate	Hours	Standard Hourly Lodestar	Reduced Hourly Lodes
Firm Ahdoot & Wolfson		0)	, and the second s	Hours 5.2	Standard Hourly Lodestar \$4,654.00	1
	Timekeeper	Standard Hourly Rate	Reduced Hourly Rate		· · · · ·	Reduced Hourly Lodes
Ahdoot & Wolfson	Timekeeper Ahdoot, Robert (Partner)	Standard Hourly Rate \$895.00	Reduced Hourly Rate \$895.00	5.2	\$4,654.00	Reduced Hourly Lodes \$4,654.00
Ahdoot & Wolfson Ahdoot & Wolfson	Timekeeper Ahdoot, Robert (Partner) Cabrera, Kathryn (Paralegal)	Standard Hourly Rate \$895.00 \$250.00	Reduced Hourly Rate \$895.00 \$250.00	5.2 1.4	\$4,654.00 \$350.00	Reduced Hourly Lodes \$4,654.00 \$350.00
Ahdoot & Wolfson Ahdoot & Wolfson Ahdoot & Wolfson	Timekeeper Ahdoot, Robert (Partner) Cabrera, Kathryn (Paralegal) DeOnna, Chloe (Associate) Everett, Jakarah (Associate)	Standard Hourly Rate \$895.00 \$250.00 \$500.00	Reduced Hourly Rate \$895.00 \$250.00 \$500.00	5.2 1.4 37.8	\$4,654.00 \$350.00 \$18,900.00	Reduced Hourly Lodes \$4,654.00 \$350.00 \$18,900.00 \$6,700.00
Ahdoot & Wolfson Ahdoot & Wolfson Ahdoot & Wolfson Ahdoot & Wolfson Ahdoot & Wolfson	Timekeeper Ahdoot, Robert (Partner) Cabrera, Kathryn (Paralegal) DeOnna, Chloe (Associate) Everett, Jakarah (Associate) Glezakos, Ruhandy (Associate)	Standard Hourly Rate \$895.00 \$250.00 \$250.00 \$500.00 \$500.00 \$450.00 \$450.00	Reduced Hourly Rate \$895.00 \$250.00 \$500.00 \$500.00 \$450.00	5.2 1.4 37.8 13.4	\$4,654.00 \$350.00 \$18,900.00 \$6,700.00 \$7,875.00	Reduced Hourly Lodes \$4,654.00 \$350.00 \$18,900.00 \$6,700.00 \$7,875.00
Ahdoot & Wolfson Ahdoot & Wolfson Ahdoot & Wolfson Ahdoot & Wolfson Ahdoot & Wolfson Ahdoot & Wolfson	Timekeeper Ahdoot, Robert (Partner) Cabrera, Kathryn (Paralegal) DeOnna, Chloe (Associate) Everett, Jakarah (Associate) Glezakos, Ruhandy (Associate) Kelston, Henry (Partner)	Standard Hourly Rate \$895.00 \$250.00 \$500.00 \$500.00 \$450.00 \$450.00 \$895.00	Reduced Hourly Rate \$895.00 \$250.00 \$500.00 \$500.00 \$450.00 \$450.00	5.2 1.4 37.8 13.4 17.5 20.7	\$4,654.00 \$350.00 \$18,900.00 \$6,700.00 \$7,875.00 \$18,526.50	Reduced Hourly Lodes \$4,654.00 \$350.00 \$18,900.00 \$6,700.00 \$7,875.00 \$18,526.50
Ahdoot & Wolfson Ahdoot & Wolfson Ahdoot & Wolfson Ahdoot & Wolfson Ahdoot & Wolfson Ahdoot & Wolfson Ahdoot & Wolfson	Timekeeper Ahdoot, Robert (Partner) Cabrera, Kathryn (Paralegal) DeOnna, Chloe (Associate) Everett, Jakarah (Associate) Glezakos, Ruhandy (Associate) Kelston, Henry (Partner) King, Bradley (Partner)	Standard Hourly Rate \$895.00 \$250.00 \$500.00 \$500.00 \$450.00 \$450.00 \$895.00 \$895.00 \$895.00	Reduced Hourly Rate \$895.00 \$250.00 \$500.00 \$500.00 \$450.00 \$450.00 \$895.00 \$895.00	5.2 1.4 37.8 13.4 17.5 20.7 82.8	\$4,654.00 \$350.00 \$18,900.00 \$6,700.00 \$7,875.00 \$18,526.50 \$70,380.00	Reduced Hourly Lodes \$4,654.00 \$350.00 \$18,900.00 \$6,700.00 \$7,875.00 \$18,526.50 \$70,380.00
Ahdoot & Wolfson Ahdoot & Wolfson Ahdoot & Wolfson Ahdoot & Wolfson Ahdoot & Wolfson Ahdoot & Wolfson	Timekeeper Ahdoot, Robert (Partner) Cabrera, Kathryn (Paralegal) DeOnna, Chloe (Associate) Everett, Jakarah (Associate) Glezakos, Ruhandy (Associate) Kelston, Henry (Partner) King, Bradley (Partner) Maya, Theodore (Partner)	Standard Hourly Rate \$895.00 \$250.00 \$500.00 \$500.00 \$450.00 \$450.00 \$895.00	Reduced Hourly Rate \$895.00 \$250.00 \$500.00 \$500.00 \$450.00 \$450.00	5.2 1.4 37.8 13.4 17.5 20.7	\$4,654.00 \$350.00 \$18,900.00 \$6,700.00 \$7,875.00 \$18,526.50	Reduced Hourly Lodes \$4,654.00 \$350.00 \$18,900.00 \$6,700.00 \$7,875.00 \$18,526.50
Ahdoot & Wolfson Ahdoot & Wolfson	Timekeeper Ahdoot, Robert (Partner) Cabrera, Kathryn (Paralegal) DeOnna, Chloe (Associate) Everett, Jakarah (Associate) Glezakos, Ruhandy (Associate) Kelston, Henry (Partner) King, Bradley (Partner) Maya, Theodore (Partner) Stiner, Christopher (Partner)	Standard Hourly Rate \$895.00 \$250.00 \$500.00 \$500.00 \$805.00 \$895.00 \$895.00 \$895.00 \$895.00 \$895.00 \$850.00 \$850.00 \$850.00 \$895.00	Reduced Hourly Rate \$895.00 \$250.00 \$500.00 \$500.00 \$895.00 \$895.00 \$895.00 \$895.00 \$895.00 \$895.00 \$895.00 \$895.00 \$895.00 \$895.00	5.2 1.4 37.8 13.4 17.5 20.7 82.8 10.6 132.4	\$4,654.00 \$350.00 \$18,900.00 \$6,700.00 \$7,875.00 \$18,526.50 \$70,380.00 \$9,487.00 \$112,540.00	Reduced Hourly Lodes \$4,654.00 \$350.00 \$18,900.00 \$6,700.00 \$7,875.00 \$18,526.50 \$70,380.00 \$9,487.00 \$112,540.00
Ahdoot & Wolfson Ahdoot & Wolfson	Timekeeper Ahdoot, Robert (Partner) Cabrera, Kathryn (Paralegal) DeOnna, Chloe (Associate) Everett, Jakarah (Associate) Glezakos, Ruhandy (Associate) Kelston, Henry (Partner) King, Bradley (Partner) Stiner, Christopher (Partner) Unal, Sarper (Associate)	Standard Hourly Rate \$895.00 \$250.00 \$500.00 \$500.00 \$895.00 \$895.00 \$895.00 \$895.00 \$895.00 \$895.00 \$895.00 \$895.00 \$895.00 \$895.00 \$850.00	Reduced Hourly Rate \$895.00 \$250.00 \$500.00 \$500.00 \$895.00 \$895.00 \$895.00 \$895.00 \$895.00 \$895.00 \$895.00 \$895.00 \$895.00 \$895.00 \$850.00	5.2 1.4 37.8 13.4 17.5 20.7 82.8 10.6 132.4 11.3	\$4,654.00 \$350.00 \$18,900.00 \$6,700.00 \$7,875.00 \$18,526.50 \$70,380.00 \$9,487.00 \$112,540.00 \$6,215.00	Reduced Hourly Lodes \$4,654.00 \$350.00 \$18,900.00 \$6,700.00 \$7,875.00 \$18,526.50 \$70,380.00 \$9,487.00 \$112,540.00 \$6,215.00
Ahdoot & Wolfson Ahdoot & Wolfson	Timekeeper Ahdoot, Robert (Partner) Cabrera, Kathryn (Paralegal) DeOnna, Chloe (Associate) Everett, Jakarah (Associate) Glezakos, Ruhandy (Associate) Kelston, Henry (Partner) King, Bradley (Partner) Maya, Theodore (Partner) Stiner, Christopher (Partner) Unal, Sarper (Associate) Wolfson, Tina (Partner)	Standard Hourly Rate \$895.00 \$250.00 \$500.00 \$500.00 \$805.00 \$850.00 \$850.00 \$895.00 \$895.00 \$850.00 \$850.00 \$850.00 \$850.00 \$895.00 \$850.00 \$850.00 \$850.00 \$850.00	Reduced Hourly Rate \$895.00 \$250.00 \$500.00 \$500.00 \$895.00 \$895.00 \$895.00 \$895.00 \$850.00 \$850.00 \$850.00 \$850.00 \$850.00 \$895.00 \$850.00 \$850.00 \$850.00	5.2 1.4 37.8 13.4 17.5 20.7 82.8 10.6 132.4 11.3 73.1	\$4,654.00 \$350.00 \$18,900.00 \$6,700.00 \$7,875.00 \$18,526.50 \$70,380.00 \$9,487.00 \$112,540.00 \$6,215.00 \$65,424.50	Reduced Hourly Lodes \$4,654.00 \$350.00 \$18,900.00 \$6,700.00 \$7,875.00 \$18,526.50 \$70,380.00 \$9,487.00 \$112,540.00 \$6,215.00 \$65,424.50
Ahdoot & Wolfson Ahdoot & Wolfson Baron & Budd, P.C.	Timekeeper Ahdoot, Robert (Partner) Cabrera, Kathryn (Paralegal) DeOnna, Chloe (Associate) Everett, Jakarah (Associate) Glezakos, Ruhandy (Associate) Kelston, Henry (Partner) Maya, Theodore (Partner) Stiner, Christopher (Partner) Unal, Sarper (Associate) Wolfson, Tina (Partner) Benavidez, Ernest (Paralegal)	Standard Hourly Rate \$895.00 \$250.00 \$500.00 \$500.00 \$805.00 \$895.00 \$895.00 \$895.00 \$895.00 \$895.00 \$895.00 \$895.00 \$895.00 \$850.00 \$850.00 \$850.00 \$850.00 \$850.00 \$850.00 \$850.00	Reduced Hourly Rate \$895.00 \$250.00 \$500.00 \$500.00 \$895.00 \$895.00 \$895.00 \$895.00 \$895.00 \$895.00 \$895.00 \$895.00 \$895.00 \$850.00 \$850.00 \$850.00 \$850.00 \$850.00 \$850.00 \$850.00	5.2 1.4 37.8 13.4 17.5 20.7 82.8 10.6 132.4 11.3 73.1 198	\$4,654.00 \$350.00 \$18,900.00 \$6,700.00 \$7,875.00 \$18,526.50 \$70,380.00 \$9,487.00 \$112,540.00 \$6,215.00 \$65,424.50 \$49,500.00	Reduced Hourly Lodes \$4,654.00 \$350.00 \$18,900.00 \$6,700.00 \$7,875.00 \$18,526.50 \$70,380.00 \$9,487.00 \$112,540.00 \$6,215.00 \$65,424.50 \$49,500.00
Ahdoot & Wolfson Ahdoot & Wolfson Baron & Budd, P.C. Baron & Budd, P.C.	Timekeeper Ahdoot, Robert (Partner) Cabrera, Kathryn (Paralegal) DeOnna, Chloe (Associate) Everett, Jakarah (Associate) Glezakos, Ruhandy (Associate) Kelston, Henry (Partner) King, Bradley (Partner) Maya, Theodore (Partner) Stiner, Christopher (Partner) Unal, Sarper (Associate) Wolfson, Tina (Partner) Benavidez, Ernest (Paralegal) Brown, Aaron (Staff Attorney/Contract)	Standard Hourly Rate \$895.00 \$250.00 \$500.00 \$500.00 \$805.00 \$895.00 \$895.00 \$895.00 \$895.00 \$895.00 \$895.00 \$895.00 \$850.00 \$850.00 \$850.00 \$850.00 \$850.00 \$850.00 \$850.00 \$850.00 \$850.00 \$800 \$800 \$800 \$800 \$800 \$800	Reduced Hourly Rate \$895.00 \$250.00 \$500.00 \$500.00 \$805.00 \$895.00 \$895.00 \$895.00 \$895.00 \$895.00 \$895.00 \$895.00 \$850.00 \$850.00 \$850.00 \$850.00 \$850.00 \$850.00 \$850.00 \$850.00 \$805.00 \$805.00 \$805.00 \$805.00	5.2 1.4 37.8 13.4 17.5 20.7 82.8 10.6 132.4 11.3 73.1 198 47	\$4,654.00 \$350.00 \$18,900.00 \$6,700.00 \$7,875.00 \$18,526.50 \$70,380.00 \$9,487.00 \$112,540.00 \$6,215.00 \$65,424.50 \$49,500.00 \$19,505.00	Reduced Hourly Lodes \$4,654.00 \$350.00 \$18,900.00 \$6,700.00 \$7,875.00 \$18,526.50 \$70,380.00 \$9,487.00 \$112,540.00 \$6,215.00 \$65,424.50 \$49,500.00 \$19,505.00
Ahdoot & Wolfson Ahdoot & Wolfson Baron & Budd, P.C. Baron & Budd, P.C.	Timekeeper Ahdoot, Robert (Partner) Cabrera, Kathryn (Paralegal) DeOnna, Chloe (Associate) Everett, Jakarah (Associate) Glezakos, Ruhandy (Associate) Kelston, Henry (Partner) King, Bradley (Partner) Maya, Theodore (Partner) Stiner, Christopher (Partner) Unal, Sarper (Associate) Wolfson, Tina (Partner) Benavidez, Ernest (Paralegal) Brown, Aaron (Staff Attorney/Contract) Cluff, Sterling (Associate)	Standard Hourly Rate \$895.00 \$250.00 \$500.00 \$500.00 \$450.00 \$895.00 <tr< td=""><td>Reduced Hourly Rate \$895.00 \$250.00 \$500.00 \$500.00 \$450.00 \$895.00 \$895.00 \$895.00 \$895.00 \$895.00 \$895.00 \$895.00 \$850.00 \$850.00 \$850.00 \$850.00 \$850.00 \$850.00 \$850.00 \$850.00 \$800.00 \$800.00 \$800.00</td><td>5.2 1.4 37.8 13.4 17.5 20.7 82.8 10.6 132.4 11.3 73.1 198 47 5.2</td><td>\$4,654.00 \$350.00 \$18,900.00 \$6,700.00 \$7,875.00 \$18,526.50 \$70,380.00 \$9,487.00 \$112,540.00 \$6,215.00 \$6,242.50 \$49,500.00 \$19,505.00 \$3,510.00</td><td>Reduced Hourly Lodes \$4,654.00 \$350.00 \$18,900.00 \$6,700.00 \$7,875.00 \$18,526.50 \$70,380.00 \$9,487.00 \$112,540.00 \$6,215.00 \$6,245.00 \$62,424.50 \$49,500.00 \$19,505.00 \$3,120.00</td></tr<>	Reduced Hourly Rate \$895.00 \$250.00 \$500.00 \$500.00 \$450.00 \$895.00 \$895.00 \$895.00 \$895.00 \$895.00 \$895.00 \$895.00 \$850.00 \$850.00 \$850.00 \$850.00 \$850.00 \$850.00 \$850.00 \$850.00 \$800.00 \$800.00 \$800.00	5.2 1.4 37.8 13.4 17.5 20.7 82.8 10.6 132.4 11.3 73.1 198 47 5.2	\$4,654.00 \$350.00 \$18,900.00 \$6,700.00 \$7,875.00 \$18,526.50 \$70,380.00 \$9,487.00 \$112,540.00 \$6,215.00 \$6,242.50 \$49,500.00 \$19,505.00 \$3,510.00	Reduced Hourly Lodes \$4,654.00 \$350.00 \$18,900.00 \$6,700.00 \$7,875.00 \$18,526.50 \$70,380.00 \$9,487.00 \$112,540.00 \$6,215.00 \$6,245.00 \$62,424.50 \$49,500.00 \$19,505.00 \$3,120.00
Ahdoot & Wolfson Ahdoot & Wolfson Baron & Budd, P.C. Baron & Budd, P.C. Baron & Budd, P.C.	Timekeeper Ahdoot, Robert (Partner) Cabrera, Kathryn (Paralegal) DeOnna, Chloe (Associate) Everett, Jakarah (Associate) Glezakos, Ruhandy (Associate) Kelston, Henry (Partner) King, Bradley (Partner) Maya, Theodore (Partner) Unal, Sarper (Associate) Wolfson, Tina (Partner) Benavidez, Ernest (Paralegal) Brown, Aaron (Staff Attorney/Contract) Cluff, Sterling (Associate) Fernandes, David B. (Associate)	Standard Hourly Rate \$895.00 \$250.00 \$500.00 \$500.00 \$500.00 \$500.00 \$500.00 \$500.00 \$500.00 \$895.00 \$895.00 \$895.00 \$850.00 \$850.00 \$895.00 \$895.00 \$895.00 \$895.00 \$895.00 \$895.00 \$895.00 \$895.00 \$895.00 \$895.00 \$895.00 \$895.00 \$895.00 \$895.00 \$895.00 \$895.00 \$895.00 \$895.00 \$895.00 \$250.00 \$415.00 \$600.00	Reduced Hourly Rate \$895.00 \$250.00 \$500.00 \$500.00 \$500.00 \$500.00 \$500.00 \$450.00 \$895.00 \$895.00 \$895.00 \$895.00 \$895.00 \$895.00 \$895.00 \$895.00 \$895.00 \$895.00 \$895.00 \$895.00 \$895.00 \$895.00 \$895.00 \$895.00 \$895.00 \$895.00 \$800.00 \$600.00	5.2 1.4 37.8 13.4 17.5 20.7 82.8 10.6 132.4 11.3 73.1 198 47 5.2 19.7	\$4,654.00 \$350.00 \$18,900.00 \$6,700.00 \$7,875.00 \$18,526.50 \$70,380.00 \$9,487.00 \$112,540.00 \$6,215.00 \$65,424.50 \$49,500.00 \$19,505.00 \$3,510.00 \$11,820.00	Reduced Hourly Lodes \$4,654.00 \$350.00 \$18,900.00 \$6,700.00 \$7,875.00 \$18,526.50 \$70,380.00 \$9,487.00 \$6,215.00 \$66,242.50 \$65,424.50 \$49,500.00 \$19,505.00 \$3,120.00 \$11,820.00
Ahdoot & Wolfson Ahdoot & Wolfson Baron & Budd, P.C. Baron & Budd, P.C.	Timekeeper Ahdoot, Robert (Partner) Cabrera, Kathryn (Paralegal) DeOnna, Chloe (Associate) Everett, Jakarah (Associate) Glezakos, Ruhandy (Associate) Kelston, Henry (Partner) King, Bradley (Partner) Maya, Theodore (Partner) Stiner, Christopher (Partner) Unal, Sarper (Associate) Wolfson, Tina (Partner) Benavidez, Ernest (Paralegal) Brown, Aaron (Staff Attorney/Contract) Cluff, Sterling (Associate)	Standard Hourly Rate \$895.00 \$250.00 \$500.00 \$500.00 \$450.00 \$895.00 <tr< td=""><td>Reduced Hourly Rate \$895.00 \$250.00 \$500.00 \$500.00 \$450.00 \$895.00 \$895.00 \$895.00 \$895.00 \$895.00 \$895.00 \$895.00 \$850.00 \$850.00 \$850.00 \$850.00 \$850.00 \$850.00 \$850.00 \$850.00 \$800.00 \$800.00 \$800.00</td><td>5.2 1.4 37.8 13.4 17.5 20.7 82.8 10.6 132.4 11.3 73.1 198 47 5.2</td><td>\$4,654.00 \$350.00 \$18,900.00 \$6,700.00 \$7,875.00 \$18,526.50 \$70,380.00 \$9,487.00 \$112,540.00 \$6,215.00 \$6,242.50 \$49,500.00 \$19,505.00 \$3,510.00</td><td>Reduced Hourly Lodes \$4,654.00 \$350.00 \$18,900.00 \$6,700.00 \$7,875.00 \$18,526.50 \$70,380.00 \$9,487.00 \$112,540.00 \$6,215.00 \$62,424.50 \$49,500.00 \$19,505.00 \$3,120.00</td></tr<>	Reduced Hourly Rate \$895.00 \$250.00 \$500.00 \$500.00 \$450.00 \$895.00 \$895.00 \$895.00 \$895.00 \$895.00 \$895.00 \$895.00 \$850.00 \$850.00 \$850.00 \$850.00 \$850.00 \$850.00 \$850.00 \$850.00 \$800.00 \$800.00 \$800.00	5.2 1.4 37.8 13.4 17.5 20.7 82.8 10.6 132.4 11.3 73.1 198 47 5.2	\$4,654.00 \$350.00 \$18,900.00 \$6,700.00 \$7,875.00 \$18,526.50 \$70,380.00 \$9,487.00 \$112,540.00 \$6,215.00 \$6,242.50 \$49,500.00 \$19,505.00 \$3,510.00	Reduced Hourly Lodes \$4,654.00 \$350.00 \$18,900.00 \$6,700.00 \$7,875.00 \$18,526.50 \$70,380.00 \$9,487.00 \$112,540.00 \$6,215.00 \$62,424.50 \$49,500.00 \$19,505.00 \$3,120.00

Case 2:19-mI-02905-JAK-MRW Document 815-1 Filed 09/22/23 Exhibit A - Summary of Hours and Ledestar Organized by Task Codes

Baron & Budd, P.C.	Rabess, Clement (Staff Attorney/Contract)	\$415.00	\$415.00	32	\$13.280.00	\$13.280.00
Baron & Budd, P.C.	Royster, Shannon (Associate)	\$600.00	\$600.00	15.1	\$13,280.00	\$9,060.00
Baron & Budd, P.C.	Royster, Shannon (Associate)	\$625.00	\$600.00	587.6	\$367,250.00	\$352,560.00
Baron & Budd, P.C.	Smiley, Elizabeth (Associate)	\$575.00	\$575.00	156.5	\$89,987.50	\$89,987.50
Baron & Budd, P.C.	Tamburelli, Adam (Associate)	\$600.00	\$600.00	18.3	\$10,980.00	\$10,980.00
Baron & Budd, P.C.	Tamburelli, Adam (Associate)	\$675.00	\$600.00	2100.7	\$1,417.972.50	\$1,260,420,00
Baron & Budd, P.C.	Tellis, Roland (Partner)	\$895.00	\$895.00	7	\$6,265.00	\$1,260,420.00
Baron & Budd, P.C.	Tellis, Roland (Partner)	\$1,100.00	\$895.00	300.4 17.5	\$330,440.00	\$268,858.00
Beasley Allen Crow Methvin Portis & Miles, PC	Baldwin, Chris (Staff Attorney/Contract)	\$350.00	\$350.00	-	\$6,125.00	\$6,125.00
Beasley Allen Crow Methvin Portis & Miles, PC	Barnett, Clay (Partner)	\$1,100.00	\$895.00	103.8	\$114,180.00	\$92,901.00
Beasley Allen Crow Methvin Portis & Miles, PC	Boyd, Rachel (Associate)	\$750.00	\$600.00	10.3	\$7,725.00	\$6,180.00
Beasley Allen Crow Methvin Portis & Miles, PC	Martin, Dylan (Associate)	\$550.00	\$550.00	3.3	\$1,815.00	\$1,815.00
Beasley Allen Crow Methvin Portis & Miles, PC	Miles, Dee (Partner)	\$1,100.00	\$895.00	137.7	\$151,470.00	\$123,241.50
Beasley Allen Crow Methvin Portis & Miles, PC	Russell, Brenda (Paralegal)	\$250.00	\$250.00	18.8	\$4,700.00	\$4,700.00
Beasley Allen Crow Methvin Portis & Miles, PC	Williams, Mitch (Associate)	\$650.00	\$600.00	73.2	\$47,580.00	\$43,920.00
Bleichmar Fonti & Auld LLP (PSC)	Bertero, Anthony (Staff Attorney/Contract)	\$450.00	\$415.00	2.5	\$1,125.00	\$1,037.50
Bleichmar Fonti & Auld LLP (PSC)	Davis, Anne (Partner)	\$895.00	\$895.00	25.8	\$23,091.00	\$23,091.00
Bleichmar Fonti & Auld LLP (PSC)	Koo, Jooyoung (Staff Attorney/Contract)	\$525.00	\$415.00	59.6	\$31,290.00	\$24,734.00
Bleichmar Fonti & Auld LLP (PSC)	Law, Julie (Paralegal)	\$385.00	\$275.00	0.4	\$154.00	\$110.00
Bleichmar Fonti & Auld LLP (PSC)	Ornelas, Angelica (Associate)	\$760.00	\$600.00	115	\$87,400.00	\$69,000.00
Bleichmar Fonti & Auld LLP (PSC)	Robertson, Kelsey (Staff Attorney/Contract)	\$350.00	\$350.00	2.7	\$945.00	\$945.00
Bleichmar Fonti & Auld LLP (PSC)	Samra, Joshua (Associate)	\$665.00	\$600.00	12	\$7,980.00	\$7,200.00
Bleichmar Fonti & Auld LLP (PSC)	Simnowitz, Sara (Associate)	\$860.00	\$600.00	1.3	\$1,118.00	\$780.00
Bleichmar Fonti & Auld LLP (PSC)	Sullivan, Kasey (Staff Attorney/Contract)	\$525.00	\$415.00	9	\$4,725.00	\$3,735.00
Bleichmar Fonti & Auld LLP (PSC)	Sum, Sylvia (Staff Attorney/Contract)	\$470.00	\$415.00	16.2	\$7,614.00	\$6,723.00
Bleichmar Fonti & Auld LLP (PSC)	Tamondong, Cesar (Paralegal)	\$350.00	\$275.00	3.9	\$1,365.00	\$1,072.50
Bleichmar Fonti & Auld LLP (PSC)	Weaver, Lesley (Partner)	\$1,150.00	\$895.00	31.8	\$36,570.00	\$28,461.00
Boies, Schiller & Flexner LLP	Beaton, Marcos (Of Counsel)	\$790.00	\$790.00	121.7	\$96,143.00	\$96,143.00
Boies, Schiller & Flexner LLP	Butterworth, Brandon (Associate)	\$740.00	\$600.00	262.9	\$194,546.00	\$157,740.00
Boies, Schiller & Flexner LLP	Harrison, Laselve (Associate)	\$740.00	\$600.00	181.9	\$134,606.00	\$109,140.00
Boies, Schiller & Flexner LLP	Licata, Samantha (Associate)	\$670.00	\$600.00	149.6	\$100,232.00	\$89,760.00
Boies, Schiller & Flexner LLP	Mikulic, Michael (Associate)	\$740.00	\$600.00	72.5	\$53,650.00	\$43,500.00
Boies, Schiller & Flexner LLP	Schifman, Jared (Associate)	\$450.00	\$450.00	9.5	\$4,275.00	\$4,275.00
Boies, Schiller & Flexner LLP	Ulrich, Tyler (Partner)	\$980.00	\$895.00	78	\$76,440.00	\$69,810.00
Boies, Schiller & Flexner LLP	Voegele, Jonathan (Associate)	\$770.00	\$600.00	45	\$34,650.00	\$27,000.00
Boies, Schiller & Flexner LLP	Witte, Ryan (Partner)	\$970.00	\$895.00	222.3	\$215,631.00	\$198,958.50
Boies, Schiller & Flexner LLP	Zack, Stephen (Partner)	\$1,460.00	\$895.00	148.5	\$216,810.00	\$132,907.50
Casey Gerry Schenk Francavilla Blatt & Penfield LLP	Barron, Seth (Associate)	\$375.00	\$375.00	13.7	\$5,137.50	\$5,137.50
Casey Gerry Schenk Francavilla Blatt & Penfield LLP	Blatt, Gayle M. (Partner)	\$995.00	\$895.00	55.8	\$55,521.00	\$49,941.00
Casey Gerry Schenk Francavilla Blatt & Penfield LLP	Casey, David S., Jr. (Partner)	\$1,100.00	\$895.00	10	\$11,000.00	\$8,950.00
Casey Gerry Schenk Francavilla Blatt & Penfield LLP	Casey, III, Dave (Associate)	\$395.00	\$395.00	2.3	\$908.50	\$908.50
Casey Gerry Schenk Francavilla Blatt & Penfield LLP	Davis, James (Associate)	\$375.00	\$375.00	3.3	\$1,237.50	\$1,237.50
Casey Gerry Schenk Francavilla Blatt & Penfield LLP	Davis, James (Associate)	\$475.00	\$475.00	112.2	\$53,295.00	\$53,295.00
Casey Gerry Schenk Francavilla Blatt & Penfield LLP	Davis, Michelle (Paralegal)	\$275.00	\$275.00	1	\$275.00	\$275.00
Casey Gerry Schenk Francavilla Blatt & Penfield LLP	Guerra, P. Camille (Partner)	\$815.00	\$815.00	28.3	\$23,064.50	\$23,064.50
Casey Gerry Schenk Francavilla Blatt & Penfield LLP	McBain, Catherine (Associate)	\$505.00	\$505.00	102.7	\$51,863.50	\$51,863.50
Casey Gerry Schenk Francavilla Blatt & Penfield LLP	Ratajesak, Vicki (Paralegal)	\$235.00	\$235.00	2.8	\$658.00	\$658.00
Casey Gerry Schenk Francavilla Blatt & Penfield LLP	Robinson, Jeremy (Partner)	\$950.00	\$895.00	49.2	\$46,740.00	\$44,034.00
Casey Gerry Schenk Francavilla Blatt & Penfield LLP	Sinning, Nancy (Paralegal)	\$265.00	\$265.00	2	\$530.00	\$530.00
Dicello Levitt & Casey LLC	Ferri, Daniel (Partner)	\$1,110.00	\$895.00	8.9	\$9,879.00	\$7,965.50
Dicello Levitt & Casey LLC	Hawal, Justin (Partner)	\$1,000.00	\$895.00	4.8	\$4,800.00	\$4,296.00
Dicello Levitt & Casey LLC	Levitt, Adam (Partner)	\$1,430.00	\$895.00	64.4	\$92,092.00	\$57,638.00
Dicello Levitt & Casey LLC	Prom, Adam (Paralegal)	\$760.00	\$275.00	19.4	\$14,744.00	\$5,335.00
Dicello Levitt & Casey LLC	Tangren, John (Partner)	\$1,210.00	\$895.00	54.5	\$65,945.00	\$48,777.50

Case 2:19-mI-02905-JAK-MRW Document 815-1 Filed 09/22/23 Exhibit A - Summary of Hours and Ledestar Organized by Task Codes

Dicello Levitt & Casey LLC	Veseer, Julia (Paralegal)	\$400.00	\$275.00	12.9	\$5,160.00	\$3,547.50
Gibbs Law Group, LLP	Bloomfield, Joshua (Of Counsel)	\$775.00	\$775.00	33.2	\$25,730.00	\$25,730.00
Gibbs Law Group, LLP	Blumenthal, Aaron (Associate)	\$605.00	\$600.00	2.8	\$1,694.00	\$1,680.00
Gibbs Law Group, LLP	Gibbs, Eric (Partner)	\$1,065.00	\$895.00	3.8	\$4,047.00	\$3,401.00
Gibbs Law Group, LLP	Hughes, Dylan (Partner)	\$935.00	\$895.00	8.1	\$7,573.50	\$7,249.50
Gibbs Law Group, LLP	Hutchinson, Parker (Of Counsel)	\$660.00	\$660.00	71.2	\$46,992.00	\$46,992.00
Gibbs Law Group, LLP	Kosbie, Jeff (Associate)	\$605.00	\$600.00	52	\$31,460.00	\$31,200.00
Gibbs Law Group, LLP	Lopez, Steve (Partner)	\$670.00	\$670.00	4.5	\$3,015.00	\$3,015.00
Gibbs Law Group, LLP	Risoldi, Alyssa (Staff Attorney/Contract)	\$390.00	\$390.00	1	\$390.00	\$390.00
Gibbs Law Group, LLP	Risoldi, Alyssa (Staff Attorney/Contract)	\$415.00	\$415.00	158.5	\$65,777.50	\$65,777.50
Gibbs Law Group, LLP	Rivas, Rosemary (Partner)	\$905.00	\$895.00	50.6	\$45,793.00	\$45,287.00
Gibbs Law Group, LLP	Sominski, Dasha (Associate)	\$365.00	\$365.00	9.8	\$3,577.00	\$3,577.00
Gibbs Law Group, LLP	Stein, Dave (Partner)	\$815.00	\$815.00	1.6	\$1,304.00	\$1,304.00
Hellmuth & Johnson PLLC	Cashman, Michael (Partner)	\$895.00	\$895.00	14.4	\$12,888.00	\$12,888.00
Hellmuth & Johnson PLLC	Hagstrom, Richard (Partner)	\$895.00	\$895.00	35.8	\$32,041.00	\$32,041.00
Hellmuth & Johnson PLLC	Kuhlmann, Nicholas (Associate)	\$600.00	\$600.00	24.4	\$14,640.00	\$14,640.00
Hellmuth & Johnson PLLC	Otsuka, Gregory (Partner)	\$760.00	\$760.00	69	\$52,440.00	\$52,440.00
Keller Rohrback L.L.P.	Borseth, Xannie (Paralegal)	\$300.00	\$275.00	18.4	\$5,520.00	\$5,060.00
Keller Rohrback L.L.P.	Bowanko, Rachel (Paralegal)	\$320.00	\$275.00	60.5	\$19,360.00	\$16,637.50
Keller Rohrback L.L.P.	Cappio, Gretchen (Partner)	\$1,095.00	\$895.00	32.1	\$35,149.50	\$28,729.50
Keller Rohrback L.L.P.	Daniel, Adele (Associate)	\$650.00	\$600.00	118.7	\$77,155.00	\$71,220.00
Keller Rohrback L.L.P.	De Vries, AJ (Paralegal)	\$425.00	\$275.00	15.3	\$6,502.50	\$4,207.50
Keller Rohrback L.L.P.	Emerson, Erika (Associate)	\$605.00	\$600.00	36.4	\$22,022.00	\$21,840.00
Keller Rohrback L.L.P.	Goins, Max (Associate)	\$585.00	\$585.00	2.7	\$1,579.50	\$1,579.50
Keller Rohrback L.L.P.	Gussin, Zachary (Associate)	\$625.00	\$600.00	140.3	\$87,687.50	\$84,180.00
Keller Rohrback L.L.P.	McDevitt, Ryan (Partner)	\$830.00	\$830.00	334.9	\$277,967.00	\$277,967.00
Keller Rohrback L.L.P.	Mersing, Jacob (Paralegal)	\$420.00	\$275.00	80.4	\$33,768.00	\$22,110.00
Keller Rohrback L.L.P.	Mishler, Lara (Paralegal)	\$330.00	\$275.00	4	\$1,320.00	\$1,100.00
Keller Rohrback L.L.P.	Morowitz, Rachel (Associate)	\$525.00	\$525.00	220.7	\$115,867.50	\$115,867.50
Keller Rohrback L.L.P.	Nealious, Bianca (Paralegal)	\$335.00	\$275.00	6	\$2,010.00	\$1,650.00
Keller Rohrback L.L.P.	Read, Sydney (Associate)	\$495.00	\$495.00	27.7	\$13,711.50	\$13,711.50
Keller Rohrback L.L.P.	Spangler, Brian E. (Paralegal)	\$335.00	\$275.00	2.1	\$703.50	\$577.50
Keller Rohrback L.L.P.	Tiezazu, Y. Tizzy (Paralegal)	\$305.00	\$275.00	0.2	\$61.00	\$55.00
Keller Rohrback L.L.P.	Verdugo, Gabe E. (Associate)	\$630.00	\$600.00	102	\$64,260.00	\$61,200.00
Keller Rohrback L.L.P.	Wilson, Kiana (Paralegal)	\$365.00	\$275.00	0.1	\$36.50	\$27.50
Keller Rohrback L.L.P.	Wright, Emma (Paralegal)	\$595.00	\$275.00	17.7	\$10,531.50	\$4,867.50
Kessler Topaz Meltzer & Check, LLP	Adams, Scott (Staff Attorney/Contract)	\$385.00	\$385.00	2.5	\$962.50	\$962.50
Kessler Topaz Meltzer & Check, LLP	Amjed, Naumon (Partner)	\$970.00	\$895.00	1.4	\$1,358.00	\$1,253.00
Kessler Topaz Meltzer & Check, LLP	Bell, Adrienne (Associate)	\$575.00	\$575.00	8	\$4,600.00	\$4,600.00
Kessler Topaz Meltzer & Check, LLP	Corson, Megan (Paralegal)	\$275.00	\$275.00	2.8	\$770.00	\$770.00
Kessler Topaz Meltzer & Check, LLP	Elangovan, Varun (Associate)	\$420.00	\$420.00	3	\$1,260.00	\$1,260.00
Kessler Topaz Meltzer & Check, LLP	Gertner, Abigail (Associate)	\$385.00	\$385.00	10.6	\$4,081.00	\$4,081.00
Kessler Topaz Meltzer & Check, LLP	Hemsley, Courtney (Paralegal)	\$320.00	\$275.00	132.5	\$42,400.00	\$36,437.50
Kessler Topaz Meltzer & Check, LLP	Herling, Brandon (Associate)	\$390.00	\$390.00	85.4	\$33,306.00	\$33,306.00
Kessler Topaz Meltzer & Check, LLP	Hindmarsh, Lisa (Paralegal)	\$255.00	\$255.00	2.1	\$535.50	\$535.50
Kessler Topaz Meltzer & Check, LLP	Jacobson, Jordan (Associate)	\$560.00	\$560.00	25.2	\$14,112.00	\$14,112.00
Kessler Topaz Meltzer & Check, LLP	Juliano, Maggie (Staff Attorney/Contract)	\$385.00	\$385.00	2.6	\$1,001.00	\$1,001.00
Kessler Topaz Meltzer & Check, LLP	Lamb Port, Lisa (Associate)	\$740.00	\$600.00	18.2	\$13,468.00	\$10,920.00
Kessler Topaz Meltzer & Check, LLP	Lesser, Natalie (Associate)	\$535.00	\$535.00	205.8	\$110,103.00	\$110,103.00
Kessler Topaz Meltzer & Check, LLP	McGinley, Lauren (Associate)	\$480.00	\$480.00	81.6	\$39,168.00	\$39,168.00
Kessler Topaz Meltzer & Check, LLP	Meltzer, Joseph (Partner)	\$1,000.00	\$895.00	35.6	\$35,600.00	\$31,862.00
Kessler Topaz Meltzer & Check, LLP	Port, Lisa Lamb (Associate)	\$740.00	\$600.00	20.3	\$15,022.00	\$12,180.00
Kessler Topaz Meltzer & Check, LLP	Russo, Lacey (Paralegal)	\$260.00	\$260.00	0.8	\$208.00	\$208.00
Kessler Topaz Meltzer & Check, LLP	Starling, Teddy (Associate)	\$475.00	\$475.00	7.5	\$3,562.50	\$3,562.50

Case 2:19-mI-02905-JAK-MRW Document 815-1 Filed 09/22/23 Exhibit A - Summary of Hours and Ledestar Organized by Task Codes #.25524

Kessler Topaz Meltzer & Check, LLP	Tamerier, Julie (Paralegal)	\$85.00	\$85.00	12.2	\$1,037.00	\$1,037.00
Kessler Topaz Meltzer & Check, LLP	Topaz, Marc (Partner)	\$1,000.00	\$895.00	6	\$6,000.00	\$5,370.00
Kessler Topaz Meltzer & Check, LLP	Troutner, Melissa (Partner)	\$950.00	\$895.00	295.5	\$280,725.00	\$264,472.50
Kessler Topaz Meltzer & Check, LLP	Whitman, Johnston (Partner)	\$950.00	\$895.00	18.3	\$17,385.00	\$16,378.50
Kessler Topaz Meltzer & Check, LLP	Wotring, Julie (Paralegal)	\$275.00	\$275.00	32	\$8,800.00	\$8,800.00
Levi & Korsinksy, LLP	Korsinsky, Eduard (Partner)	\$1,050.00	\$895.00	0.9	\$945.00	\$805.50
Levi & Korsinksy, LLP	Maccarone, Courtney (Associate)	\$675.00	\$600.00	48.6	\$32,805.00	\$29,160.00
Levi & Korsinksy, LLP	Mah, Rosanne (Partner)	\$700.00	\$700.00	112.7	\$78,890.00	\$78,890.00
Levi & Korsinksy, LLP	Rivas, Rosemary (Partner)	\$975.00	\$895.00	93.2	\$90,870.00	\$83,414.00
Levi & Korsinksy, LLP	Schmitt, Christopher (Staff Attorney/Contract)	\$475.00	\$415.00	5.7	\$2,707.50	\$2,365.50
Lieff Cabraser Heimann & Bernstein, LLP	ATKINS, CECILIA (Paralegal)	\$360.00	\$275.00	1.1	\$396.00	\$302.50
Lieff Cabraser Heimann & Bernstein, LLP	BALKOSKI, JANE (Paralegal)	\$360.00	\$275.00	8.8	\$3,168.00	\$2,420.00
Lieff Cabraser Heimann & Bernstein, LLP	BELUSHKO BARROWS, NIKKI (Paralegal)	\$535.00	\$275.00	10.3	\$5,510.50	\$2,832.50
Lieff Cabraser Heimann & Bernstein, LLP	BERTRAM, ANNE (Paralegal)	\$360.00	\$275.00	103.3	\$37,188.00	\$28,407.50
Lieff Cabraser Heimann & Bernstein, LLP	BROWN, AIDAN (Paralegal)	\$500.00	\$275.00	57.7	\$28,850.00	\$15,867.50
Lieff Cabraser Heimann & Bernstein, LLP	BUDNER, KEVIN (Partner)	\$790.00	\$790.00	2.4	\$1,896.00	\$1,896.00
Lieff Cabraser Heimann & Bernstein, LLP	CHINN, VICTORIA (Associate)	\$525.00	\$525.00	9.9	\$5,197.50	\$5,197.50
Lieff Cabraser Heimann & Bernstein, LLP	DESAI, NIMISH (Partner)	\$1,010.00	\$895.00	21.6	\$21,816.00	\$19,332.00
Lieff Cabraser Heimann & Bernstein, LLP	EDEN, NICA (Paralegal)	\$455.00	\$275.00	1.4	\$637.00	\$385.00
Lieff Cabraser Heimann & Bernstein, LLP	KAWAMURA, JENNIFER (Paralegal)	\$510.00	\$275.00	8	\$4,080.00	\$2,200.00
Lieff Cabraser Heimann & Bernstein, LLP	KENFIELD-KELLEHER, MURIEL (Associate)	\$500.00	\$500.00	291.7	\$145,850.00	\$145,850.00
Lieff Cabraser Heimann & Bernstein, LLP	KRAVATZ, JILLIAN (Paralegal)	\$360.00	\$275.00	9	\$3,240.00	\$2,475.00
Lieff Cabraser Heimann & Bernstein, LLP	KRUGER, ERIK (Paralegal)	\$510.00	\$275.00	12.8	\$6,528.00	\$3,520.00
Lieff Cabraser Heimann & Bernstein, LLP	LICHTMAN, JASON (Partner)	\$875.00	\$875.00	1.4	\$1,225.00	\$1,225.00
Lieff Cabraser Heimann & Bernstein, LLP	LIM, TRACY (Paralegal)	\$465.00	\$275.00	6	\$2,790.00	\$1,650.00
Lieff Cabraser Heimann & Bernstein, LLP	MCBRIDE, KATHERINE (Associate)	\$675.00	\$600.00	950.5	\$641,587.50	\$570,300.00
Lieff Cabraser Heimann & Bernstein, LLP	MCBRIDE, KATHERINE (Resolute)	\$675.00	\$675.00	149.1	\$100,642.50	\$100,642.50
Lieff Cabraser Heimann & Bernstein, LLP	MUKHERJI, RENEE (Paralegal)	\$535.00	\$275.00	0.9	\$481.50	\$247.50
Lieff Cabraser Heimann & Bernstein, LLP	NGUYEN, PHONG-CHAU (Partner)	\$790.00	\$790.00	426	\$336,540.00	\$336,540.00
Lieff Cabraser Heimann & Bernstein, LLP	NICOLAOU, JOHN (Partner)	\$745.00	\$745.00	2365.7	\$1.762.446.50	\$1.762.446.50
Lieff Cabraser Heimann & Bernstein, LLP	ORSLAND, KRISTIN (Paralegal)	\$405.00	\$275.00	6.8	\$2,754.00	\$1,870.00
Lieff Cabraser Heimann & Bernstein, LLP	RUDNICK, JENNIFER (Paralegal)	\$510.00	\$275.00	21.2	\$10,812.00	\$5.830.00
Lieff Cabraser Heimann & Bernstein, LLP	SELHORST, HANNAH (Paralegal)	\$395.00	\$275.00	26.2	\$10,349.00	\$7,205.00
Lieff Cabraser Heimann & Bernstein, LLP	SIDDIQI, NABILA (Paralegal)	\$470.00	\$275.00	0.8	\$376.00	\$220.00
Lieff Cabraser Heimann & Bernstein, LLP	STELLINGS, DAVID (Partner)	\$1,230.00	\$895.00	217.7	\$267,771.00	\$194,841.50
Lieff Cabraser Heimann & Bernstein, LLP	TARPEH, JLE (Paralegal)	\$510.00	\$275.00	74	\$37,740.00	\$20,350.00
Lieff Cabraser Heimann & Bernstein, LLP	TEXIER, RICHARD (Paralegal)	\$510.00	\$275.00	4.8	\$2,448.00	\$1,320.00
Lieff Cabraser Heimann & Bernstein, LLP	TROUVAIS, BENJAMIN (Paralegal)	\$425.00	\$275.00	11.9	\$2,448.00	\$1,320.00
Lieff Cabraser Heimann & Bernstein, LLP	TROXEL, BRIAN (Paralegal)	\$510.00	\$275.00	22.6	\$5,057.50	\$3,272.50
Podhurst Orseck, P.A.	Clavelo, Tailyn (Staff Attorney/Contract)	\$445.00	\$415.00	82.5	\$36,712.50	\$34,237.50
Podnurst Orseck, P.A. Podhurst Orseck, P.A.	Del Riego, Alissa (Associate)	\$655.00	\$600.00	93.6	\$61,308.00	\$34,237.50
Podnurst Orseck, P.A. Podhurst Orseck, P.A.	Del Riego, Alissa (Associate) Fernandez Andes, Chris (Paralegal)	\$655.00	\$600.00	28.9	\$9,970.50	\$56,160.00
Podnurst Orseck, P.A. Podhurst Orseck, P.A.	Gravante, John (Partner)	\$345.00	\$275.00	28.9	\$9,970.50	\$7,947.50
				-		
Podhurst Orseck, P.A.	Levy, Nathalie (Staff Attorney/Contract)	\$590.00	\$415.00	81.2	\$47,908.00	\$33,698.00
Podhurst Orseck, P.A.	Marston, Victoria (Staff Attorney/Contract)	\$445.00	\$415.00	90	\$40,050.00	\$37,350.00
Podhurst Orseck, P.A.	Pell, Stephanie (Staff Attorney/Contract)	\$445.00	\$415.00	97.5	\$43,387.50	\$40,462.50
Podhurst Orseck, P.A.	Penelas, Christopher (Paralegal)	\$345.00	\$275.00	14.4	\$4,968.00	\$3,960.00
Podhurst Orseck, P.A.	Prieto, Peter (Partner)	\$1,050.00	\$895.00	11.3	\$11,865.00	\$10,113.50
Podhurst Orseck, P.A.	Rafaeli, Joey (Staff Attorney/Contract)	\$590.00	\$415.00	34.7	\$20,473.00	\$14,400.50
Podhurst Orseck, P.A.	Spulak, Matt (Staff Attorney/Contract)	\$755.00	\$415.00	77	\$58,135.00	\$31,955.00
Podhurst Orseck, P.A.	Wahab, Chafic (Staff Attorney/Contract)	\$590.00	\$415.00	120.2	\$70,918.00	\$49,883.00
Podhurst Orseck, P.A.	Weinshall, Matt (Partner)	\$755.00	\$755.00	96.9	\$73,159.50	\$73,159.50
Podhurst Orseck, P.A.	Yarzabal, Iliana (Paralegal)	\$345.00	\$275.00	18	\$6,210.00	\$4,950.00
Pritzker Levine LLP	Caracuzzo, Bethany (Partner)	\$950.00	\$895.00	29.5	\$28,025.00	\$26,402.50

Case 2:19-mI-02905-JAK-MRW Document 815-1 Filed 09/22/23 Exhibit A - Summary of Hours and Ledestar Organized by Task Codes

Pritzker Levine LLP	Corbitt, Caroline (Associate)	\$725.00	\$600.00	8.4	\$6,090.00	\$5,040.00
Pritzker Levine LLP	Haggarty, Heather (Associate)	\$850.00	\$600.00	48	\$40,800.00	\$28,800.00
Pritzker Levine LLP	Levine, Jonathan (Partner)	\$1,100.00	\$895.00	97.5	\$107,250.00	\$87,262.50
Pritzker Levine LLP	Pritzker, Elizabeth (Partner)	\$1,100.00	\$895.00	7.8	\$8,580.00	\$6,981.00
Pritzker Levine LLP	Whitney, Anne (Associate)	\$415.00	\$415.00	5.4	\$2,241.00	\$2,241.00
Robbins Geller Rudman and Dowd LLP	Alperstein, Jason (Partner)	\$840.00	\$840.00	274.7	\$230,748.00	\$230,748.00
Robbins Geller Rudman and Dowd LLP	Beall, Bradley (Associate)	\$515.00	\$515.00	527.2	\$271,508.00	\$271,508.00
Robbins Geller Rudman and Dowd LLP	Brito, Nicolle (Associate)	\$675.00	\$600.00	28.9	\$19,507.50	\$17,340.00
Robbins Geller Rudman and Dowd LLP	Cohen, Alexander (Associate)	\$535.00	\$535.00	35.6	\$19,046.00	\$19,046.00
Robbins Geller Rudman and Dowd LLP	Curtiss, Brooke (Staff Attorney/Contract)	\$440.00	\$415.00	1.1	\$484.00	\$456.50
Robbins Geller Rudman and Dowd LLP	Davidson, Stuart (Partner)	\$1,030.00	\$895.00	0.2	\$206.00	\$179.00
Robbins Geller Rudman and Dowd LLP	Dearman, Mark (Partner)	\$1,070.00	\$895.00	97.3	\$104,111.00	\$87,083.50
Robbins Geller Rudman and Dowd LLP	Geller, Paul (Partner)	\$1,375.00	\$895.00	9.4	\$12,925.00	\$8,413.00
Robbins Geller Rudman and Dowd LLP	Hanson, Katina (Paralegal)	\$395.00	\$275.00	74.4	\$29,388.00	\$20,460.00
Robbins Geller Rudman and Dowd LLP	Jensen, Rachel (Partner)	\$960.00	\$895.00	37.4	\$35,904.00	\$33,473.00
Robbins Geller Rudman and Dowd LLP	Marenco, Ricardo (Associate)	\$540.00	\$540.00	140.5	\$75,870.00	\$75,870.00
Robbins Geller Rudman and Dowd LLP	Puerto, Patricia (Paralegal)	\$395.00	\$275.00	7.5	\$2,962.50	\$2,062.50
Robbins Geller Rudman and Dowd LLP	Sawyer, Maxwell (Associate)	\$475.00	\$475.00	323.9	\$153,852.50	\$153,852.50
Robbins Geller Rudman and Dowd LLP	Tack, Deborah (Paralegal)	\$395.00	\$275.00	7.7	\$3,041.50	\$2,117.50
Robins Kaplan, LLP	Hurt, J. Austin (Of Counsel)	\$745.00	\$745.00	581.6	\$433,292.00	\$433,292.00
Robins Kaplan, LLP	Kozen, Geoffrey H. (Associate)	\$990.00	\$600.00	171.2	\$169,488.00	\$102,720.00
Robins Kaplan, LLP	Pacelli, Michael J. (Associate)	\$795.00	\$600.00	650.2	\$516,909.00	\$390,120.00
Robins Kaplan, LLP	Potter, Ann M. (Paralegal)	\$410.00	\$275.00	20.6	\$8,446.00	\$5,665.00
Robins Kaplan, LLP	Slaughter, Stacey P. (Partner)	\$1,095.00	\$895.00	321	\$351,495.00	\$287,295.00
Robins Kaplan, LLP	Zabel, Richard R. (Paralegal)	\$930.00	\$275.00	3.7	\$3,441.00	\$1,017.50
Seeger Weiss LLP	Christopher Ayers (Partner)	\$1,075.00	\$895.00	26.3	\$28,272.50	\$23,538.50
Seeger Weiss LLP Seeger Weiss LLP	Christopher Ayers (Partner) Leslie Kramer (Paralegal)	\$1,075.00 \$295.00	\$895.00 \$275.00	26.3 33.7	\$28,272.50 \$9,941.50	\$23,538.50 \$9,267.50
	Leslie Kramer (Paralegal) Total Task Category 6		\$275.00	33.7	\$9,941.50	\$9,267.50
	Leslie Kramer (Paralegal) Total Task Category 6	\$295.00	\$275.00	33.7	\$9,941.50	\$9,267.50
Seeger Weiss LLP	Leslie Kramer (Paralegal) Total Task Category 6 Task C	\$295.00 ategory 7: Court Appearance	\$275.00 es and Preparation	33.7 20393.5	\$9,941.50 \$14,514,307.00	\$9,267.50 \$13,071,208.50
Seeger Weiss LLP Firm	Leslie Kramer (Paralegal) Total Task Category 6 Task C Timekeeper	\$295.00 ategory 7: Court Appearance Standard Hourly Rate	\$275.00 es and Preparation Reduced Hourly Rate	33.7 20393.5 Hours	\$9,941.50 \$14,514,307.00 Standard Hourly Lodestar	\$9,267.50 \$13,071,208.50 Reduced Hourly Lodesta
Seeger Weiss LLP Firm Ahdoot & Wolfson	Leslie Kramer (Paralegal) Total Task Category 6 Task C Timekeeper Stiner, Christopher (Partner)	\$295.00 ategory 7: Court Appearance Standard Hourly Rate \$850.00	\$275.00 es and Preparation Reduced Hourly Rate \$850.00	33.7 20393.5 Hours 14.8	\$9,941.50 \$14,514,307.00 Standard Hourly Lodestar \$12,580.00	\$9,267.50 \$13,071,208.50 Reduced Hourly Lodesta \$12,580.00
Seeger Weiss LLP Firm Ahdoot & Wolfson Ahdoot & Wolfson	Leslie Kramer (Paralegal) Total Task Category 6 Task C Timekeeper Stiner, Christopher (Partner) Wolfson, Tina (Partner)	\$295.00 ategory 7: Court Appearance Standard Hourly Rate \$850.00 \$895.00	\$275.00 es and Preparation Reduced Hourly Rate \$850.00 \$895.00	33.7 20393.5 Hours 14.8 32.5	\$9,941.50 \$14,514,307.00 Standard Hourly Lodestar \$12,580.00 \$29,087.50	\$9,267.50 \$13,071,208.50 Reduced Hourly Lodesta \$12,580.00 \$29,087.50
Seeger Weiss LLP Firm Ahdoot & Wolfson Ahdoot & Wolfson Baron & Budd, P.C.	Leslie Kramer (Paralegal) Total Task Category 6 Task C Timekeeper Stiner, Christopher (Partner) Wolfson, Tina (Partner) Benavidez, Ernest (Paralegal)	\$295.00 ategory 7: Court Appearance Standard Hourly Rate \$850.00 \$895.00 \$250.00	\$275.00 as and Preparation Reduced Hourly Rate \$850.00 \$895.00 \$250.00	33.7 20393.5 Hours 14.8 32.5 23	\$9,941.50 \$14,514,307.00 Standard Hourly Lodestar \$12,580.00 \$29,087.50 \$5,750.00	\$9,267.50 \$13,071,208.50 Reduced Hourly Lodesta \$12,580.00 \$29,087.50 \$5,750.00
Seeger Weiss LLP Firm Ahdoot & Wolfson Ahdoot & Wolfson Baron & Budd, P.C. Baron & Budd, P.C.	Leslie Kramer (Paralegal) Total Task Category 6 Task C Timekeeper Stiner, Christopher (Partner) Wolfson, Tina (Partner) Benavidez, Ernest (Paralegal) Fernandes, David B. (Associate)	\$295.00 ategory 7: Court Appearance Standard Hourly Rate \$850.00 \$895.00 \$250.00 \$600.00	\$275.00 es and Preparation Reduced Hourly Rate \$850.00 \$895.00 \$250.00 \$600.00	33.7 20393.5 Hours 14.8 32.5 23 6.6	\$9,941.50 \$14,514,307.00 Standard Hourly Lodestar \$12,580.00 \$29,087.50 \$5,750.00 \$3,960.00	\$9,267.50 \$13,071,208.50 Reduced Hourly Lodesta \$12,580.00 \$29,087.50 \$5,750.00 \$3,960.00
Firm Ahdoot & Wolfson Ahdoot & Wolfson Baron & Budd, P.C. Baron & Budd, P.C. Baron & Budd, P.C.	Leslie Kramer (Paralegal) Total Task Category 6 Task C Timekeeper Stiner, Christopher (Partner) Wolfson, Tina (Partner) Benavidez, Ernest (Paralegal) Fernandes, David B. (Associate) Fernandes, David B. (Associate)	\$295.00 ategory 7: Court Appearance Standard Hourly Rate \$850.00 \$895.00 \$250.00 \$600.00 \$675.00	\$275.00 es and Preparation Reduced Hourly Rate \$850.00 \$895.00 \$250.00 \$600.00 \$600.00	33.7 20393.5 Hours 14.8 32.5 23 6.6 185.1	\$9,941.50 \$14,514,307.00 Standard Hourly Lodestar \$12,580.00 \$29,087.50 \$5,750.00 \$3,960.00 \$124,942.50	\$9,267.50 \$13,071,208.50 Reduced Hourly Lodesta \$12,580.00 \$29,087.50 \$5,750.00 \$3,960.00 \$111,060.00
Seeger Weiss LLP Firm Ahdoot & Wolfson Ahdoot & Wolfson Baron & Budd, P.C. Baron & Budd, P.C. Baron & Budd, P.C. Baron & Budd, P.C.	Leslie Kramer (Paralegal) Total Task Category 6 Task C Timekeeper Stiner, Christopher (Partner) Wolfson, Tina (Partner) Benavidez, Ernest (Paralegal) Fernandes, David B. (Associate) Fernandes, David B. (Associate) Mann, Jonas (Associate) Royster, Shannon (Associate)	\$295.00 ategory 7: Court Appearance Standard Hourly Rate \$850.00 \$895.00 \$250.00 \$600.00 \$675.00 \$600.00	\$275.00 as and Preparation Reduced Hourly Rate \$850.00 \$895.00 \$250.00 \$600.00 \$600.00 \$600.00	33.7 20393.5 Hours 14.8 32.5 23 6.6 185.1 1	\$9,941.50 \$14,514,307.00 Standard Hourly Lodestar \$12,580.00 \$29,087.50 \$5,750.00 \$3,960.00 \$124,942.50 \$600.00	\$9,267.50 \$13,071,208.50 Reduced Hourly Lodesta \$12,580.00 \$29,087.50 \$5,750.00 \$3,960.00 \$111,060.00 \$600.00
Firm Ahdoot & Wolfson Ahdoot & Wolfson Baron & Budd, P.C.	Leslie Kramer (Paralegal) Total Task Category 6 Task C Timekeeper Stiner, Christopher (Partner) Wolfson, Tina (Partner) Benavidez, Ernest (Paralegal) Fernandes, David B. (Associate) Fernandes, David B. (Associate) Mann, Jonas (Associate)	\$295.00 ategory 7: Court Appearance Standard Hourly Rate \$850.00 \$895.00 \$250.00 \$600.00 \$675.00 \$600.00 \$600.00	\$275.00 s and Preparation Reduced Hourly Rate \$850.00 \$895.00 \$250.00 \$600.00 \$600.00 \$600.00 \$600.00 \$600.00 \$600.00	33.7 20393.5 Hours 14.8 32.5 23 6.6 185.1 1 2.6	\$9,941.50 \$14,514,307.00 Standard Hourly Lodestar \$12,580.00 \$29,087.50 \$5,750.00 \$3,960.00 \$124,942.50 \$600.00 \$1,560.00	\$9,267.50 \$13,071,208.50 Reduced Hourly Lodesta \$12,580.00 \$29,087.50 \$5,750.00 \$3,960.00 \$111,060.00 \$600.00 \$1,560.00 \$5,340.00
Seeger Weiss LLP Firm Ahdoot & Wolfson Ahdoot & Wolfson Baron & Budd, P.C. Baron & Budd, P.C.	Leslie Kramer (Paralegal) Total Task Category 6 Task C Timekeeper Stiner, Christopher (Partner) Wolfson, Tina (Partner) Benavidez, Ernest (Paralegal) Fernandes, David B. (Associate) Fernandes, David B. (Associate) Fernandes, David B. (Associate) Mann, Jonas (Associate) Royster, Shannon (Associate) Royster, Shannon (Associate)	\$295.00 ategory 7: Court Appearance Standard Hourly Rate \$850.00 \$895.00 \$250.00 \$600.0	\$275.00 as and Preparation Reduced Hourly Rate \$850.00 \$895.00 \$250.00 \$600.00 \$600.00 \$600.00 \$600.00 \$600.00	33.7 20393.5 Hours 14.8 32.5 23 6.6 185.1 1 2.6 8.9	\$9,941.50 \$14,514,307.00 Standard Hourly Lodestar \$12,580.00 \$29,087.50 \$5,750.00 \$3,960.00 \$124,942.50 \$600.00 \$11,560.00 \$1,562.50 \$13,397.50	\$9,267.50 \$13,071,208.50 Reduced Hourly Lodesta \$12,580.00 \$29,087.50 \$5,750.00 \$3,960.00 \$111,060.00 \$600.00 \$1,560.00 \$1,560.00 \$1,3397.50
Seeger Weiss LLP Firm Ahdoot & Wolfson Ahdoot & Wolfson Baron & Budd, P.C.	Leslie Kramer (Paralegal) Total Task Category 6 Task C Timekeeper Stiner, Christopher (Partner) Wolfson, Tina (Partner) Benavidez, Ernest (Paralegal) Fernandes, David B. (Associate) Fernandes, David B. (Associate) Mann, Jonas (Associate) Royster, Shannon (Associate) Royster, Shannon (Associate) Smiley, Elizabeth (Associate) Tamburelli, Adam (Associate)	\$295.00 ategory 7: Court Appearance Standard Hourly Rate \$850.00 \$895.00 \$250.00 \$600.00 \$600.00 \$600.00 \$600.00 \$625.00 \$675.00 \$675.00 \$600.00	\$275.00 s and Preparation Reduced Hourly Rate \$850.00 \$895.00 \$250.00 \$600.00 \$600.00 \$600.00 \$600.00 \$600.00 \$600.00 \$575.00 \$600.00	33.7 20393.5 Hours 14.8 32.5 23 6.6 185.1 1 2.6 8.9 23.3 1.2	\$9,941.50 \$14,514,307.00 Standard Hourly Lodestar \$12,580.00 \$29,087.50 \$5,750.00 \$3,960.00 \$124,942.50 \$600.00 \$1,560.00 \$1,560.00 \$5,562.50 \$13,397.50 \$720.00	\$9,267.50 \$13,071,208.50 Reduced Hourly Lodesta \$12,580.00 \$29,087.50 \$5,750.00 \$3,960.00 \$111,060.00 \$600.00 \$1,560.00 \$1,560.00 \$1,397.50 \$720.00
Seeger Weiss LLP Firm Ahdoot & Wolfson Ahdoot & Wolfson Baron & Budd, P.C.	Leslie Kramer (Paralegal) Total Task Category 6 Task C Timekeeper Stiner, Christopher (Partner) Wolfson, Tina (Partner) Benavidez, Ernest (Paralegal) Fernandes, David B. (Associate) Fernandes, David B. (Associate) Mann, Jonas (Associate) Royster, Shannon (Associate) Royster, Shannon (Associate) Smiley, Elizabeth (Associate) Tamburelli, Adam (Associate) Tamburelli, Adam (Associate)	\$295.00 ategory 7: Court Appearance Standard Hourly Rate \$850.00 \$895.00 \$250.00 \$600.00 \$600.00 \$600.00 \$600.00 \$625.00 \$575.00 \$600.00 \$675.00	\$275.00 Reduced Hourly Rate \$850.00 \$895.00 \$250.00 \$600.00 \$600.00 \$600.00 \$600.00 \$600.00 \$600.00 \$600.00 \$600.00 \$600.00 \$575.00 \$600.00 \$600.00	33.7 20393.5 Hours 14.8 32.5 23 6.6 185.1 1 2.6 8.9 23.3 1.2 133.1	\$9,941.50 \$14,514,307.00 Standard Hourly Lodestar \$12,580.00 \$29,087.50 \$5,750.00 \$3,960.00 \$124,942.50 \$600.00 \$1,560.00 \$5,562.50 \$13,397.50 \$720.00 \$89,842.50	\$9,267.50 \$13,071,208.50 Reduced Hourly Lodesta \$12,580.00 \$29,087.50 \$5,750.00 \$3,960.00 \$111,060.00 \$600.00 \$111,560.00 \$5,340.00 \$13,397.50 \$720.00 \$79,860.00
Seeger Weiss LLP Firm Ahdoot & Wolfson Ahdoot & Wolfson Baron & Budd, P.C.	Leslie Kramer (Paralegal) Total Task Category 6 Task C Timekeeper Stiner, Christopher (Partner) Wolfson, Tina (Partner) Benavidez, Ernest (Paralegal) Fernandes, David B. (Associate) Fernandes, David B. (Associate) Mann, Jonas (Associate) Royster, Shannon (Associate) Royster, Shannon (Associate) Smiley, Elizabeth (Associate) Tamburelli, Adam (Associate) Tamburelli, Adam (Associate) Tellis, Roland (Partner)	\$295.00 ategory 7: Court Appearance Standard Hourly Rate \$850.00 \$895.00 \$250.00 \$600.00 \$600.00 \$600.00 \$600.00 \$625.00 \$575.00 \$600.00 \$675.00 \$600.00 \$675.00 \$600.00 \$675.00 \$600.00 \$675.00 \$600.00 \$675.00 \$600.00 \$675.00 \$600.0	\$275.00 Reduced Hourly Rate \$850.00 \$895.00 \$250.00 \$600.00 \$600.00 \$600.00 \$600.00 \$600.00 \$600.00 \$600.00 \$600.00 \$575.00 \$600.00	33.7 20393.5 Hours 14.8 32.5 23 6.6 185.1 1 2.6 8.9 23.3 1.2 133.1 13.2	\$9,941.50 \$14,514,307.00 Standard Hourly Lodestar \$12,580.00 \$29,087.50 \$5,750.00 \$3,960.00 \$124,942.50 \$600.00 \$1,560.00 \$5,562.50 \$13,397.50 \$720.00 \$89,842.50 \$11,814.00	\$9,267.50 \$13,071,208.50 Reduced Hourly Lodesta \$12,580.00 \$29,087.50 \$5,750.00 \$3,960.00 \$111,060.00 \$600.00 \$1,560.00 \$5,340.00 \$13,397.50 \$720.00 \$79,860.00 \$11,814.00
Seeger Weiss LLP Firm Ahdoot & Wolfson Ahdoot & Wolfson Baron & Budd, P.C.	Leslie Kramer (Paralegal) Total Task Category 6 Task C Timekeeper Stiner, Christopher (Partner) Wolfson, Tina (Partner) Benavidez, Ernest (Paralegal) Fernandes, David B. (Associate) Fernandes, David B. (Associate) Mann, Jonas (Associate) Royster, Shannon (Associate) Royster, Shannon (Associate) Smiley, Elizabeth (Associate) Tamburelli, Adam (Associate) Tamburelli, Adam (Associate) Tellis, Roland (Partner) Tellis, Roland (Partner)	\$295.00 ategory 7: Court Appearance Standard Hourly Rate \$850.00 \$895.00 \$250.00 \$600.00 \$675.00 \$600.00 \$600.00 \$625.00 \$575.00 \$600.00 \$675.00 \$675.00 \$600.00 \$675.00 \$600.00 \$675.00 \$600.00 \$675.00 \$600.00 \$675.00 \$600.00 \$675.00 \$600.00 \$675.00 \$600.00 \$675.00 \$600.00 \$675.00 \$600.00 \$675.00 \$600.00 \$675.00 \$600.00 \$675.00 \$600.00 \$600.00 \$675.00 \$600.0	\$275.00 Reduced Hourly Rate \$850.00 \$895.00 \$250.00 \$600.00	33.7 20393.5 Hours 14.8 32.5 23 6.6 185.1 1 2.6 8.9 23.3 1.2 133.1 13.2 173.6	\$9,941.50 \$14,514,307.00 Standard Hourly Lodestar \$12,580.00 \$29,087.50 \$5,750.00 \$3,960.00 \$124,942.50 \$600.00 \$1,560.00 \$5,562.50 \$13,397.50 \$720.00 \$89,842.50 \$11,814.00 \$190,960.00	\$9,267.50 \$13,071,208.50 Reduced Hourly Lodesta \$12,580.00 \$29,087.50 \$5,750.00 \$3,960.00 \$1111,060.00 \$600.00 \$1,560.00 \$1,560.00 \$13,397.50 \$720.00 \$79,860.00 \$11,814.00 \$155,372.00
Seeger Weiss LLP Firm Ahdoot & Wolfson Ahdoot & Wolfson Baron & Budd, P.C.	Leslie Kramer (Paralegal) Total Task Category 6 Task C Timekeeper Stiner, Christopher (Partner) Wolfson, Tina (Partner) Benavidez, Ernest (Paralegal) Fernandes, David B. (Associate) Fernandes, David B. (Associate) Mann, Jonas (Associate) Royster, Shannon (Associate) Royster, Shannon (Associate) Smiley, Elizabeth (Associate) Tamburelli, Adam (Associate) Tamburelli, Adam (Associate) Tellis, Roland (Partner) Barnett, Clay (Partner)	\$295.00 ategory 7: Court Appearance Standard Hourly Rate \$850.00 \$895.00 \$250.00 \$600.00 \$675.00 \$600.00 \$600.00 \$625.00 \$575.00 \$600.00 \$675.00 \$600.00 \$675.00 \$600.00 \$675.00 \$600.00 \$675.00 \$600.00 \$675.00 \$600.00 \$61,100.00 \$1,100.00	\$275.00 Reduced Hourly Rate \$850.00 \$895.00 \$250.00 \$600.00 \$600.00 \$600.00 \$600.00 \$600.00 \$600.00 \$600.00 \$600.00 \$600.00 \$600.00 \$875.00 \$600.00 \$895.00 \$895.00	33.7 20393.5 Hours 14.8 32.5 23 6.6 185.1 1 2.6 8.9 23.3 1.2 133.1 13.2	\$9,941.50 \$14,514,307.00 Standard Hourly Lodestar \$12,580.00 \$29,087.50 \$5,750.00 \$3,960.00 \$124,942.50 \$600.00 \$1,560.00 \$5,562.50 \$13,397.50 \$720.00 \$89,842.50 \$11,814.00 \$190,960.00 \$4,950.00	\$9,267.50 \$13,071,208.50 Reduced Hourly Lodesta \$12,580.00 \$29,087.50 \$5,750.00 \$3,960.00 \$111,060.00 \$600.00 \$11,560.00 \$13,397.50 \$720.00 \$79,860.00 \$11,814.00 \$155,372.00 \$4,027.50
Seeger Weiss LLP Firm Ahdoot & Wolfson Ahdoot & Wolfson Baron & Budd, P.C. Baron & Budd,	Leslie Kramer (Paralegal) Total Task Category 6 Task C Timekeeper Stiner, Christopher (Partner) Wolfson, Tina (Partner) Benavidez, Ernest (Paralegal) Fernandes, David B. (Associate) Fernandes, David B. (Associate) Mann, Jonas (Associate) Royster, Shannon (Associate) Royster, Shannon (Associate) Smiley, Elizabeth (Associate) Tamburelli, Adam (Associate) Tamburelli, Adam (Associate) Tellis, Roland (Partner) Tellis, Roland (Partner) Barnett, Clay (Partner) Martin, Dylan (Associate)	\$295.00 ategory 7: Court Appearance Standard Hourly Rate \$850.00 \$895.00 \$250.00 \$600.00 \$600.00 \$600.00 \$600.00 \$600.00 \$625.00 \$600.00 \$675.00 \$600.00 \$675.00 \$600.00 \$675.00 \$600.00 \$675.00 \$600.00 \$675.00 \$600.00 \$675.00 \$600.00 \$675.00 \$600.00 \$675.00 \$600.00 \$675.00 \$600.00 \$675.00 \$600.0	\$275.00 Reduced Hourly Rate \$850.00 \$895.00 \$250.00 \$600.00 \$600.00 \$600.00 \$600.00 \$600.00 \$600.00 \$600.00 \$600.00 \$600.00 \$600.00 \$800.00	33.7 20393.5 Hours 14.8 32.5 23 6.6 185.1 1 2.6 8.9 23.3 1.2 133.1 13.2 173.6 4.5 1.2	\$9,941.50 \$14,514,307.00 Standard Hourly Lodestar \$12,580.00 \$29,087.50 \$5,750.00 \$3,960.00 \$124,942.50 \$600.00 \$1,560.00 \$5,562.50 \$13,397.50 \$720.00 \$89,842.50 \$11,814.00 \$190,960.00 \$4,950.00	\$9,267.50 \$13,071,208.50 Reduced Hourly Lodesta \$12,580.00 \$29,087.50 \$5,750.00 \$3,960.00 \$111,060.00 \$600.00 \$11,560.00 \$13,397.50 \$720.00 \$79,860.00 \$11,814.00 \$155,372.00 \$4,027.50 \$660.00
Seeger Weiss LLP Firm Ahdoot & Wolfson Ahdoot & Wolfson Baron & Budd, P.C. Beasley Allen Crow Methvin Portis & Miles, PC Beasley Allen Crow Methvin Portis & Miles, PC Beasley Allen Crow Methvin Portis & Miles, PC <td>Leslie Kramer (Paralegal) Total Task Category 6 Task C Timekeeper Stiner, Christopher (Partner) Wolfson, Tina (Partner) Benavidez, Ernest (Paralegal) Fernandes, David B. (Associate) Fernandes, David B. (Associate) Mann, Jonas (Associate) Mann, Jonas (Associate) Royster, Shannon (Associate) Royster, Shannon (Associate) Smiley, Elizabeth (Associate) Tamburelli, Adam (Associate) Tamburelli, Adam (Associate) Tellis, Roland (Partner) Tellis, Roland (Partner) Barnett, Clay (Partner) Martin, Dylan (Associate) Miles, Dee (Partner)</td> <td>\$295.00 ategory 7: Court Appearance \$4000000000000000000000000000000000000</td> <td>\$275.00 Reduced Hourly Rate \$850.00 \$895.00 \$250.00 \$600.00 \$600.00 \$600.00 \$600.00 \$600.00 \$600.00 \$600.00 \$600.00 \$600.00 \$600.00 \$600.00 \$600.00 \$600.00 \$600.00 \$600.00 \$575.00 \$600.00 \$600.00 \$600.00 \$575.00 \$600.00 \$895.00 \$895.00 \$895.00 \$895.00 \$895.00 \$895.00 \$895.00</td> <td>33.7 20393.5 Hours 14.8 32.5 23 6.6 185.1 1 2.6 8.9 23.3 1.2 133.1 13.2 173.6 4.5 1.2 52.8</td> <td>\$9,941.50 \$14,514,307.00 Standard Hourly Lodestar \$12,580.00 \$29,087.50 \$5,750.00 \$3,960.00 \$124,942.50 \$600.00 \$1,560.00 \$5,562.50 \$13,397.50 \$720.00 \$89,842.50 \$11,814.00 \$11,814.00 \$19,986.00 \$4,950.00 \$660.00 \$58,080.00</td> <td>\$9,267.50 \$13,071,208.50 Reduced Hourly Lodesta \$12,580.00 \$29,087.50 \$5,750.00 \$3,960.00 \$111,080.00 \$111,080.00 \$1,560.00 \$1,560.00 \$13,397.50 \$720.00 \$79,860.00 \$11,814.00 \$15,372.00 \$4,027.50 \$660.00 \$47,256.00</td>	Leslie Kramer (Paralegal) Total Task Category 6 Task C Timekeeper Stiner, Christopher (Partner) Wolfson, Tina (Partner) Benavidez, Ernest (Paralegal) Fernandes, David B. (Associate) Fernandes, David B. (Associate) Mann, Jonas (Associate) Mann, Jonas (Associate) Royster, Shannon (Associate) Royster, Shannon (Associate) Smiley, Elizabeth (Associate) Tamburelli, Adam (Associate) Tamburelli, Adam (Associate) Tellis, Roland (Partner) Tellis, Roland (Partner) Barnett, Clay (Partner) Martin, Dylan (Associate) Miles, Dee (Partner)	\$295.00 ategory 7: Court Appearance \$4000000000000000000000000000000000000	\$275.00 Reduced Hourly Rate \$850.00 \$895.00 \$250.00 \$600.00 \$600.00 \$600.00 \$600.00 \$600.00 \$600.00 \$600.00 \$600.00 \$600.00 \$600.00 \$600.00 \$600.00 \$600.00 \$600.00 \$600.00 \$575.00 \$600.00 \$600.00 \$600.00 \$575.00 \$600.00 \$895.00 \$895.00 \$895.00 \$895.00 \$895.00 \$895.00 \$895.00	33.7 20393.5 Hours 14.8 32.5 23 6.6 185.1 1 2.6 8.9 23.3 1.2 133.1 13.2 173.6 4.5 1.2 52.8	\$9,941.50 \$14,514,307.00 Standard Hourly Lodestar \$12,580.00 \$29,087.50 \$5,750.00 \$3,960.00 \$124,942.50 \$600.00 \$1,560.00 \$5,562.50 \$13,397.50 \$720.00 \$89,842.50 \$11,814.00 \$11,814.00 \$19,986.00 \$4,950.00 \$660.00 \$58,080.00	\$9,267.50 \$13,071,208.50 Reduced Hourly Lodesta \$12,580.00 \$29,087.50 \$5,750.00 \$3,960.00 \$111,080.00 \$111,080.00 \$1,560.00 \$1,560.00 \$13,397.50 \$720.00 \$79,860.00 \$11,814.00 \$15,372.00 \$4,027.50 \$660.00 \$47,256.00
Seeger Weiss LLP Firm Ahdoot & Wolfson Ahdoot & Wolfson Baron & Budd, P.C. Beasley Allen Crow Methvin Portis & Miles, PC	Leslie Kramer (Paralegal) Total Task Category 6 Task C Timekeeper Stiner, Christopher (Partner) Wolfson, Tina (Partner) Benavidez, Ernest (Paralegal) Fernandes, David B. (Associate) Fernandes, David B. (Associate) Mann, Jonas (Associate) Royster, Shannon (Associate) Royster, Shannon (Associate) Smiley, Elizabeth (Associate) Tamburelli, Adam (Associate) Tamburelli, Adam (Associate) Tellis, Roland (Partner) Tellis, Roland (Partner) Barnett, Clay (Partner) Martin, Dylan (Associate) Miles, Dee (Partner) Russell, Brenda (Paralegal)	\$295.00 ategory 7: Court Appearance \$80.00 \$895.00 \$250.00 \$600.00 \$600.00 \$600.00 \$600.00 \$600.00 \$600.00 \$675.00 \$600.00 \$675.00 \$600.00 \$575.00 \$600.00 \$575.00 \$500.00 \$1,100.00 \$1,100.00 \$250.00	\$275.00 Reduced Hourly Rate \$850.00 \$895.00 \$250.00 \$600.00 \$600.00 \$600.00 \$600.00 \$600.00 \$600.00 \$600.00 \$600.00 \$600.00 \$600.00 \$600.00 \$575.00 \$600.00 \$600.00 \$575.00 \$600.00 \$600.00 \$550.00 \$895.00 \$895.00 \$895.00 \$250.00	33.7 20393.5 Hours 14.8 32.5 23 6.6 185.1 1 2.6 8.9 23.3 1.2 133.1 13.2 173.6 4.5 1.2 52.8 0.6	\$9,941.50 \$14,514,307.00 Standard Hourly Lodestar \$12,580.00 \$29,087.50 \$5,750.00 \$3,960.00 \$124,942.50 \$600.00 \$1,560.20 \$13,397.50 \$720.00 \$89,842.50 \$11,814.00 \$190,960.00 \$4,950.00 \$660.00 \$55,080.00 \$150.00	\$9,267.50 \$13,071,208.50 Reduced Hourly Lodesta \$12,580.00 \$29,087.50 \$5,750.00 \$3,960.00 \$111,060.00 \$600.00 \$1,560.00 \$13,397.50 \$720.00 \$79,860.00 \$11,814.00 \$155,372.00 \$4,027.50 \$660.00 \$47,256.00 \$150.00
Seeger Weiss LLP Firm Ahdoot & Wolfson Ahdoot & Wolfson Ahdoot & Wolfson Baron & Budd, P.C. Baron & Budd, P	Leslie Kramer (Paralegal) Total Task Category 6 Task C Timekeeper Stiner, Christopher (Partner) Wolfson, Tina (Partner) Benavidez, Ernest (Paralegal) Fernandes, David B. (Associate) Fernandes, David B. (Associate) Mann, Jonas (Associate) Royster, Shannon (Associate) Royster, Shannon (Associate) Smiley, Elizabeth (Associate) Tamburelli, Adam (Associate) Tamburelli, Adam (Associate) Tellis, Roland (Partner) Tellis, Roland (Partner) Barnett, Clay (Partner) Martin, Dylan (Associate) Miles, Dee (Partner) Russell, Brenda (Paralegal) Williams, Mitch (Associate)	\$295.00 ategory 7: Court Appearance Standard Hourly Rate \$850.00 \$250.00 \$600.00 \$600.00 \$600.00 \$600.00 \$600.00 \$675.00 \$600.00 \$675.00 \$600.00 \$575.00 \$600.00 \$575.00 \$600.00 \$1,100.00 \$1,100.00 \$250.00 \$250.00	\$275.00 s and Preparation Reduced Hourly Rate \$850.00 \$895.00 \$250.00 \$600.00 \$600.00 \$600.00 \$600.00 \$600.00 \$600.00 \$600.00 \$600.00 \$600.00 \$600.00 \$600.00 \$575.00 \$600.00 \$600.00 \$600.00 \$895.00 \$895.00 \$895.00 \$895.00 \$250.00 \$250.00 \$600.00 \$600.00 \$600.00 \$895.00 \$800.00	33.7 20393.5 Hours 14.8 32.5 23 6.6 185.1 1 2.6 8.9 23.3 1.2 133.1 13.2 173.6 4.5 1.2 52.8 0.6 5.6	\$9,941.50 \$14,514,307.00 Standard Hourly Lodestar \$12,580.00 \$29,087.50 \$5,750.00 \$3,960.00 \$124,942.50 \$600.00 \$1,560.00 \$5,562.50 \$13,397.50 \$720.00 \$89,842.50 \$11,814.00 \$190,960.00 \$4,950.00 \$660.00 \$58,080.00 \$150.00 \$3,640.00	\$9,267.50 \$13,071,208.50 Reduced Hourly Lodesta \$12,580.00 \$29,087.50 \$5,750.00 \$3,960.00 \$111,060.00 \$600.00 \$1,560.00 \$1,560.00 \$13,397.50 \$720.00 \$79,860.00 \$11,814.00 \$155,372.00 \$4,027.50 \$660.00 \$47,256.00 \$150.00 \$3,360.00
Seeger Weiss LLP Firm Ahdoot & Wolfson Ahdoot & Wolfson Baron & Budd, P.C. Beasley Allen Crow Methvin Portis & Miles, PC Beasley Allen Crow	Leslie Kramer (Paralegal) Total Task Category 6 Task C Timekeeper Stiner, Christopher (Partner) Wolfson, Tina (Partner) Benavidez, Ernest (Paralegal) Fernandes, David B. (Associate) Fernandes, David B. (Associate) Mann, Jonas (Associate) Royster, Shannon (Associate) Royster, Shannon (Associate) Smiley, Elizabeth (Associate) Tamburelli, Adam (Associate) Tamburelli, Adam (Associate) Tamburelli, Adam (Associate) Tamburelli, Adam (Partner) Tellis, Roland (Partner) Barnett, Clay (Partner) Martin, Dylan (Associate) Miles, Dee (Partner) Russell, Brenda (Paralegal) Williams, Mitch (Associate) Davis, Anne (Partner)	\$295.00 ategory 7: Court Appearance Standard Hourly Rate \$850.00 \$250.00 \$600.00 \$600.00 \$600.00 \$600.00 \$600.00 \$625.00 \$600.00 \$675.00 \$600.00 \$675.00 \$600.00 \$575.00 \$600.00 \$575.00 \$695.00 \$1,100.00 \$1,100.00 \$250.00 \$650.00 \$895.00	\$275.00 s and Preparation Reduced Hourly Rate \$850.00 \$895.00 \$250.00 \$600.00 \$600.00 \$600.00 \$600.00 \$600.00 \$600.00 \$600.00 \$600.00 \$600.00 \$575.00 \$600.00 \$895.00 \$895.00 \$895.00 \$250.00	33.7 20393.5 Hours 14.8 32.5 23 6.6 185.1 1 2.6 8.9 23.3 1.2 133.1 13.2 173.6 4.5 1.2 52.8 0.6 5.6 1.3	\$9,941.50 \$14,514,307.00 Standard Hourly Lodestar \$12,580.00 \$29,087.50 \$5,750.00 \$3,960.00 \$124,942.50 \$600.00 \$1,560.00 \$5,562.50 \$13,397.50 \$720.00 \$89,842.50 \$11,814.00 \$190,960.00 \$4,950.00 \$4,950.00 \$4,950.00 \$5660.00 \$58,080.00 \$150.00 \$3,640.00 \$1,163.50	\$9,267.50 \$13,071,208.50 Reduced Hourly Lodesta \$12,580.00 \$29,087.50 \$5,750.00 \$3,960.00 \$111,060.00 \$600.00 \$1,560.00 \$1,560.00 \$13,397.50 \$720.00 \$79,860.00 \$11,814.00 \$155,372.00 \$4,027.50 \$660.00 \$47,256.00 \$47,256.00 \$150.00 \$3,360.00 \$1,163.50
Seeger Weiss LLP Firm Ahdoot & Wolfson Ahdoot & Wolfson Baron & Budd, P.C. Beasley Allen Crow Methvin Portis & Miles, PC Beasley Allen Crow Methvin Portis & Miles, PC <	Leslie Kramer (Paralegal) Total Task Category 6 Task C Timekeeper Stiner, Christopher (Partner) Wolfson, Tina (Partner) Benavidez, Ernest (Paralegal) Fernandes, David B. (Associate) Fernandes, David B. (Associate) Mann, Jonas (Associate) Royster, Shannon (Associate) Royster, Shannon (Associate) Smiley, Elizabeth (Associate) Tamburelli, Adam (Associate) Tamburelli, Adam (Associate) Tamburelli, Adam (Associate) Tallis, Roland (Partner) Tellis, Roland (Partner) Barnett, Clay (Partner) Martin, Dylan (Associate) Miles, Dee (Partner) Russell, Brenda (Paralegal) Williams, Mitch (Associate) Davis, Anne (Partner) Ornelas, Angelica (Associate)	\$295.00 ategory 7: Court Appearance Standard Hourly Rate \$850.00 \$895.00 \$250.00 \$600.00 \$600.00 \$600.00 \$600.00 \$675.00 \$600.00 \$675.00 \$675.00 \$675.00 \$675.00 \$675.00 \$675.00 \$675.00 \$655.00 \$1,100.00 \$250.00 \$1,100.00 \$250.00 \$650.00 \$895.00 \$895.00 \$676.00	\$275.00 Reduced Hourly Rate \$850.00 \$895.00 \$250.00 \$600.00 \$600.00 \$600.00 \$600.00 \$600.00 \$600.00 \$600.00 \$575.00 \$600.00 \$895.00 \$895.00 \$895.00 \$250.00 \$250.00 \$895.00 \$250.00 \$895.00 \$895.00 \$250.00 \$895.00 \$250.00 \$600.00 \$895.00 \$250.00 \$600.00 \$895.00 \$250.00 \$600.00 \$895.00 \$250.00 \$600.00 \$895.00 \$250.00 \$600.00 \$895.00 \$250.00 \$600.00 \$895.00 \$250.00 \$895.00 \$250.00 \$895.00 \$250.00 \$250.00 \$895.00 \$250.00 \$895.00 \$250.00 \$895.00 \$250.00 \$895.00 \$800.00	33.7 20393.5 Hours 14.8 32.5 23 6.6 185.1 1 2.6 8.9 23.3 1.2 133.1 13.2 173.6 4.5 1.2 52.8 0.6 5.6 1.3 26.2	\$9,941.50 \$14,514,307.00 Standard Hourly Lodestar \$12,580.00 \$29,087.50 \$5,750.00 \$3,960.00 \$124,942.50 \$600.00 \$1,560.00 \$5,562.50 \$13,397.50 \$720.00 \$89,842.50 \$11,814.00 \$19,9960.00 \$4,950.00 \$660.00 \$58,080.00 \$155.00 \$15.00 \$3,640.00 \$1,163.50 \$19,912.00	\$9,267.50 \$13,071,208.50 Reduced Hourly Lodesta \$12,580.00 \$29,087.50 \$5,750.00 \$3,960.00 \$111,060.00 \$600.00 \$1,560.00 \$13,397.50 \$720.00 \$79,860.00 \$11,814.00 \$115,372.00 \$4,027.50 \$660.00 \$47,256.00 \$45,00 \$15,00 \$3,360.00 \$1,163.50 \$15,720.00
Seeger Weiss LLP Firm Ahdoot & Wolfson Ahdoot & Wolfson Baron & Budd, P.C. Beasley Allen Crow Methvin Portis & Miles, PC Beasley Allen Crow Methvin Portis & Miles, PC Beasley Allen Crow Methvin Portis & Miles, PC Bleichmar Fonti & Auld LLP (PSC)	Leslie Kramer (Paralegal) Total Task Category 6 Task C Timekeeper Stiner, Christopher (Partner) Wolfson, Tina (Partner) Benavidez, Ernest (Paralegal) Fernandes, David B. (Associate) Fernandes, David B. (Associate) Mann, Jonas (Associate) Royster, Shannon (Associate) Royster, Shannon (Associate) Smiley, Elizabeth (Associate) Tamburelli, Adam (Associate) Tamburelli, Adam (Associate) Tamburelli, Adam (Associate) Tallis, Roland (Partner) Tellis, Roland (Partner) Barnett, Clay (Partner) Martin, Dylan (Associate) Miles, Dee (Partner) Russell, Brenda (Paralegal) Williams, Mitch (Associate) Davis, Anne (Partner) Ornelas, Angelica (Associate) Weaver, Lesley (Partner)	\$295.00 ategory 7: Court Appearance Standard Hourly Rate \$850.00 \$895.00 \$250.00 \$600.00 \$600.00 \$600.00 \$600.00 \$625.00 \$600.00 \$675.00 \$600.00 \$675.00 \$675.00 \$675.00 \$675.00 \$655.00 \$1,100.00 \$1,100.00 \$250.00 \$650.00 \$895.00 \$650.00 \$1,150.00	\$275.00 Reduced Hourly Rate \$850.00 \$895.00 \$250.00 \$600.00 \$600.00 \$600.00 \$600.00 \$600.00 \$600.00 \$600.00 \$575.00 \$600.00 \$895.00 \$800.00	33.7 20393.5 Hours 14.8 32.5 23 6.6 185.1 1 2.6 8.9 23.3 1.2 133.1 13.2 173.6 4.5 1.2 52.8 0.6 5.6 1.3 26.2 12.8	\$9,941.50 \$14,514,307.00 Standard Hourly Lodestar \$12,580.00 \$29,087.50 \$5,750.00 \$3,960.00 \$124,942.50 \$600.00 \$1,560.00 \$5,562.50 \$113,397.50 \$720.00 \$89,842.50 \$11,814.00 \$19,960.00 \$4,950.00 \$660.00 \$58,080.00 \$158,080.00 \$158,080.00 \$3,640.00 \$1,163.50 \$19,912.00 \$14,720.00	\$9,267.50 \$13,071,208.50 Reduced Hourly Lodesta \$12,580.00 \$29,087.50 \$5,750.00 \$3,960.00 \$111,060.00 \$600.00 \$1,560.00 \$13,397.50 \$720.00 \$79,860.00 \$11,814.00 \$115,372.00 \$4,027.50 \$660.00 \$47,256.00 \$47,256.00 \$15,0.00 \$3,360.00 \$1,163.50 \$15,720.00 \$11,456.00
Seeger Weiss LLP Firm Ahdoot & Wolfson Ahdoot & Wolfson Baron & Budd, P.C. Beasley Allen Crow Methvin Portis & Miles, PC Beasley Allen Crow Methvin Portis & Miles, PC <	Leslie Kramer (Paralegal) Total Task Category 6 Task C Timekeeper Stiner, Christopher (Partner) Wolfson, Tina (Partner) Benavidez, Ernest (Paralegal) Fernandes, David B. (Associate) Fernandes, David B. (Associate) Mann, Jonas (Associate) Royster, Shannon (Associate) Royster, Shannon (Associate) Smiley, Elizabeth (Associate) Tamburelli, Adam (Associate) Tamburelli, Adam (Associate) Tamburelli, Adam (Associate) Tallis, Roland (Partner) Tellis, Roland (Partner) Barnett, Clay (Partner) Martin, Dylan (Associate) Miles, Dee (Partner) Russell, Brenda (Paralegal) Williams, Mitch (Associate) Davis, Anne (Partner) Ornelas, Angelica (Associate)	\$295.00 ategory 7: Court Appearance Standard Hourly Rate \$850.00 \$895.00 \$250.00 \$600.00 \$600.00 \$600.00 \$600.00 \$675.00 \$600.00 \$675.00 \$675.00 \$675.00 \$675.00 \$675.00 \$675.00 \$675.00 \$655.00 \$1,100.00 \$250.00 \$1,100.00 \$250.00 \$650.00 \$895.00 \$895.00 \$676.00	\$275.00 Reduced Hourly Rate \$850.00 \$895.00 \$250.00 \$600.00 \$600.00 \$600.00 \$600.00 \$600.00 \$600.00 \$600.00 \$575.00 \$600.00 \$895.00 \$895.00 \$895.00 \$250.00 \$250.00 \$895.00 \$250.00 \$895.00 \$895.00 \$250.00 \$895.00 \$250.00 \$600.00 \$895.00 \$250.00 \$600.00 \$895.00 \$250.00 \$600.00 \$895.00 \$250.00 \$600.00 \$895.00 \$250.00 \$600.00 \$895.00 \$250.00 \$600.00 \$895.00 \$250.00 \$895.00 \$250.00 \$895.00 \$250.00 \$250.00 \$895.00 \$250.00 \$895.00 \$250.00 \$895.00 \$250.00 \$895.00 \$800.00	33.7 20393.5 Hours 14.8 32.5 23 6.6 185.1 1 2.6 8.9 23.3 1.2 133.1 13.2 173.6 4.5 1.2 52.8 0.6 5.6 1.3 26.2	\$9,941.50 \$14,514,307.00 Standard Hourly Lodestar \$12,580.00 \$29,087.50 \$5,750.00 \$3,960.00 \$124,942.50 \$600.00 \$1,560.00 \$5,562.50 \$13,397.50 \$720.00 \$89,842.50 \$11,814.00 \$19,9960.00 \$4,950.00 \$660.00 \$58,080.00 \$155.00 \$15.00 \$3,640.00 \$1,163.50 \$19,912.00	\$9,267.50 \$13,071,208.50 Reduced Hourly Lodesta \$12,580.00 \$29,087.50 \$5,750.00 \$3,960.00 \$111,060.00 \$600.00 \$1,560.00 \$1,560.00 \$13,397.50 \$720.00 \$79,860.00 \$11,814.00 \$115,372.00 \$4,027.50 \$660.00 \$47,256.00 \$47,256.00 \$47,256.00 \$45,360.00 \$47,256.00 \$45,27.00 \$45,27.000 \$45,27.00 \$45,27.000 \$45,27.000 \$45,270.00 \$45,2

Case 2:19-mI-02905-JAK-MRW Document 815-1 Filed 09/22/23 Exhibit A - Summary of Hours and Lodestar Organized by Task Codes

Firm	Timekeeper	Standard Hourly Rate	Reduced Hourly Rate	Hours	Standard Hourly Lodestar	Reduced Hourly Lodes
		Task 8: Experts/Consu			1	
Total Task Category 7					\$1,656,291.00	\$1,419,994.50
Robins Kaplan, LLP	Slaughter, Stacey P. (Partner)	\$1,095.00	\$895.00	41.3 1875	\$45,223.50	\$36,963.50
Robins Kaplan, LLP	Pacelli, Michael J. (Associate)	\$795.00	\$600.00	10	\$7,950.00	\$6,000.00
Robins Kaplan, LLP	Hurt, J. Austin (Of Counsel)	\$745.00	\$745.00	4.9	\$3,650.50	\$3,650.50
Robbins Geller Rudman and Dowd LLP	Sawyer, Maxwell (Associate)	\$475.00	\$475.00	0.6	\$285.00	\$285.00
Robbins Geller Rudman and Dowd LLP	Marenco, Ricardo (Associate)	\$540.00	\$540.00	1	\$540.00	\$540.00
Robbins Geller Rudman and Dowd LLP	Jensen, Rachel (Partner)	\$960.00	\$895.00	4.8	\$4,608.00	\$4,296.00
Robbins Geller Rudman and Dowd LLP	Hanson, Katina (Paralegal)	\$395.00	\$275.00	3.8	\$1,501.00	\$1,045.00
Robbins Geller Rudman and Dowd LLP	Geller, Paul (Partner)	\$1,375.00	\$895.00	0.1	\$137.50	\$89.50
Robbins Geller Rudman and Dowd LLP	Dearman, Mark (Partner)	\$1,070.00	\$895.00	33.4	\$35,738.00	\$29,893.00
Robbins Geller Rudman and Dowd LLP	Alperstein, Jason (Partner)	\$840.00	\$840.00	1	\$840.00	\$840.00
Pritzker Levine LLP	Levine, Jonathan (Partner)	\$1,100.00	\$895.00	32.8	\$36,080.00	\$29,356.00
Podhurst Orseck, P.A.	Weinshall, Matt (Partner)	\$755.00	\$755.00	2.7	\$2,038.50	\$2,038.50
Podhurst Orseck, P.A.	Prieto, Peter (Partner)	\$1,050.00	\$895.00	2.7	\$2,835.00	\$2,416.50
Podhurst Orseck, P.A.	Gravante, John (Partner)	\$755.00	\$755.00	3.5	\$2,642.50	\$2,642.50
Podhurst Orseck, P.A.	Del Riego, Alissa (Associate)	\$655.00	\$600.00	5.7	\$3,733.50	\$3,420.00
Lieff Cabraser Heimann & Bernstein, LLP	STELLINGS, DAVID (Partner)	\$1,230.00	\$895.00	200.3	\$246,369.00	\$179,268.50
Lieff Cabraser Heimann & Bernstein, LLP	NICOLAOU, JOHN (Partner)	\$745.00	\$745.00	195	\$145,275.00	\$145,275.00
Lieff Cabraser Heimann & Bernstein, LLP	NGUYEN, PHONG-CHAU (Partner)	\$790.00	\$790.00	64.7	\$51,113.00	\$51,113.00
Lieff Cabraser Heimann & Bernstein, LLP	MCBRIDE, KATHERINE (Partner)	\$675.00	\$675.00	57.1	\$38,542.50	\$38,542.50
Lieff Cabraser Heimann & Bernstein, LLP	MCBRIDE, KATHERINE (Associate)	\$675.00	\$600.00	93.1	\$62,842.50	\$55,860.00
Lieff Cabraser Heimann & Bernstein, LLP	KENFIELD-KELLEHER, MURIEL (Associate)	\$500.00	\$500.00	1.3	\$650.00	\$650.00
Lieff Cabraser Heimann & Bernstein, LLP	DESAI, NIMISH (Partner)	\$1,010.00	\$895.00	0.7	\$707.00	\$626.50
Lieff Cabraser Heimann & Bernstein, LLP	BROWN, AIDAN (Paralegal)	\$500.00	\$275.00	17.9	\$8,950.00	\$4,922.50
Lieff Cabraser Heimann & Bernstein, LLP	BALKOSKI, JANE (Paralegal)	\$360.00	\$275.00	6.1	\$2,196.00	\$1,677.50
Levi & Korsinksy, LLP	Rivas, Rosemary (Partner)	\$975.00	\$895.00	24.9	\$24,277,50	\$22,285.50
Levi & Korsinksy, LLP	Levi, Joseph (Partner)	\$1,050.00	\$895.00	22.9	\$24,045.00	\$20,495.50
Kessler Topaz Meltzer & Check, LLP	Troutner, Melissa (Partner)	\$950.00	\$895.00	8.4	\$7,980.00	\$7,518.00
Kessler Topaz Meltzer & Check, LLP	Port, Lisa Lamb (Associate)	\$740.00	\$600.00	1.9	\$1,406.00	\$1,140.00
Kessler Topaz Meltzer & Check, LLP	Meltzer, Joseph (Partner)	\$1,000.00	\$895.00	25.1	\$25,100.00	\$22,464.50
Kessler Topaz Meltzer & Check, LLP	McGinley, Lauren (Associate)	\$480.00	\$480.00	0.8	\$384.00	\$384.00
Kessler Topaz Meltzer & Check, LLP	Hemsley, Courtney (Paralegal)	\$320.00	\$275.00	1	\$320.00	\$275.00
Keller Rohrback L.L.P.	Wright, Emma (Paralegal)	\$595.00	\$275.00	0.8	\$476.00	\$220.00
Keller Rohrback L.L.P.	Tiezazu, Y. Tizzy (Paralegal)	\$305.00	\$275.00	0.2	\$61.00	\$55.00
Keller Rohrback L.L.P.	Spangler, Brian E. (Paralegal)	\$335.00	\$275.00	0.2	\$67.00	\$55.00
Keller Rohrback L.L.P.	Read, Sydney (Associate)	\$495.00	\$495.00	4.5	\$2,227.50	\$2,227.50
Keller Rohrback L.L.P.	Nealious, Bianca (Paralegal)	\$335.00	\$275.00	2.2	\$737.00	\$605.00
Keller Rohrback L.L.P.	Morowitz, Rachel (Associate)	\$525.00	\$525.00	32.8	\$17,220.00	\$17,220.00
Keller Rohrback L.L.P.	Mersing, Jacob (Paralegal)	\$420.00	\$275.00	3.5	\$1,470.00	\$962.50
Keller Rohrback L.L.P.	McDevitt, Ryan (Partner)	\$830.00	\$830.00	37.1	\$30,793.00	\$30,793.00
Keller Rohrback L.L.P.	Cappio, Gretchen (Partner)	\$1,095.00	\$895.00	40.3	\$44,128.50	\$36,068.50
Hellmuth & Johnson PLLC	Hagstrom, Richard (Partner)	\$895.00	\$895.00	3.2	\$2,864.00	\$2,864.00
Hellmuth & Johnson PLLC	Cashman, Michael (Partner)	\$895.00	\$895.00	25.3	\$22,643,50	\$22.643.50
Gibbs Law Group, LLP	Rivas, Rosemary (Partner)	\$905.00	\$895.00	10.3	\$9,321.50	\$9,218.50
Gibbs Law Group, LLP	Gibboney, Kyla (Associate)	\$605.00	\$600.00	2.6	\$1,573.00	\$1,560.00
Dicello Levitt & Casey LLC	Tangren, John (Partner)	\$1,210.00	\$895.00	8.5	\$10,285.00	\$7,607.50
Dicello Levitt & Casey LLC	Prom, Adam (Paralegal)	\$760.00	\$275.00	2	\$1,520.00	\$550.00
Dicello Levitt & Casey LLC	Levitt, Adam (Partner)	\$1,430.00	\$895.00	36.2	\$51,766.00	\$32.399.00
Dicello Levitt & Casey LLC	Ferri, Daniel (Partner)	\$930.00	\$895.00	4.3	\$4,773.00	\$3,848.50
asey Gerry Schenk Francavilla Blatt & Penfield LLP asey Gerry Schenk Francavilla Blatt & Penfield LLP	McBain, Catherine (Associate) Robinson, Jeremy (Partner)	\$950.00	\$895.00	2.4	\$353.50	\$353.50
asey Gerry Schenk Francavilla Blatt & Penfield LLP	Blatt, Gayle M. (Partner)	\$995.00 \$505.00	\$895.00 \$505.00	21 0.7	\$20,895.00 \$353.50	\$18,795.00 \$353.50

Case 2:19-mI-02905-JAK-MRW Document 815-1 Filed 09/22/23 Exhibit A - Summary of Hours and Ledestar Organized by Task Codes

Baron & Budd, P.C.	Royster, Shannon (Associate)	\$600.00	\$600.00	0.6	\$360.00	\$360.00
Baron & Budd, P.C.	Lichter, Jay Michael (Associate)	\$675.00	\$600.00	6.7	\$4,522.50	\$4,020.00
Baron & Budd, P.C.	Fernandes, David B. (Associate)	\$675.00	\$600.00	283	\$191,025.00	\$169,800.00
Baron & Budd, P.C.	Fernandes, David B. (Associate)	\$600.00	\$600.00	42.4	\$25,440.00	\$25,440.00
Baron & Budd, P.C.	Benavidez, Ernest (Paralegal)	\$250.00	\$250.00	25.2	\$6,300.00	\$6,300.00
Firm	Timekeeper	Standard Hourly Rate	Reduced Hourly Rate	Hours	Standard Hourly Lodestar	Reduced Hourly Lodesta
		Task Category 12: Settl	lement		<i></i>	<i></i>
	Total Task Category 11	ų. 30.00	ų. 20.00	16.6	\$13,574.50	\$13,574.50
Lieff Cabraser Heimann & Bernstein, LLP	NGUYEN, PHONG-CHAU (Partner)	\$790.00	\$790.00	4.6	\$3,634.00	\$3,634.00
Ahdoot & Wolfson	Wolfson, Tina (Partner)	\$895.00	\$895.00	2.5	\$2,237.50	\$2,237.50
Ahdoot & Wolfson	Stiner, Christopher (Partner)	\$250.00	\$250.00	6.1	\$5,185.00	\$200.00
Ahdoot & Wolfson	Loritsch, Windy (Paralegal)	\$250.00	\$250.00	0.2	\$200.00	\$170.00
Andoot & Wolfson Ahdoot & Wolfson	Kelston, Henry (Partner) King, Bradley (Partner)	\$895.00	\$895.00	0.2	\$2,148.00	\$2,148.00
Firm Ahdoot & Wolfson	Timekeeper	Standard Hourly Rate \$895.00	Reduced Hourly Rate \$895.00	2.4	Standard Hourly Lodestar \$2,148.00	Reduced Hourly Lodesta \$2,148.00
Fig	Timelow	Task Category 11: Ap		Harris	Oten devel Harmhalt a devel	Deduced House Lot
	Total Task Category 10	T / 0				
Firm	Timekeeper	Standard Hourly Rate	Reduced Hourly Rate	Hours	Standard Hourly Lodestar	Reduced Hourly Lodesta
		Task Category 10: Trial & P	Preparation			
	Total Task Category 9	1	<u> </u>			
FII III	Ттакеерег	Stanuaru Houriy Kate	Reduced Hourry Rate	nours	Stanuaru Houriy Louestar	Reduced Hourry Lodesta
Firm	Timekeeper	Standard Hourly Rate	Reduced Hourly Rate	Hours	Standard Hourly Lodestar	Reduced Hourly Lodesta
	Total Task Category 8	Task Category 9: Class Ce	artification	308.3	\$272,161.50	\$250,136.50
Seeger Weiss LLP	Christopher Ayers (Partner)	\$1,075.00	9092.00	4 308.3		
Lieff Cabraser Heimann & Bernstein, LLP	STELLINGS, DAVID (Partner)	\$1,230.00	\$895.00 \$895.00	18.4	\$22,632.00 \$4,300.00	\$16,468.00 \$3,580.00
Lieff Cabraser Heimann & Bernstein, LLP	SIDDIQI, NABILA (Paralegal)	\$470.00	\$275.00	0.4	\$188.00	\$110.00
Lieff Cabraser Heimann & Bernstein, LLP	NICOLAOU, JOHN (Partner)	\$745.00	\$745.00	58	\$43,210.00	\$43,210.00
Lieff Cabraser Heimann & Bernstein, LLP	NGUYEN, PHONG-CHAU (Partner)	\$790.00	\$790.00	6.9	\$5,451.00	\$5,451.00
Lieff Cabraser Heimann & Bernstein, LLP	MILORO, SCOTT (Staff Attorney/Contract)	\$525.00	\$415.00	6	\$3,150.00	\$2,490.00
Lieff Cabraser Heimann & Bernstein, LLP	MCBRIDE, KATHERINE (Partner)	\$675.00	\$675.00	2.6	\$1,755.00	\$1,755.00
Lieff Cabraser Heimann & Bernstein, LLP	MCBRIDE, KATHERINE (Associate)	\$675.00	\$600.00	9.7	\$6,547.50	\$5,820.00
Lieff Cabraser Heimann & Bernstein, LLP	LICHTMAN, JASON (Partner)	\$875.00	\$875.00	73	\$63,875.00	\$63,875.00
Lieff Cabraser Heimann & Bernstein, LLP	DESAI, NIMISH (Partner)	\$1,010.00	\$895.00	68.4	\$69,084.00	\$61,218.00
Lieff Cabraser Heimann & Bernstein, LLP	BERTRAM, ANNE (Paralegal)	\$360.00	\$275.00	0.3	\$108.00	\$82.50
Kessler Topaz Meltzer & Check, LLP	Troutner, Melissa (Partner)	\$950.00	\$895.00	9.8	\$9,310.00	\$8,771.00
Kessler Topaz Meltzer & Check, LLP	Meltzer, Joseph (Partner)	\$1,000.00	\$895.00	1	\$1,000.00	\$895.00
Kessler Topaz Meltzer & Check, LLP	Lesser, Natalie (Associate)	\$535.00	\$535.00	2.4	\$1,284.00	\$1,284.00
Kessler Topaz Meltzer & Check, LLP	Hemsley, Courtney (Paralegal)	\$320.00	\$275.00	1.3	\$416.00	\$357.50
Keller Rohrback L.L.P.	Sarko, Lynn (Partner)	\$1,320.00	\$895.00	0.7	\$924.00	\$626.50
Keller Rohrback L.L.P.	Nealious, Bianca (Paralegal)	\$335.00	\$275.00	0.3	\$100.50	\$82.50
Keller Rohrback L.L.P.	McDevitt, Ryan (Partner)	\$830.00	\$830.00	1	\$830.00	\$830.00
Casey Gerry Schenk Francavilla Blatt & Penfield LLP	Guerra, P. Camille (Partner)	\$815.00	\$815.00	2	\$1,630.00	\$1,630.00
Casey Gerry Schenk Francavilla Blatt & Penfield LLP	Davis, James (Associate)	\$475.00	\$475.00	3.6	\$1,710.00	\$1,710.00
Casey Gerry Schenk Francavilla Blatt & Penfield LLP		\$995.00	\$895.00	2.7	\$2,686.50	\$2,416.50
Carella Byrne Cecchi Olstein Brody & Agnello, P.C.	Bartlett, Caroline (Partner)	\$875.00	\$875.00	1.2	\$1,050.00	\$1,050.00
Bleichmar Fonti & Auld LLP (PSC)	Weaver, Lesley (Partner)	\$1,150.00	\$895.00	7.2	\$8,280.00	\$6,444.00
Bleichmar Fonti & Auld LLP (PSC)	Ornelas, Angelica (Associate)	\$760.00	\$600.00	4.2	\$3,192.00	\$2,520.00
Baron & Budd, P.C.	Tellis, Roland (Partner)	\$1,100.00	\$895.00	5.6	\$6,160.00	\$5,012.00
Baron & Budd, P.C.	Tellis, Roland (Partner)	\$895.00	\$895.00	2.5	\$2,237.50	\$2,237.50
Baron & Budd, P.C.	Tamburelli, Adam (Associate)	\$675.00	\$600.00	4.8	\$3,240.00	\$2,880.00
Baron & Budd, P.C.	Wolfson, Tina (Partner) Fernandes, David B. (Associate)	\$895.00 \$675.00	\$895.00 \$600.00	<u>3.9</u> 6.4	\$3,490.50 \$4,320.00	\$3,490.50 \$3,840.00

Case 2:19-mI-02905-JAK-MRW Document 815-1 Filed 09/22/23 Exhibit A - Summary of Hours and Lodestar Organized by Task Codes #.25520 Page 1D

Baron & Budd, P.C.	Rovster, Shannon (Associate)	\$625.00	\$600.00	49.6	\$31.000.00	\$29.760.00
Baron & Budd, P.C.	Sherman, Alex (Staff Attorney/Contract)	\$415.00	\$415.00	15.3	\$6,349.50	\$6.349.50
Baron & Budd, P.C.	Tamburelli, Adam (Associate)	\$600.00	\$600.00	11.5	\$6,900.00	\$6,900.00
Baron & Budd, P.C.	Tamburelli, Adam (Associate)	\$675.00	\$600.00	160.7	\$108,472.50	\$96,420.00
Baron & Budd, P.C.	Tellis, Roland (Partner)	\$895.00	\$895.00	14.1	\$12,619.50	\$12,619.50
Baron & Budd, P.C.	Tellis, Roland (Partner)	\$1,100.00	\$895.00	211.6	\$232.760.00	\$189.382.00
Bleichmar Fonti & Auld LLP (PSC)	Ornelas, Angelica (Associate)	\$760.00	\$600.00	0.1	\$76.00	\$60.00
Keller Rohrback L.L.P.	Cappio, Gretchen (Partner)	\$1,095.00	\$895.00	0.2	\$219.00	\$179.00
Keller Rohrback L.L.P.	McDevitt, Ryan (Partner)	\$830.00	\$830.00	1.9	\$1,577.00	\$1,577.00
Keller Rohrback L.L.P.	Read, Sydney (Associate)	\$495.00	\$495.00	1.1	\$544.50	\$544.50
Keller Rohrback L.L.P.	Tiezazu, Y. Tizzy (Paralegal)	\$305.00	\$275.00	0.1	\$30.50	\$27.50
Keller Rohrback L.L.P.	Verdugo, Gabe E. (Associate)	\$630.00	\$600.00	0.2	\$126.00	\$120.00
Kessler Topaz Meltzer & Check, LLP	Lamb Port, Lisa (Associate)	\$740.00	\$600.00	3	\$2,220.00	\$1,800.00
Kessler Topaz Meltzer & Check, LLP	Lesser, Natalie (Associate)	\$535.00	\$535.00	0.3	\$160.50	\$160.50
Kessler Topaz Meltzer & Check, LLP	Maro, James (Partner)	\$950.00	\$895.00	0.2	\$190.00	\$179.00
Kessler Topaz Meltzer & Check, LLP	Yeates, Melissa (Partner)	\$950.00	\$895.00	3.6	\$3,420.00	\$3,222.00
Lieff Cabraser Heimann & Bernstein, LLP	BROWN, AIDAN (Paralegal)	\$500.00	\$275.00	1.3	\$650.00	\$357.50
Lieff Cabraser Heimann & Bernstein, LLP	DESAI, NIMISH (Partner)	\$1,010.00	\$895.00	19.2	\$19,392.00	\$17,184.00
Lieff Cabraser Heimann & Bernstein, LLP	KENFIELD-KELLEHER, MURIEL (Associate)	\$500.00	\$500.00	29.7	\$14,850.00	\$14,850.00
Lieff Cabraser Heimann & Bernstein, LLP	MCBRIDE, KATHERINE (Associate)	\$675.00	\$600.00	35.7	\$24,097.50	\$21,420.00
Lieff Cabraser Heimann & Bernstein, LLP	MCBRIDE, KATHERINE (Partner)	\$675.00	\$675.00	134.8	\$90,990.00	\$90,990.00
Lieff Cabraser Heimann & Bernstein, LLP	NGUYEN, PHONG-CHAU (Partner)	\$790.00	\$790.00	156	\$123,240.00	\$123,240.00
Lieff Cabraser Heimann & Bernstein, LLP	NICOLAOU, JOHN (Partner)	\$745.00	\$745.00	103.9	\$77,405.50	\$77,405.50
Lieff Cabraser Heimann & Bernstein, LLP	STELLINGS, DAVID (Partner)	\$1,230.00	\$895.00	447.8	\$550,794.00	\$400,781.00
Podhurst Orseck, P.A.	Gravante, John (Partner)	\$755.00	\$755.00	7	\$5,285.00	\$5,285.00
Podhurst Orseck, P.A.	lliana Yarzabal (Paralegal)	\$345.00	\$275.00	2	\$690.00	\$550.00
Podhurst Orseck, P.A.	Prieto, Peter (Partner)	\$1,050.00	\$895.00	1.5	\$1,575.00	\$1,342.50
Podhurst Orseck, P.A.	Weinshall, Matt (Partner)	\$755.00	\$755.00	1.5	\$1,132.50	\$1,132.50
Podhurst Orseck, P.A.	Yarzabal, Iliana (Paralegal)	\$345.00	\$275.00	0.2	\$69.00	\$55.00
	Total Task Category 12			1772	\$1,544,483.00	\$1,309,813.50
	Ta	ask Category 13: Miscellaned	ous (describe)			
Firm	Timekeeper	Standard Hourly Rate	Reduced Hourly Rate	Hours	Standard Hourly Lodestar	Reduced Hourly Lodes
	Total Task Category 13	1				
	Grand Totals			69602.5	\$43,214,303.00	\$38,644,811.50

Case 2:19-ml-02905-JAK-MRW Document 815-1 Filed 09/22/23 Page 34 of 302 Page ID #:25529

EXHIBIT B

Case 2:19-mI-02905-JAK-MRW Document 815-1 Filed 09/22/23 Page 35 of 302 Page ID

					Total Hours Spent by		
Firm	Timekeeper	Standard Hourly Rate	Adjusted Hourly Rate	Task Category	Task	Standard Hourly Lodestar	Reduced Hourly Lodestar
Ahdoot & Wolfson	Ahdoot, Robert (Partner)	\$895.00	\$895.00	2 - Investigations and Factual Research	8.5	\$7,607.50	\$7,607.50
				3 - Case Management and Litigation Strategy	3.6	\$3,222.00	\$3,222.00
				6 - Pleadings, Briefs and Legal Research	5.2	\$4,654.00	\$4,654.00
					17.3	\$15,483.50	\$15,483.50
Ahdoot & Wolfson	Benson, Samantha (Paralegal)	\$250.00	\$250.00	3 - Case Management and Litigation Strategy	8.3	\$2,075.00	\$2,075.00
				4 - Discovery	0.4	\$100.00	\$100.00
					8.7	\$2,175.00	\$2,175.00
Ahdoot & Wolfson	Brashear, Amber (Paralegal)	\$250.00	\$250.00	3 - Case Management and Litigation Strategy	0.3	\$75.00	\$75.00
					0.3	\$75.00	\$75.00
Ahdoot & Wolfson	Bui, Michelle (Paralegal)	\$250.00	\$250.00	3 - Case Management and Litigation Strategy	0.3	\$75.00	\$75.00
				4 - Discovery	0.7	\$175.00	\$175.00
					1	\$250.00	\$250.00
Ahdoot & Wolfson	Cabrera, Kathryn (Paralegal)	\$250.00	\$250.00	3 - Case Management and Litigation Strategy	0.5	\$125.00	\$125.00
				6 - Pleadings, Briefs and Legal Research	1.4	\$350.00	\$350.00
					1.9	\$475.00	\$475.00
Ahdoot & Wolfson	DeOnna, Chloe (Associate)	\$500.00	\$500.00	6 - Pleadings, Briefs and Legal Research	37.8	\$18,900.00	\$18,900.00
					37.8	\$18,900.00	\$18,900.00
Ahdoot & Wolfson	DiLeggi, Dawn (Paralegal)	\$250.00	\$250.00	3 - Case Management and Litigation Strategy	4.7	\$1,175.00	\$1,175.00
					4.7	\$1,175.00	\$1,175.00
Ahdoot & Wolfson	Everett, Jakarah (Associate)	\$500.00	\$500.00	6 - Pleadings, Briefs and Legal Research	13.4	\$6,700.00	\$6,700.00
				b Thodalligo, Bholo and Eogar Roboaron	13.4	\$6,700.00	\$6,700.00
Ahdoot & Wolfson	Fabian, Jessielle (Paralegal)	\$250.00	\$250.00	3 - Case Management and Litigation Strategy	3.9	\$975.00	\$975.00
				5 Oase Management and Engatori Orategy	3.9	\$975.00	\$975.00
Ahdoot & Wolfson	Glezakos, Ruhandy (Associate)	\$450.00	\$450.00	6 - Pleadings, Briefs and Legal Research	17.5	\$7,875.00	\$7,875.00
				0 - Fleadings, bliefs and Legal Research	17.5	\$7,875.00	\$7,875.00
Ahdoot & Wolfson	Kelston, Henry (Partner)	\$895.00	\$895.00		20.7		
				6 - Pleadings, Briefs and Legal Research		\$18,526.50	\$18,526.50
				11 - Appeal	2.4	\$2,148.00	\$2,148.00
Ahdoot & Wolfson	King, Bradley (Partner)	\$850.00	\$850.00		23.1	\$20,674.50	\$20,674.50
		<i>\\</i>	000.00	2 - Investigations and Factual Research	28	\$23,800.00	\$23,800.00
				3 - Case Management and Litigation Strategy	13.1	\$11,135.00	\$11,135.00
				4 - Discovery	0.4	\$340.00	\$340.00
				6 - Pleadings, Briefs and Legal Research	82.8	\$70,380.00	\$70,380.00
				11 - Appeal	0.2	\$170.00	\$170.00
	Levitech Winds (Develope)	\$250.00	\$250.00		124.5	\$105,825.00	\$105,825.00
Ahdoot & Wolfson	Loritsch, Windy (Paralegal)	\$250.00	\$250.00	3 - Case Management and Litigation Strategy	24.3	\$6,075.00	\$6,075.00
				4 - Discovery	0.6	\$150.00	\$150.00
				11 - Appeal	0.8	\$200.00	\$200.00
					25.7	\$6,425.00	\$6,425.00
Ahdoot & Wolfson	Lowe, Laura (Paralegal)	\$250.00	\$250.00	3 - Case Management and Litigation Strategy	5.2	\$1,300.00	\$1,300.00
				4 - Discovery	0.9	\$225.00	\$225.00
					6.1	\$1,525.00	\$1,525.00
Ahdoot & Wolfson	Maya, Theodore (Partner)	\$895.00	\$895.00	2 - Investigations and Factual Research	10.1	\$9,039.50	\$9,039.50

Case 2:19-mI-02905-JAK-MRW Document 815-1 Filed 09/22/23 Page 36 of 302 Page ID

Firm	Timekeeper	Standard Hourly Rate	Adjusted Hourly Rate	Task Category	Total Hours Spent by Task	Standard Hourly Lodestar	Reduced Hourly Lodestar
	Тіпексереі	Standard Houriy Kate	Aujusted Hourry Nate	3 - Case Management and Litigation Strategy	1.1	\$984.50	\$984.50
				4 - Discovery	0.9	\$805.50	\$805.50
				6 - Pleadings, Briefs and Legal Research	10.6	\$9,487.00	\$9,487.00
				o - Fleadings, bliers and Legar Research	22.7	\$20,316.50	\$20,316.50
Andoot & Wolfson	McAuley, Sean (Paralegal)	\$250.00	\$250.00	2 - Investigations and Factual Research	56.4	\$14,100.00	\$14,100.00
					56.4	\$14,100.00	\$14,100.00
Ahdoot & Wolfson	Stiner, Christopher (Partner)	\$850.00	\$850.00	3 - Case Management and Litigation Strategy	16.3	\$13,855.00	\$13,855.00
				4 - Discovery	39.9	\$33,915.00	\$33,915.00
				5 - Document Review	0.7	\$595.00	\$595.00
				6 - Pleadings, Briefs and Legal Research	132.4	\$112,540.00	\$112,540.00
				7 - Court Appearances and Preparation	14.8	\$12,580.00	\$12,580.00
				11 - Appeal	6.1	\$5,185.00	\$5,185.00
hdoot & Wolfson	Unal, Sarper (Associate)	\$550.00	\$550.00		210.2	\$178,670.00	\$178,670.00
		\$350.00	\$350.00	5 - Document Review	175.7	\$96,635.00	\$96,635.00
				6 - Pleadings, Briefs and Legal Research	11.3	\$6,215.00	\$6,215.00
					187	\$102,850.00	\$102,850.00
hdoot & Wolfson	Wolfson, Tina (Partner)	\$895.00	\$895.00	2 - Investigations and Factual Research	43.6	\$39,022.00	\$39,022.00
				3 - Case Management and Litigation Strategy	19.5	\$17,452.50	\$17,452.50
				4 - Discovery	10.9	\$9,755.50	\$9,755.50
				5 - Document Review	0.3	\$268.50	\$268.50
				6 - Pleadings, Briefs and Legal Research	73.1	\$65,424.50	\$65,424.50
				7 - Court Appearances and Preparation	32.5	\$29,087.50	\$29,087.50
				8 - Experts/Consultants	3.9	\$3,490.50	\$3,490.50
				11 - Appeal	2.5	\$2,237.50	\$2,237.50
					186.3	\$166,738.50	\$166,738.50
aron & Budd, P.C.	Allen, Molly Goza (Staff Attorney/Contract)	\$415.00	\$415.00	3 - Case Management and Litigation Strategy	21.9	\$9,088.50	\$9,088.50
				4 - Discovery	0.8	\$332.00	\$332.00
				5 - Document Review	262	\$108,730.00	\$108,730.00
					284.7	\$118,150.50	\$118,150.50
aron & Budd, P.C.	Baird, Joseph (Staff Attorney/Contract)	\$415.00	\$415.00	5 - Document Review	119.5	\$49,592.50	\$49,592.50
					119.5	\$49,592.50	\$49,592.50
aron & Budd, P.C.	Benavidez, Ernest (Paralegal)	\$250.00	\$250.00	1 - Lead Counsel Duties	147.2	\$36,800.00	\$36,800.00
				2 - Investigations and Factual Research	12.9	\$3,225.00	\$3,225.00
				3 - Case Management and Litigation Strategy	211.1	\$52,775.00	\$52,775.00
				5 - Document Review	65.9	\$16,475.00	\$16.475.00
				6 - Pleadings, Briefs and Legal Research	198	\$49,500.00	\$49,500.00
				7 - Court Appearances and Preparation	23	\$5,750.00	\$5,750.00
				12 - Settlement	25.2	\$6,300.00	\$6,300.00
				12 Gentement	683.3	\$170,825.00	\$170,825.00
					003.3	\$170,020.00	\$170,025.00
Baron & Budd, P.C.	Brown, Aaron (Staff Attorney/Contract)	\$415.00	\$415.00	5 - Document Review	101	\$70 26E 00	\$70.265.00
Baron & Budd, P.C.	Brown, Aaron (Staff Attorney/Contract)	\$415.00	\$415.00	5 - Document Review 6 - Pleadings, Briefs and Legal Research	191 47	\$79,265.00	\$79,265.00 \$19,505.00

Case 2:19-mI-02905-JAK-MRW Document 815-1 Filed 09/22/23 Page 37 of 302 Page ID

Firm	Timekeeper	Standard Hourly Rate	Adjusted Hourly Rate	Task Category	Total Hours Spent by Task	Standard Hourly Lodestar	Reduced Hourly Lodestar
Baron & Budd, P.C.	Brown, Angela (Staff Attorney/Contract)	\$415.00	\$415.00	5 - Document Review	37.8	\$15,687.00	\$15,687.00
					37.8	\$15,687.00	\$15,687.00
Baron & Budd, P.C.	Cluff, Sterling (Associate)	\$675.00	\$600.00	5 - Document Review	3.2	\$2,160.00	\$1,920.00
				6 - Pleadings, Briefs and Legal Research	5.2	\$3,510.00	\$3,120.00
					8.4	\$5,670.00	\$5,040.00
Baron & Budd, P.C.	Darche, Benjamin (Staff Attorney/Contract)	\$415.00	\$415.00	3 - Case Management and Litigation Strategy	8	\$3,320.00	\$3,320.00
				5 - Document Review	216	\$89,640.00	\$89,640.00
					224	\$92,960.00	\$92,960.00
Baron & Budd, P.C.	Fernandes, David B. (Associate)	\$600.00	\$600.00	1 - Lead Counsel Duties	5.3	\$3,180.00	\$3,180.00
				3 - Case Management and Litigation Strategy	45	\$27,000.00	\$27,000.00
				4 - Discovery 5 - Document Review	2.7	\$44,460.00	\$44,460.00
				6 - Pleadings, Briefs and Legal Research	19.7	\$11,820.00	\$11,820.00
				7 - Court Appearances and Preparation	6.6	\$3,960.00	\$3,960.00
				12 - Settlement	42.4	\$25,440.00	\$25,440.00
Baron & Budd, P.C.	Fernandes, David B. (Associate)	\$675.00	\$600.00		195.8	\$117,480.00	\$117,480.00
Baron & Budd, P.C.	remanues, David D. (Associate)	4073.00	\$000.00	1 - Lead Counsel Duties	59.7	\$40,297.50	\$35,820.00
				2 - Investigations and Factual Research	24.8	\$16,740.00	\$14,880.00
				3 - Case Management and Litigation Strategy	944.7	\$637,672.50	\$566,820.00
				4 - Discovery	692	\$467,100.00	\$415,200.00
				5 - Document Review	276.3	\$186,502.50	\$165,780.00
				6 - Pleadings, Briefs and Legal Research	1507.9	\$1,017,832.50	\$904,740.00
				7 - Court Appearances and Preparation	185.1	\$124,942.50	\$111,060.00
				8 - Experts/Consultants	6.4	\$4,320.00	\$3,840.00
				12 - Settlement	283	\$191,025.00	\$169,800.00
					3979.9	\$2,686,432.50	\$2,387,940.00
Baron & Budd, P.C.	Franklin-Robinson, LaKenya (Staff Attorney/Con	ntrac \$415.00	\$415.00	3 - Case Management and Litigation Strategy	7	\$2,905.00	\$2,905.00
					7	\$2,905.00	\$2,905.00
Baron & Budd, P.C.	Heilman, Joe (Staff Attorney/Contract)	\$415.00	\$415.00	3 - Case Management and Litigation Strategy	98.1	\$40,711.50	\$40,711.50
				5 - Document Review	147.3	\$61,129.50	\$61,129.50
					245.4	\$101,841.00	\$101,841.00
Baron & Budd, P.C.	Kent, Joseph (Staff Attorney/Contract)	\$415.00	\$415.00	4 - Discovery	16	\$6,640.00	\$6,640.00
				5 - Document Review	1089	\$451,935.00	\$451,935.00
					1105	\$458,575.00	\$458,575.00
Baron & Budd, P.C.	Korff, Lydia (Staff Attorney/Contract)	\$415.00	\$415.00	5 - Document Review	120.8	\$50,132.00	\$50,132.00
					120.8	\$50,132.00	\$50,132.00
Baron & Budd, P.C.	Lawson, Melanie (Staff Attorney/Contract)	\$415.00	\$415.00	5 - Document Review	184.7	\$76,650.50	\$76,650.50
					184.7	\$76,650.50	\$76,650.50
Baron & Budd, P.C.	Lichter, Jay Michael (Associate)	\$600.00	\$600.00	3 - Case Management and Litigation Strategy	20.3	\$12,180.00	\$12,180.00
					20.3	\$12,180.00	\$12,180.00
Baron & Budd, P.C.	Lichter, Jay Michael (Associate)	\$675.00	\$600.00	12 - Settlement	6.7	\$4,522.50	\$4,020.00
					6.7	\$4,522.50	\$4,020.00

Case 2:19-mI-02905-JAK-MRW Document 815-1 Filed 09/22/23 Page 38 of 302 Page ID

					Total Hours Spent by		
Firm Baron & Budd, P.C.	Timekeeper Lipinski, Jeffrey (Staff Attorney/Contract)	Standard Hourly Rate \$415.00	Adjusted Hourly Rate \$415.00	Task Category	Task	Standard Hourly Lodestar	Reduced Hourly Lodestar
Baron & Budd, P.C.	Lipinski, Jenrey (Stan Attorney/Contract)	\$415.00	\$415.00	3 - Case Management and Litigation Strategy	3.8	\$1,577.00	\$1,577.00
				5 - Document Review	275.2	\$114,208.00	\$114,208.00
					279	\$115,785.00	\$115,785.00
Baron & Budd, P.C.	Mann, Jonas (Associate)	\$600.00	\$600.00	2 - Investigations and Factual Research	40.7	\$24,420.00	\$24,420.00
				3 - Case Management and Litigation Strategy	89.3	\$53,580.00	\$53,580.00
				4 - Discovery	88.4	\$53,040.00	\$53,040.00
				5 - Document Review	17	\$10,200.00	\$10,200.00
				6 - Pleadings, Briefs and Legal Research	125.2	\$75,120.00	\$75,120.00
				7 - Court Appearances and Preparation	1	\$600.00	\$600.00
					361.6	\$216,960.00	\$216,960.00
Baron & Budd, P.C.	McDonald, Paul (Staff Attorney/Contract)	\$415.00	\$415.00	5 - Document Review	304	\$126,160.00	\$126,160.00
					304	\$126,160.00	\$126,160.00
Baron & Budd, P.C.	Neal, Ravyn (Staff Attorney/Contract)	\$415.00	\$415.00	3 - Case Management and Litigation Strategy	8	\$3,320.00	\$3,320.00
				5 - Document Review	1668.8	\$692,552.00	\$692,552.00
					1676.8	\$695,872.00	\$695,872.00
Baron & Budd, P.C.	Oeffner, Jessica (Staff Attorney/Contract)	\$415.00	\$415.00	3 - Case Management and Litigation Strategy	49.8	\$20,667.00	\$20,667.00
				4 - Discovery	2.8	\$1,162.00	\$1,162.00
					236	\$97,940.00	
				5 - Document Review			\$97,940.00
Baron & Budd, P.C.	Oettinger, Daniel (Staff Attorney/Contract)	\$415.00	\$415.00		288.6	\$119,769.00	\$119,769.00
balon d budd, 1.0.		\$410.00	φ+10.00	5 - Document Review	824	\$341,960.00	\$341,960.00
				6 - Pleadings, Briefs and Legal Research	8	\$3,320.00	\$3,320.00
	Descend Mission (Staff Attenness(Contract))	\$445.00	¢445.00		832	\$345,280.00	\$345,280.00
Baron & Budd, P.C.	Persand, Vivian (Staff Attorney/Contract)	\$415.00	\$415.00	5 - Document Review	375.3	\$155,749.50	\$155,749.50
					375.3	\$155,749.50	\$155,749.50
Baron & Budd, P.C.	Rabess, Clement (Staff Attorney/Contract)	\$415.00	\$415.00	5 - Document Review	3248	\$1,347,920.00	\$1,347,920.00
				6 - Pleadings, Briefs and Legal Research	32	\$13,280.00	\$13,280.00
					3280	\$1,361,200.00	\$1,361,200.00
Baron & Budd, P.C.	Robelot, Ryan A, (Staff Attorney/Contract)	\$415.00	\$415.00	5 - Document Review	142.1	\$58,971.50	\$58,971.50
					142.1	\$58,971.50	\$58,971.50
Baron & Budd, P.C.	Royster, Shannon (Associate)	\$600.00	\$600.00	3 - Case Management and Litigation Strategy	22.9	\$13,740.00	\$13,740.00
				4 - Discovery	142.5	\$85,500.00	\$85,500.00
				5 - Document Review	0.3	\$180.00	\$180.00
				6 - Pleadings, Briefs and Legal Research	15.1	\$9,060.00	\$9,060.00
				7 - Court Appearances and Preparation	2.6	\$1,560.00	\$1,560.00
				12 - Settlement	0.6	\$360.00	\$360.00
					184	\$110,400.00	\$110,400.00
Baron & Budd, P.C.	Royster, Shannon (Associate)	\$625.00	\$600.00	1 - Lead Counsel Duties	25.1	\$15,687.50	\$15,060.00
				2 - Investigations and Factual Research	5.5	\$3,437.50	\$3,300.00
				3 - Case Management and Litigation Strategy	63.5	\$39,687.50	\$3,300.00
					88.2		
				4 - Discovery		\$55,125.00	\$52,920.00
				5 - Document Review	83.2	\$52,000.00	\$49,920.00

Case 2:19-mI-02905-JAK-MRW Document 815-1 Filed 09/22/23 Page 39 of 302 Page ID

					Total Hours		
Firm	Timekeeper	Standard Hourly Rate	Adjusted Hourly Rate	Task Category	Spent by Task	Standard Hourly Lodestar	Reduced Hourly Lodestar
				7 - Court Appearances and Preparation	8.9	\$5,562.50	\$5,340.00
				12 - Settlement	49.6	\$31,000.00	\$29,760.00
					911.6	\$569,750.00	\$546,960.00
Baron & Budd, P.C.	Salazar, Erika (Staff Attorney/Contract)	\$415.00	\$415.00	5 - Document Review	296	\$122,840.00	\$122,840.00
					296	\$122,840.00	\$122,840.00
Baron & Budd, P.C.	Shaffin, Ori (Staff Attorney/Contract)	\$415.00	\$415.00	3 - Case Management and Litigation Strategy	5.6	\$2,324.00	\$2,324.00
				5 - Document Review	286.7	\$118,980.50	\$118,980.50
					292.3	\$121,304.50	\$121,304.50
Baron & Budd, P.C.	Sherman, Alex (Staff Attorney/Contract)	\$415.00	\$415.00	12 - Settlement	15.3	\$6,349.50	\$6,349.50
					15.3	\$6,349.50	\$6,349.50
Baron & Budd, P.C.	Smiley, Elizabeth (Associate)	\$575.00	\$575.00	1 - Lead Counsel Duties	0.3	\$172.50	\$172.50
				3 - Case Management and Litigation Strategy	2.6	\$1,495.00	\$1,495.00
				4 - Discovery	15	\$8,625.00	\$8,625.00
				5 - Document Review	4.1	\$2,357,50	\$2,357.50
				6 - Pleadings, Briefs and Legal Research	156.5	\$89,987.50	\$89,987.50
				7 - Court Appearances and Preparation	23.3	\$13,397.50	\$13,397.50
				r - court Appearances and r reparation	201.8	\$116,035.00	\$116,035.00
Baron & Budd, P.C.	Son, David (Staff Attorney/Contract)	\$415.00	\$415.00	5 - Document Review	1168	\$484,720.00	\$484,720.00
			• • • •	5 - Document Review	1168	\$484,720.00	\$484,720.00
Baron & Budd, P.C.	Tamburelli, Adam (Associate)	\$600.00	\$600.00				
				1 - Lead Counsel Duties	4	\$2,400.00	\$2,400.00
				3 - Case Management and Litigation Strategy	43.6	\$26,160.00	\$26,160.00
				4 - Discovery	21.1	\$12,660.00	\$12,660.00
				5 - Document Review	3.6	\$2,160.00	\$2,160.00
				6 - Pleadings, Briefs and Legal Research	18.3	\$10,980.00	\$10,980.00
				7 - Court Appearances and Preparation	1.2	\$720.00	\$720.00
				12 - Settlement	11.5	\$6,900.00	\$6,900.00
Baron & Budd, P.C.		\$675.00	\$600.00		103.3	\$61,980.00	\$61,980.00
Baron & Budd, P.C.	Tamburelli, Adam (Associate)	\$675.00	\$600.00	1 - Lead Counsel Duties	58	\$39,150.00	\$34,800.00
				2 - Investigations and Factual Research	14.4	\$9,720.00	\$8,640.00
				3 - Case Management and Litigation Strategy	858.2	\$579,285.00	\$514,920.00
				4 - Discovery	996.8	\$672,840.00	\$598,080.00
				5 - Document Review	221.6	\$149,580.00	\$132,960.00
				6 - Pleadings, Briefs and Legal Research	2100.7	\$1,417,972.50	\$1,260,420.00
				7 - Court Appearances and Preparation	133.1	\$89,842.50	\$79,860.00
				8 - Experts/Consultants	4.8	\$3,240.00	\$2,880.00
				12 - Settlement	160.7	\$108,472.50	\$96,420.00
					4548.3	\$3,070,102.50	\$2,728,980.00
Baron & Budd, P.C.	Tellis, Roland (Partner)	\$895.00	\$895.00	3 - Case Management and Litigation Strategy	7.4	\$6,623.00	\$6,623.00
				6 - Pleadings, Briefs and Legal Research	7	\$6,265.00	\$6,265.00
				7 - Court Appearances and Preparation	13.2	\$11,814.00	\$11,814.00
				8 - Experts/Consultants	2.5	\$2,237.50	\$2,237.50
				12 - Settlement	14.1	\$12,619.50	\$12,619.50

Case 2:19-mI-02905-JAK-MRW Document 815-1 Filed 09/22/23 Page 40 of 302 Page ID

Firm	Timekeeper	Standard Hourly Rate	Adjusted Hourly Rate	Task Category	Total Hours Spent by Task	Standard Hourly Lodestar	Reduced Hourly Lodestar
r	Тіпекеереі	Standard Houriy Kate	Aujusted Hourry Kate	Task Category	44.2	\$39,559.00	\$39,559.00
Baron & Budd, P.C.	Tellis, Roland (Partner)	\$1,100.00	\$895.00	1 - Lead Counsel Duties	44.2	\$1,100.00	\$39,559.00
		• • • • • •			13	\$1,100.00	\$11,635.00
				2 - Investigations and Factual Research			
				3 - Case Management and Litigation Strategy 4 - Discovery	102.2	\$112,420.00	\$91,469.00
				5 - Document Review	20.1	\$22,110.00	\$17,989.50
				6 - Pleadings, Briefs and Legal Research	300.4	\$330,440.00	\$268,858.00
				7 - Court Appearances and Preparation	173.6	\$190,960.00	\$155,372.00
				8 - Experts/Consultants	5.6	\$6,160.00	\$5,012.00
				12 - Settlement	211.6	\$232,760.00	\$189,382.00
					989	\$1,087,900.00	\$885,155.00
aron & Budd, P.C.	Turner, Meghan (Staff Attorney/Contract)	\$415.00	\$415.00	5 - Document Review	224	\$92,960.00	\$92,960.00
					224	\$92,960.00	\$92,960.00
aron & Budd, P.C.	Yi, Kimberly (Staff Attorney/Contract)	\$415.00	\$415.00	5 - Document Review	304	\$126,160.00	\$126,160.00
					304	\$126,160.00	\$126,160.00
easley Allen Crow Methvin Portis & Miles, PC	Baldwin, Chris (Staff Attorney/Contract)	\$350.00	\$350.00	3 - Case Management and Litigation Strategy	0.7	\$245.00	\$245.00
				6 - Pleadings, Briefs and Legal Research	17.5	\$6,125.00	\$6,125.00
					18.2	\$6,370.00	\$6,370.00
easley Allen Crow Methvin Portis & Miles, PC	Barnett, Clay (Partner)	\$800.00	\$800.00	4 - Discovery	1.2	\$960.00	\$960.00
					1.2	\$960.00	\$960.00
easley Allen Crow Methvin Portis & Miles, PC	Barnett, Clay (Partner)	\$1,100.00	\$895.00	2 - Investigations and Factual Research	4.9	\$5,390.00	\$4,385.50
				3 - Case Management and Litigation Strategy	52.4	\$57,640.00	\$46,898.00
				4 - Discovery	17.1	\$18,810.00	\$15,304.50
				6 - Pleadings, Briefs and Legal Research	103.8	\$114,180.00	\$92,901.00
				7 - Court Appearances and Preparation	4.5	\$4,950.00	\$4,027.50
					182.7	\$200,970.00	\$163,516.50
easley Allen Crow Methvin Portis & Miles, PC	Boyd, Rachel (Associate)	\$750.00	\$600.00	6 Diagdings Briefs and Lagel Research	10.3	\$7,725.00	\$6,180.00
				6 - Pleadings, Briefs and Legal Research	10.3	\$7,725.00	\$6,180.00
easley Allen Crow Methvin Portis & Miles, PC	Mann, Trent (Paralegal)	\$350.00	\$275.00				
,				4 - Discovery	2.4	\$840.00	\$660.00
easley Allen Crow Methvin Portis & Miles, PC	Martin, Dylan (Associate)	\$550.00	\$550.00		2.4	\$840.00	\$660.00
		\$550.00	4000.00	3 - Case Management and Litigation Strategy	0.4	\$220.00	\$220.00
				4 - Discovery	22.8	\$12,540.00	\$12,540.00
				6 - Pleadings, Briefs and Legal Research	3.3	\$1,815.00	\$1,815.00
				7 - Court Appearances and Preparation	1.2	\$660.00	\$660.00
					27.7	\$15,235.00	\$15,235.00
easley Allen Crow Methvin Portis & Miles, PC	Miles, Dee (Partner)	\$895.00	\$895.00	3 - Case Management and Litigation Strategy	1.5	\$1,342.50	\$1,342.50
					1.5	\$1,342.50	\$1,342.50
easley Allen Crow Methvin Portis & Miles, PC	Miles, Dee (Partner)	\$1,100.00	\$895.00	2 - Investigations and Factual Research	3.3	\$3,630.00	\$2,953.50
				3 - Case Management and Litigation Strategy	47.1	\$51,810.00	\$42,154.50
				4 - Discovery	5.8	\$6,380.00	\$5,191.00
				6 - Pleadings, Briefs and Legal Research	137.7	\$151,470.00	\$123,241.50
				7 - Court Appearances and Preparation	52.8	\$58,080.00	\$47,256.00

Case 2:19-mI-02905-JAK-MRW Document 815-1 Filed 09/22/23 Page 41 of 302 Page ID

Firm	Timekeeper	Standard Hourly Rate	Adjusted Hourly Rate	Task Category	Total Hours Spent by Task	Standard Hourly Lodestar	Reduced Hourly Lodestar
					246.7	\$271,370.00	\$220,796.50
Beasley Allen Crow Methvin Portis & Miles, PC	Russell, Brenda (Paralegal)	\$250.00	\$250.00	2 - Investigations and Factual Research	5	\$1,250.00	\$1,250.00
				3 - Case Management and Litigation Strategy	143.8	\$35,950.00	\$35,950.00
				4 - Discovery	13.9	\$3,475.00	\$3,475.00
				6 - Pleadings, Briefs and Legal Research	18.8	\$4,700.00	\$4,700.00
				7 - Court Appearances and Preparation	0.6	\$150.00	\$150.00
					182.1	\$45,525.00	\$45,525.00
Beasley Allen Crow Methvin Portis & Miles, PC	Williams, Mitch (Associate)	\$600.00	\$600.00	4 - Discovery	2.5	\$1,500.00	\$1,500.00
					2.5	\$1,500.00	\$1,500.00
Beasley Allen Crow Methvin Portis & Miles, PC	Williams, Mitch (Associate)	\$650.00	\$600.00	3 - Case Management and Litigation Strategy	13.5	\$8,775.00	\$8,100.00
				4 - Discovery	16.3	\$10,595.00	\$9,780.00
				6 - Pleadings, Briefs and Legal Research	73.2	\$47,580.00	\$43,920.00
				7 - Court Appearances and Preparation	5.6	\$3,640.00	\$3,360.00
					108.6	\$70.590.00	\$65,160.00
Beasley Allen Crow Methvin Portis & Miles, PC	Wynn, Jonathan (Staff Attorney/Contract)	\$415.00	\$415.00	5 - Document Review	68.6	\$28,469.00	\$28,469.00
					68.6	\$28,469.00	\$28,469.00
lleichmar Fonti & Auld LLP (PSC)	Bertero, Anthony (Staff Attorney/Contract)	\$450.00	\$415.00	3 - Case Management and Litigation Strategy	8	\$3,600.00	\$3,320.00
				6 - Pleadings, Briefs and Legal Research	2.5	\$1,125.00	\$1,037.50
				0 - Freadings, Difeis and Legar Research	10.5	\$4,725.00	\$4,357.50
Bleichmar Fonti & Auld LLP (PSC)	Davis, Anne (Partner)	\$895.00	\$895.00	2 - Investigations and Factual Research	0.9	\$805.50	\$805.50
				3 - Case Management and Litigation Strategy	10.6	\$9,487.00	\$9,487.00
				4 - Discovery	1.3 25.8	\$1,163.50 \$23,091.00	\$1,163.50 \$23,091.00
				6 - Pleadings, Briefs and Legal Research			
				7 - Court Appearances and Preparation	1.3	\$1,163.50	\$1,163.50
Bleichmar Fonti & Auld LLP (PSC)	Koo, Jooyoung (Staff Attorney/Contract)	\$525.00	\$415.00		39.9	\$35,710.50	\$35,710.50
			φ+10.00	2 - Investigations and Factual Research	8	\$4,200.00	\$3,320.00
				3 - Case Management and Litigation Strategy	5.5	\$2,887.50	\$2,282.50
				4 - Discovery	4	\$2,100.00	\$1,660.00
				6 - Pleadings, Briefs and Legal Research	59.6	\$31,290.00	\$24,734.00
lleichmar Fonti & Auld LLP (PSC)	Law, Julie (Paralegal)	\$385.00	\$275.00		77.1	\$40,477.50	\$31,996.50
seichmar Fohli & Auid LLP (PSC)	Law, Julie (Paralegal)	\$385.00	\$275.00	3 - Case Management and Litigation Strategy	0.4	\$154.00	\$110.00
				6 - Pleadings, Briefs and Legal Research	0.4	\$154.00	\$110.00
		\$700.00	\$coo oo		0.8	\$308.00	\$220.00
leichmar Fonti & Auld LLP (PSC)	Ornelas, Angelica (Associate)	\$760.00	\$600.00	2 - Investigations and Factual Research	2.5	\$1,900.00	\$1,500.00
				3 - Case Management and Litigation Strategy	10.2	\$7,752.00	\$6,120.00
				4 - Discovery	10.5	\$7,980.00	\$6,300.00
				5 - Document Review	0.1	\$76.00	\$60.00
				6 - Pleadings, Briefs and Legal Research	115	\$87,400.00	\$69,000.00
				7 - Court Appearances and Preparation	26.2	\$19,912.00	\$15,720.00
				8 - Experts/Consultants	4.2	\$3,192.00	\$2,520.00
				12 - Settlement	0.1	\$76.00	\$60.00
					168.8	\$128,288.00	\$101,280.00

Case 2:19-mI-02905-JAK-MRW Document 815-1 Filed 09/22/23 Page 42 of 302 Page ID

					T		
Firm	Timekeeper	Standard Hourly Rate	Adjusted Hourly Rate	Task Category	Total Hours Spent by Task	Standard Hourly Lodestar	Reduced Hourly Lodestar
Bleichmar Fonti & Auld LLP (PSC)	Robertson, Kelsey (Staff Attorney/Contract)	\$350.00	\$350.00	3 - Case Management and Litigation Strategy	3.5	\$1,225.00	\$1,225.00
				6 - Pleadings, Briefs and Legal Research	2.7	\$945.00	\$945.00
				0 - Fleadings, bliefs and Legar Research	6.2	\$2,170.00	\$2,170.00
Bleichmar Fonti & Auld LLP (PSC)	Samra, Joshua (Associate)	\$665.00	\$600.00	2 - Investigations and Factual Research	3.4	\$2,261.00	\$2,040.00
				3 - Case Management and Litigation Strategy	12	\$7,980.00	\$7,200.00
				6 - Pleadings, Briefs and Legal Research	12	\$7,980.00	\$7,200.00
				o - Fleadings, bheis and Legar Research	27.4	\$18,221.00	\$16,440.00
Bleichmar Fonti & Auld LLP (PSC)	Simnowitz, Sara (Associate)	\$860.00	\$600.00		27.4	\$18,221.00	
		4000.00	\$000.00	3 - Case Management and Litigation Strategy			\$1,560.00
				6 - Pleadings, Briefs and Legal Research	1.3	\$1,118.00	\$780.00
Bleichmar Fonti & Auld LLP (PSC)	Sullivan, Kasey (Staff Attorney/Contract)	\$525.00	\$415.00		3.9	\$3,354.00	\$2,340.00
	ountan, hasey (stan Automey/sonitabl)	ψ020.00	ψ /10.00	2 - Investigations and Factual Research	11.4	\$5,985.00	\$4,731.00
				3 - Case Management and Litigation Strategy	4.9	\$2,572.50	\$2,033.50
				4 - Discovery	1.3	\$682.50	\$539.50
				6 - Pleadings, Briefs and Legal Research	9	\$4,725.00	\$3,735.00
					26.6	\$13,965.00	\$11,039.00
Bleichmar Fonti & Auld LLP (PSC)	Sum, Sylvia (Staff Attorney/Contract)	\$415.00	\$415.00	5 - Document Review	254.3	\$105,534.50	\$105,534.50
Bleichmar Fonti & Auld LLP (PSC)		•	• · · · · · ·		254.3	\$105,534.50	\$105,534.50
	Sum, Sylvia (Staff Attorney/Contract)	\$470.00	\$415.00	2 - Investigations and Factual Research	10	\$4,700.00	\$4,150.00
				3 - Case Management and Litigation Strategy	16.1	\$7,567.00	\$6,681.50
				5 - Document Review	254.3	\$119,521.00	\$105,534.50
				6 - Pleadings, Briefs and Legal Research	16.2	\$7,614.00	\$6,723.00
					296.6	\$139,402.00	\$123,089.00
Bleichmar Fonti & Auld LLP (PSC)	Tamondong, Cesar (Paralegal)	\$350.00	\$275.00	6 - Pleadings, Briefs and Legal Research	3.9	\$1,365.00	\$1,072.50
					3.9	\$1,365.00	\$1,072.50
Bleichmar Fonti & Auld LLP (PSC)	Weaver, Lesley (Partner)	\$1,150.00	\$895.00	2 - Investigations and Factual Research	1.1	\$1,265.00	\$984.50
				3 - Case Management and Litigation Strategy	46.7	\$53,705.00	\$41,796.50
				4 - Discovery	6.2	\$7,130.00	\$5,549.00
				6 - Pleadings, Briefs and Legal Research	31.8	\$36,570.00	\$28,461.00
				7 - Court Appearances and Preparation	12.8	\$14,720.00	\$11,456.00
				8 - Experts/Consultants	7.2	\$8,280.00	\$6,444.00
					105.8	\$121,670.00	\$94,691.00
oies, Schiller & Flexner LLP	Beaton, Marcos (Of Counsel)	\$790.00	\$790.00	3 - Case Management and Litigation Strategy	92.7	\$73,233.00	\$73,233.00
				6 - Pleadings, Briefs and Legal Research	121.7	\$96,143.00	\$96,143.00
					214.4	\$169,376.00	\$169,376.00
oies, Schiller & Flexner LLP	Butterworth, Brandon (Associate)	\$740.00	\$600.00	3 - Case Management and Litigation Strategy	6.5	\$4,810.00	\$3,900.00
				4 - Discovery	7	\$5,180.00	\$4,200.00
				6 - Pleadings, Briefs and Legal Research	262.9	\$194,546.00	\$157,740.00
					276.4	\$204,536.00	\$165,840.00
oies, Schiller & Flexner LLP	Harrison, Laselve (Associate)	\$740.00	\$600.00	6 - Pleadings, Briefs and Legal Research	181.9	\$134,606.00	\$109,140.00
					181.9	\$134,606.00	\$109,140.00
Boies, Schiller & Flexner LLP	Licata, Samantha (Associate)	\$670.00	\$600.00	3 - Case Management and Litigation Strategy	4.4	\$2,948.00	\$2,640.00
				6 - Pleadings, Briefs and Legal Research	149.6	\$2,948.00	\$2,840.00

Case 2:19-mI-02905-JAK-MRW Document 815-1 Filed 09/22/23 Page 43 of 302 Page ID

Firm	Timekeeper	Standard Hourly Rate	Adjusted Hourly Rate	Task Category	Total Hours Spent by Task	Standard Hourly Lodestar	Reduced Hourly Lodestar
			,,		154	\$103,180.00	\$92,400.00
Boies, Schiller & Flexner LLP	Mikulic, Michael (Associate)	\$740.00	\$600.00	3 - Case Management and Litigation Strategy	6.8	\$5,032.00	\$4,080.00
				6 - Pleadings, Briefs and Legal Research	72.5	\$53,650.00	\$43,500.00
				o Tiodalingo, Enolo and Logal Resource	79.3	\$58,682.00	\$47,580.00
Boies, Schiller & Flexner LLP	Schifman, Jared (Associate)	\$450.00	\$450.00	6 - Pleadings, Briefs and Legal Research	9.5	\$4,275.00	\$4.275.00
				- · · · · · · · · · · · · · · · · · · ·	9.5	\$4,275.00	\$4,275.00
Boies, Schiller & Flexner LLP	Ulrich, Tyler (Partner)	\$980.00	\$895.00	2 - Investigations and Factual Research	9.2	\$9,016.00	\$8,234.00
				3 - Case Management and Litigation Strategy	21.9	\$21,462.00	\$19,600.50
				4 - Discovery	9	\$8,820.00	\$8,055.00
				6 - Pleadings, Briefs and Legal Research	78	\$76,440.00	\$69,810.00
				7 - Court Appearances and Preparation	1.4	\$1,372.00	\$1,253.00
					119.5	\$117,110.00	\$106,952.50
Boies, Schiller & Flexner LLP	Voegele, Jonathan (Associate)	\$770.00	\$600.00	6 - Pleadings, Briefs and Legal Research	45	\$34,650.00	\$27,000.00
				- · · · · · · · · · · · · · · · · · · ·	45	\$34,650.00	\$27.000.00
Boies, Schiller & Flexner LLP	Witte, Ryan (Partner)	\$970.00	\$895.00	2 - Investigations and Factual Research	3.7	\$3,589.00	\$3,311.50
				3 - Case Management and Litigation Strategy	74.3	\$72,071.00	\$66,498.50
				4 - Discovery	17.1	\$16,587.00	\$15,304.50
				6 - Pleadings, Briefs and Legal Research	222.3	\$215,631.00	\$198,958.50
				7 - Court Appearances and Preparation	28.6	\$27,742.00	\$25,597.00
					346	\$335,620.00	\$309,670.00
Boies, Schiller & Flexner LLP	Zack, Stephen (Partner)	\$1,460.00	\$895.00	2 - Investigations and Factual Research	1.1	\$1,606.00	\$984.50
				3 - Case Management and Litigation Strategy	48.3	\$70,518.00	\$43,228.50
				4 - Discovery	12.9	\$18,834.00	\$11,545.50
				6 - Pleadings, Briefs and Legal Research	148.5	\$216,810.00	\$132,907.50
				7 - Court Appearances and Preparation	13.5	\$19,710.00	\$12,082.50
					224.3	\$327,478.00	\$200,748.50
carella Byrne Cecchi Olstein Brody & Agnello, P.C.	Bartlett, Caroline (Partner)	\$875.00	\$875.00	2 - Investigations and Factual Research	55.7	\$48,737.50	\$48,737.50
				3 - Case Management and Litigation Strategy	15.4	\$13,475.00	\$13,475.00
				4 - Discovery	10.7	\$9,362.50	\$9,362.50
				5 - Document Review	10.2	\$8,925.00	\$8,925.00
				8 - Experts/Consultants	1.2	\$1,050.00	\$1,050.00
					93.2	\$81.550.00	\$81.550.00
Carella Byrne Cecchi Olstein Brody & Agnello, P.C.	Bower, Zach (Partner)	\$875.00	\$875.00	3 - Case Management and Litigation Strategy	0.5	\$437.50	\$437.50
				5 - Document Review	4.5	\$3,937.50	\$3,937.50
					5	\$4,375.00	\$4,375.00
arella Byrne Cecchi Olstein Brody & Agnello, P.C.	Caraballo, Luis (Paralegal)	\$225.00	\$225.00	2 - Investigations and Factual Research	40.4	\$9,090.00	\$9,090.00
				3 - Case Management and Litigation Strategy	70	\$15,750.00	\$15,750.00
				e case management and Engation Ottategy	110.4	\$24,840.00	\$24,840.00
Carella Byrne Cecchi Olstein Brody & Agnello, P.C.	Cecchi, James (Partner)	\$1,000.00	\$895.00	3 - Case Management and Litigation Strategy	2	\$2.000.00	\$1,790.00
				4 - Discovery	3.5	\$3,500.00	\$1,790.00
				4 - DISCUVELY	3.5 5.5	\$3,500.00	\$3,132.50 \$4.922.50
					5.5	\$5,500.00	\$4,922.50

Case 2:19-mI-02905-JAK-MRW Document 815-1 Filed 09/22/23 Page 44 of 302 Page ID

Firm	Timekeeper	Standard Hourly Rate	Adjusted Hourly Rate	Task Category	Total Hours Spent by Task	Standard Hourly Lodestar	Reduced Hourly Lodestar
				3 - Case Management and Litigation Strategy	5.5	\$4,950.00	\$4,922.50
					6.5	\$5,850.00	\$5,817.50
Carella Byrne Cecchi Olstein Brody & Agnello, P.C.	Falduto, Jeff (Paralegal)	\$225.00	\$225.00	2 - Investigations and Factual Research	2.2	\$495.00	\$495.00
				4 - Discovery	1.7	\$382.50	\$382.50
				5 - Document Review	4.3	\$967.50	\$967.50
					8.2	\$1,845.00	\$1,845.00
Carella Byrne Cecchi Olstein Brody & Agnello, P.C.	Innes, Michael (Partner)	\$750.00	\$750.00	3 - Case Management and Litigation Strategy	0.6	\$450.00	\$450.00
					0.6	\$450.00	\$450.00
Carella Byrne Cecchi Olstein Brody & Agnello, P.C.	Lettire, Ian (Paralegal)	\$225.00	\$225.00	5 - Document Review	9.3	\$2,092.50	\$2,092.50
					9.3	\$2,092.50	\$2,092.50
Carella Byrne Cecchi Olstein Brody & Agnello, P.C.	Makhail, Mark (Associate)	\$600.00	\$600.00	2 - Investigations and Factual Research	1.1	\$660.00	\$660.00
				3 - Case Management and Litigation Strategy	5.6	\$3,360.00	\$3,360.00
				4 - Discovery	32.1	\$19,260.00	\$19,260.00
				- Discovery	38.8	\$23,280.00	\$23,280.00
Carella Byrne Cecchi Olstein Brody & Agnello, P.C.	McPherson, Ken (Paralegal)	\$225.00	\$225.00	4 - Discovery	8.2	\$1,845.00	\$1,845.00
, , , , , ,				4 - Discovery	8.2	\$1,845.00	\$1,845.00
Carella Byrne Cecchi Olstein Brody & Agnello, P.C.	Rago, Mary Ellen (Paralegal)	\$225.00	\$225.00	2. Cons Management and Litigation Strategy	0.9	\$202.50	\$1,645.00
,,,,,,		*		3 - Case Management and Litigation Strategy			
				4 - Discovery	0.6	\$135.00	\$135.00
				5 - Document Review	0.3	\$67.50	\$67.50
Carella Byrne Cecchi Olstein Brody & Agnello, P.C.	Steele, Jordan (Associate)	\$600.00	\$600.00		1.8	\$405.00	\$405.00
Sarella Byrne Cecchi Oistein Brody & Agnelio, F.C.	Steele, Jordan (Associate)	\$600.00	\$600.00	2 - Investigations and Factual Research	15	\$9,000.00	\$9,000.00
				3 - Case Management and Litigation Strategy	22.2	\$13,320.00	\$13,320.00
				4 - Discovery	31.3	\$18,780.00	\$18,780.00
				5 - Document Review	5.5	\$3,300.00	\$3,300.00
					74	\$44,400.00	\$44,400.00
Carella Byrne Cecchi Olstein Brody & Agnello, P.C.	Taylor, Lindsey (Partner)	\$875.00	\$875.00	4 - Discovery	0.5	\$437.50	\$437.50
					0.5	\$437.50	\$437.50
Carella Byrne Cecchi Olstein Brody & Agnello, P.C.	Temptesta, Laura (Paralegal)	\$225.00	\$225.00	2 - Investigations and Factual Research	3.6	\$810.00	\$810.00
				3 - Case Management and Litigation Strategy	37.7	\$8,482.50	\$8,482.50
				5 - Document Review	12.8	\$2,880.00	\$2,880.00
					54.1	\$12,172.50	\$12,172.50
Carella Byrne Cecchi Olstein Brody & Agnello, P.C.	Tyson, Steven (Associate)	\$550.00	\$550.00	5 - Document Review	20.2	\$11,110.00	\$11,110.00
	-				20.2	\$11,110.00	\$11,110.00
Casey Gerry Schenk Francavilla Blatt & Penfield LLP	Barron, Seth (Associate)	\$375.00	\$375.00	2 - Investigations and Factual Research	3.1	\$1,162.50	\$1,162.50
				3 - Case Management and Litigation Strategy	4.6	\$1,725.00	\$1,725.00
				6 - Pleadings, Briefs and Legal Research	13.7	\$5,137.50	\$5,137.50
					21.4	\$8,025.00	\$8,025.00
Casey Gerry Schenk Francavilla Blatt & Penfield LLP	Blatt, Gayle M. (Partner)	\$895.00	\$895.00	4 - Discovery	3.9	\$3,490.50	\$3,490.50
					3.9	\$3,490.50	\$3,490.50
Casey Gerry Schenk Francavilla Blatt & Penfield LLP	Blatt, Gayle M. (Partner)	\$995.00	\$895.00	2 - Investigations and Factual Research	0.3	\$298.50	\$268.50
				3 - Case Management and Litigation Strategy	55.3	\$55,023.50	\$49,493.50
				4 - Discovery	4.6	\$4,577.00	\$4,117.00

Case 2:19-mI-02905-JAK-MRW Document 815-1 Filed 09/22/23 Page 45 of 302 Page ID #:25540 #:25540

Firm	Timekeeper	Standard Hourly Rate	Adjusted Hourly Rate	Task Category	Total Hours Spent by Task	Standard Hourly Lodestar	Reduced Hourly Lodestar
				5 - Document Review	0.2	\$199.00	\$179.00
				6 - Pleadings, Briefs and Legal Research	55.8	\$55,521.00	\$49,941.00
				7 - Court Appearances and Preparation	21	\$20,895.00	\$18,795.00
				8 - Experts/Consultants	2.7	\$2,686.50	\$2,416.50
					139.9	\$139,200.50	\$125,210.50
Casey Gerry Schenk Francavilla Blatt & Penfield LLP	Casey, David S., Jr. (Partner)	\$1,100.00	\$895.00	2 - Investigations and Factual Research	0.3	\$330.00	\$268.50
				3 - Case Management and Litigation Strategy	8.9	\$9,790.00	\$7,965.50
				6 - Pleadings, Briefs and Legal Research	10	\$11,000.00	\$8,950.00
					19.2	\$21,120.00	\$17,184.00
Casey Gerry Schenk Francavilla Blatt & Penfield LLP	Casey, III, Dave (Associate)	\$395.00	\$395.00	3 - Case Management and Litigation Strategy	3.3	\$1,303.50	\$1,303.50
				6 - Pleadings, Briefs and Legal Research	2.3	\$908.50	\$908.50
					5.6	\$2,212.00	\$2,212.00
Casey Gerry Schenk Francavilla Blatt & Penfield LLP	Dave, Sanjeev (Staff Attorney/Contract)	\$415.00	\$415.00	5 - Document Review	181.5	\$75,322.50	\$75,322.50
					181.5	\$75,322.50	\$75,322.50
Casey Gerry Schenk Francavilla Blatt & Penfield LLP	Dave, Sanjeev (Staff Attorney/Contract)	\$450.00	\$415.00	5 - Document Review	128	\$57,600.00	\$53,120.00
					128	\$57,600.00	\$53,120.00
Casey Gerry Schenk Francavilla Blatt & Penfield LLP	Davis, James (Associate)	\$375.00	\$375.00	6 - Pleadings, Briefs and Legal Research	3.3	\$1,237.50	\$1,237.50
					3.3	\$1,237.50	\$1,237.50
Casey Gerry Schenk Francavilla Blatt & Penfield LLP	Davis, James (Associate)	\$475.00	\$475.00	2 - Investigations and Factual Research	1.6	\$760.00	\$760.00
				3 - Case Management and Litigation Strategy	53.3	\$25,317.50	\$25,317.50
				4 - Discovery	0.5	\$237.50	\$237.50
				6 - Pleadings, Briefs and Legal Research	112.2	\$53,295.00	\$53,295.00
				8 - Experts/Consultants	3.6	\$1,710.00	\$1,710.00
					171.2	\$81,320.00	\$81,320.00
Casey Gerry Schenk Francavilla Blatt & Penfield LLP	Davis, Michelle (Paralegal)	\$275.00	\$275.00	4 - Discovery	5.5	\$1,512.50	\$1,512.50
				6 - Pleadings, Briefs and Legal Research	1	\$275.00	\$275.00
					6.5	\$1,787.50	\$1,787.50
asey Gerry Schenk Francavilla Blatt & Penfield LLP	Guerra, P. Camille (Partner)	\$815.00	\$815.00	3 - Case Management and Litigation Strategy	115.3	\$93,969.50	\$93,969.50
				4 - Discovery	17.7	\$14,425.50	\$14,425.50
				5 - Document Review	0.9	\$733.50	\$733.50
				6 - Pleadings, Briefs and Legal Research	28.3	\$23,064.50	\$23,064.50
				8 - Experts/Consultants	2	\$1,630.00	\$1,630.00
					164.2	\$133,823.00	\$133,823.00
asey Gerry Schenk Francavilla Blatt & Penfield LLP	McBain, Catherine (Associate)	\$505.00	\$505.00	3 - Case Management and Litigation Strategy	0.3	\$151.50	\$151.50
				6 - Pleadings, Briefs and Legal Research	102.7	\$51,863.50	\$51,863.50
				7 - Court Appearances and Preparation	0.7	\$353.50	\$353.50
					103.7	\$52,368.50	\$52,368.50
asey Gerry Schenk Francavilla Blatt & Penfield LLP	Narasimhan, Ajit (Paralegal)	\$215.00	\$215.00	3 - Case Management and Litigation Strategy	2.5	\$537.50	\$537.50
					2.5	\$537.50	\$537.50
Casey Gerry Schenk Francavilla Blatt & Penfield LLP	Ratajesak, Vicki (Paralegal)	\$235.00	\$235.00	3 - Case Management and Litigation Strategy	0.2	\$47.00	\$47.00
				6 - Pleadings, Briefs and Legal Research	2.8	\$658.00	\$658.00
					3	\$705.00	\$705.00

Case 2:19-mI-02905-JAK-MRW Document 815-1 Filed 09/22/23 Page 46 of 302 Page ID #:25541

					Total Hours		
Firm	Timekeeper	Standard Hourly Rate	Adjusted Hourly Rate	Task Category	Spent by Task	Standard Hourly Lodestar	Reduced Hourly Lodestar
	Robinson, Jeremy (Partner)	\$950.00	\$895.00	3 - Case Management and Litigation Strategy	19.8	\$18,810.00	\$17,721.00
				6 - Pleadings, Briefs and Legal Research	49.2	\$46,740.00	\$44,034.00
				7 - Court Appearances and Preparation	2.4	\$2,280.00	\$2,148.00
					71.4	\$67,830.00	\$63,903.00
Casey Gerry Schenk Francavilla Blatt & Penfield LLP	Sinning, Nancy (Paralegal)	\$265.00	\$265.00	3 - Case Management and Litigation Strategy	11.5	\$3,047.50	\$3,047.50
				6 - Pleadings, Briefs and Legal Research	2	\$530.00	\$530.00
				- · · · · · · · · · · · · · · · · · · ·	13.5	\$3,577.50	\$3,577.50
Dicello Levitt & Casey LLC	Banks, Sharon (Paralegal)	\$415.00	\$275.00	3 - Case Management and Litigation Strategy	10.6	\$4,399.00	\$2,915.00
					10.6	\$4,399.00	\$2,915.00
Dicello Levitt & Casey LLC	Ferri, Daniel (Partner)	\$1,110.00	\$895.00	3 - Case Management and Litigation Strategy	12.4	\$13,764.00	\$11,098.00
				6 - Pleadings, Briefs and Legal Research	8.9	\$9,879.00	\$7,965.50
				7 - Court Appearances and Preparation	4.3	\$4,773.00	\$3,848,50
					25.6	\$28,416.00	\$22,912.00
Dicello Levitt & Casey LLC	Hawal, Justin (Partner)	\$1,000.00	\$895.00	6 - Pleadings, Briefs and Legal Research	4.8	\$4,800.00	\$4,296.00
				- · · · · · · · · · · · · · · · · · · ·	4.8	\$4,800.00	\$4,296.00
Dicello Levitt & Casey LLC	Levitt, Adam (Partner)	\$1,430.00	\$895.00	3 - Case Management and Litigation Strategy	82.3	\$117,689.00	\$73,658.50
				4 - Discovery	6.8	\$9,724.00	\$6,086.00
				6 - Pleadings, Briefs and Legal Research	64.4	\$92,092.00	\$57,638.00
				7 - Court Appearances and Preparation	36.2	\$51,766.00	\$32,399.00
					189.7	\$271,271.00	\$169,781.50
Dicello Levitt & Casey LLC	Otto, Ashtin (Paralegal)	\$325.00	\$275.00	3 - Case Management and Litigation Strategy	0.8	\$260.00	\$220.00
				o outo management and Englation Orlatogy	0.8	\$260.00	\$220.00
Dicello Levitt & Casey LLC	Prom, Adam (Associate)	\$760.00	\$600.00	3 - Case Management and Litigation Strategy	0.7	\$532.00	\$420.00
					0.7	\$532.00	\$420.00
Dicello Levitt & Casey LLC	Prom, Adam (Paralegal)	\$760.00	\$275.00	6 - Pleadings, Briefs and Legal Research	19.4	\$14,744.00	\$5,335.00
				7 - Court Appearances and Preparation	2	\$1,520.00	\$550.00
					21.4	\$16,264.00	\$5,885.00
Dicello Levitt & Casey LLC	Tangren, John (Partner)	\$1,210.00	\$895.00	2 - Investigations and Factual Research	0.2	\$242.00	\$179.00
				3 - Case Management and Litigation Strategy	25	\$30,250.00	\$22,375.00
				4 - Discovery	3.1	\$3,751.00	\$2,774.50
				6 - Pleadings, Briefs and Legal Research	54.5	\$65,945.00	\$48,777.50
				7 - Court Appearances and Preparation	8.5	\$10,285.00	\$7,607.50
					91.3	\$110,473.00	\$81,713.50
Dicello Levitt & Casey LLC	Veseer, Julia (Paralegal)	\$400.00	\$275.00	6 - Pleadings, Briefs and Legal Research	12.9	\$5,160.00	\$3,547.50
					12.9	\$5,160.00	\$3,547.50
Gibbs Law Group, LLP	Bloomfield, Joshua (Of Counsel)	\$775.00	\$775.00	3 - Case Management and Litigation Strategy	25.4	\$19,685.00	\$19,685.00
				4 - Discovery	134.9	\$104.547.50	\$104.547.50
				5 - Document Review	91.5	\$70,912.50	\$70,912.50
				6 - Pleadings, Briefs and Legal Research	33.2	\$25,730.00	\$25,730.00
				o ricaulitys, briefs and Leydi Nesedi Ul	285	\$25,730.00	\$25,730.00
Gibbs Law Group, LLP	Blumenthal, Aaron (Associate)	\$605.00	\$600.00	2 - Investigations and Factual Research	15.3	\$9,256.50	\$9,180.00
				 miscougauono anu i doludi riesediuni 	10.0	φ 0 ,∠00.00	\$3,100.00

Case 2:19-mI-02905-JAK-MRW Document 815-1 Filed 09/22/23 Page 47 of 302 Page ID #.25542 #.25542

Firm	Timekeeper	Standard Hourly Rate	Adjusted Hourly Rate	Task Category	Total Hours Spent by Task	Standard Hourly Lodestar	Reduced Hourly Lodestar
					18.1	\$10,950.50	\$10,860.00
Gibbs Law Group, LLP	Corbitt, Caroline (Associate)	\$430.00	\$430.00	2 - Investigations and Factual Research	6.3	\$2,709.00	\$2,709.00
				3 - Case Management and Litigation Strategy	1.2	\$516.00	\$516.00
					7.5	\$3,225.00	\$3,225.00
Gibbs Law Group, LLP	Gardner, Dorry (Staff Attorney/Contract)	\$390.00	\$390.00	5 - Document Review	62.5	\$24,375.00	\$24,375.00
					62.5	\$24,375.00	\$24,375.00
Gibbs Law Group, LLP	Gardner, Dorry (Staff Attorney/Contract)	\$415.00	\$415.00	5 - Document Review	170	\$70,550.00	\$70,550.00
					170	\$70,550.00	\$70,550.00
Gibbs Law Group, LLP	Gibboney, Kyla (Associate)	\$605.00	\$600.00	3 - Case Management and Litigation Strategy	0.1	\$60.50	\$60.00
				7 - Court Appearances and Preparation	2.6	\$1,573.00	\$1,560.00
					2.7	\$1,633.50	\$1,620.00
Gibbs Law Group, LLP	Gibbs, Eric (Partner)	\$1,065.00	\$895.00	3 - Case Management and Litigation Strategy	0.8	\$852.00	\$716.00
				4 - Discovery	0.4	\$426.00	\$358.00
				6 - Pleadings, Briefs and Legal Research	3.8	\$4,047.00	\$3,401.00
				o - Fleadings, bliefs and Legar Research	5	\$5,325.00	\$4,475.00
Gibbs Law Group, LLP	Gibbs, Jason (Paralegal)	\$280.00	\$275.00	2 - Investigations and Factual Research	31.7	\$8,876.00	\$8,717.50
				2 - Investigations and Factual Research	31.7	\$8,876.00	\$8,717.50
Gibbs Law Group, LLP	Hughes, Dylan (Partner)	\$935.00	\$895.00	2 - Investigations and Factual Research	9.4	\$8,789.00	\$8,413.00
				6 - Pleadings, Briefs and Legal Research	8.1	\$7,573.50	\$7,249.50
Gibbs Law Group, LLP	Hutchinson, Parker (Of Counsel)	\$660.00	\$660.00		17.5	\$16,362.50	\$15,662.50
olobo Edil Olodp, EEI		\$000.00	000.00	3 - Case Management and Litigation Strategy	1.4	\$924.00	\$924.00
				4 - Discovery	8	\$5,280.00	\$5,280.00
				6 - Pleadings, Briefs and Legal Research	71.2	\$46,992.00	\$46,992.00
Gibbs Law Group, LLP	Kosbie, Jeff (Associate)	\$605.00	\$600.00		80.6	\$53,196.00	\$53,196.00
Gibbs Law Group, LLP	Rospie, Jeli (Associate)	\$605.00	\$000.00	2 - Investigations and Factual Research	0.4	\$242.00	\$240.00
				3 - Case Management and Litigation Strategy	7.9	\$4,779.50	\$4,740.00
				4 - Discovery	6	\$3,630.00	\$3,600.00
				6 - Pleadings, Briefs and Legal Research	52	\$31,460.00	\$31,200.00
	Lange Olary (Destant)	\$070.00	0 070.00		66.3	\$40,111.50	\$39,780.00
Gibbs Law Group, LLP	Lopez, Steve (Partner)	\$670.00	\$670.00	2 - Investigations and Factual Research	9.4	\$6,298.00	\$6,298.00
				3 - Case Management and Litigation Strategy	3.2	\$2,144.00	\$2,144.00
				4 - Discovery	5.5	\$3,685.00	\$3,685.00
				6 - Pleadings, Briefs and Legal Research	4.5	\$3,015.00	\$3,015.00
					22.6	\$15,142.00	\$15,142.00
Gibbs Law Group, LLP	Mah, Rosanne (Of Counsel)	\$740.00	\$740.00	2 - Investigations and Factual Research	7.7	\$5,698.00	\$5,698.00
				3 - Case Management and Litigation Strategy	0.9	\$666.00	\$666.00
				4 - Discovery	52	\$38,480.00	\$38,480.00
					60.6	\$44,844.00	\$44,844.00
Gibbs Law Group, LLP	Risoldi, Alyssa (Staff Attorney/Contract)	\$390.00	\$390.00	3 - Case Management and Litigation Strategy	39	\$15,210.00	\$15,210.00
				4 - Discovery	33.3	\$12,987.00	\$12,987.00
				5 - Document Review	252.2	\$98,358.00	\$98,358.00
				6 - Pleadings, Briefs and Legal Research	1	\$390.00	\$390.00

Case 2:19-mI-02905-JAK-MRW Document 815-1 Filed 09/22/23 Page 48 of 302 Page ID Exhibit B - Summary of Hours and Ledestar Organized by Timekeeper #:25543

Firm	Timekeeper	Standard Hourly Rate	Adjusted Hourly Rate	Task Category	Total Hours Spent by Task	Standard Hourly Lodestar	Reduced Hourly Lodestar
	· · · · · · · · · · · · · · · · · · ·				325.5	\$126,945.00	\$126,945.00
Gibbs Law Group, LLP	Risoldi, Alyssa (Staff Attorney/Contract)	\$415.00	\$415.00	6 - Pleadings, Briefs and Legal Research	158.5	\$65,777.50	\$65,777.50
				- · · · · · · · · · · · · · · · · · · ·	158.5	\$65,777.50	\$65,777.50
Gibbs Law Group, LLP	Rivas, Rosemary (Partner)	\$415.00	\$415.00	5 - Document Review	1.1	\$456.50	\$456.50
					1.1	\$456.50	\$456.50
Gibbs Law Group, LLP	Rivas, Rosemary (Partner)	\$895.00	\$895.00	3 - Case Management and Litigation Strategy	3.5	\$3,132.50	\$3,132.50
				5 - Document Review	0.2	\$179.00	\$179.00
					3.7	\$3,311.50	\$3,311.50
Gibbs Law Group, LLP	Rivas, Rosemary (Partner)	\$905.00	\$895.00	2 - Investigations and Factual Research	3.6	\$3,258.00	\$3,222.00
				3 - Case Management and Litigation Strategy	5	\$4,525.00	\$4,475.00
				4 - Discovery	10.5	\$9,502.50	\$9,397.50
				6 - Pleadings, Briefs and Legal Research	50.6	\$45,793.00	\$45,287.00
				7 - Court Appearances and Preparation	10.3	\$9,321.50	\$9,218.50
					80	\$72,400.00	\$71,600.00
Gibbs Law Group, LLP	Sominski, Dasha (Associate)	\$365.00	\$365.00	2 - Investigations and Factual Research	0.2	\$73.00	\$73.00
				6 - Pleadings, Briefs and Legal Research	9.8	\$3,577.00	\$3,577.00
					10	\$3,650.00	\$3,650.00
Gibbs Law Group, LLP	Stein, Dave (Partner)	\$815.00	\$815.00	2 - Investigations and Factual Research	0.2	\$163.00	\$163.00
				3 - Case Management and Litigation Strategy	1	\$815.00	\$815.00
				6 - Pleadings, Briefs and Legal Research	1.6	\$1,304.00	\$1,304.00
					2.8	\$2,282.00	\$2,282.00
Hellmuth & Johnson PLLC	Borle, Cortland (Associate)	\$450.00	\$450.00	2 - Investigations and Factual Research	1.6	\$720.00	\$720.00
					1.6	\$720.00	\$720.00
Hellmuth & Johnson PLLC	Capra, Rebecca (Paralegal)	\$165.00	\$165.00	2 - Investigations and Factual Research	0.4	\$66.00	\$66.00
					0.4	\$66.00	\$66.00
Hellmuth & Johnson PLLC	Cashman, Michael (Partner)	\$895.00	\$895.00	2 - Investigations and Factual Research	21.2	\$18,974.00	\$18,974.00
				3 - Case Management and Litigation Strategy	5.5	\$4,922.50	\$4,922.50
				4 - Discovery	5.7	\$5,101.50	\$5,101.50
				6 - Pleadings, Briefs and Legal Research	14.4	\$12,888.00	\$12,888.00
				7 - Court Appearances and Preparation	25.3	\$22,643.50	\$22,643.50
					72.1	\$64,529.50	\$64,529.50
Hellmuth & Johnson PLLC	Hagstrom, Richard (Partner)	\$895.00	\$895.00	2 - Investigations and Factual Research	37.4	\$33,473.00	\$33,473.00
				3 - Case Management and Litigation Strategy	41.3	\$36,963.50	\$36,963.50
				4 - Discovery	0.4	\$358.00	\$358.00
				6 - Pleadings, Briefs and Legal Research	35.8	\$32,041.00	\$32,041.00
				7 - Court Appearances and Preparation	3.2	\$2,864.00	\$2,864.00
					118.1	\$105,699.50	\$105,699.50
Hellmuth & Johnson PLLC	Kuhlmann, Nicholas (Associate)	\$600.00	\$600.00	2 - Investigations and Factual Research	53.5	\$32,100.00	\$32,100.00
				3 - Case Management and Litigation Strategy	15.4	\$9,240.00	\$9,240.00
				4 - Discovery	0.2	\$120.00	\$120.00
				6 - Pleadings, Briefs and Legal Research	24.4	\$14,640.00	\$14,640.00
					93.5	\$56,100.00	\$56,100.00

Case 2:19-mI-02905-JAK-MRW Document 815-1 Filed 09/22/23 Page 49 of 302 Page ID #:25544 Page 49 of 302 Page ID

					Total Hours		
Firm	Timekeeper	Standard Hourly Rate	Adjusted Hourly Rate	Task Category	Spent by Task	Standard Hourly Lodestar	Reduced Hourly Lodestar
Hellmuth & Johnson PLLC	Otsuka, Gregory (Partner)	\$760.00	\$760.00	2 - Investigations and Factual Research	31.3	\$23,788.00	\$23.788.00
				3 - Case Management and Litigation Strategy	13.5	\$10,260.00	\$10,260.00
				4 - Discovery	0.5	\$380.00	\$380.00
				6 - Pleadings, Briefs and Legal Research	69	\$52,440.00	\$52,440.00
				o - Fleadings, bheis and Legar Research	114.3	\$32,440.00	\$86,868.00
Hellmuth & Johnson PLLC	Zerbe, Rodney (Partner)	\$610.00	\$610.00	2 Januartizations and Eastury Descent	0.3	\$183.00	\$183.00
				2 - Investigations and Factual Research			
Keller Rohrback L.L.P.	Borseth, Xannie (Paralegal)	\$300.00	\$275.00		0.3	\$183.00	\$183.00
eller Koniback L.L.F.	borsetti, Xannie (Faraiegai)	\$500.00	φ275.00	3 - Case Management and Litigation Strategy	0.2	\$60.00	\$55.00
				6 - Pleadings, Briefs and Legal Research	18.4	\$5,520.00	\$5,060.00
(18.6	\$5,580.00	\$5,115.00
Keller Rohrback L.L.P.	Bowanko, Rachel (Paralegal)	\$320.00	\$275.00	6 - Pleadings, Briefs and Legal Research	60.5	\$19,360.00	\$16,637.50
					60.5	\$19,360.00	\$16,637.50
Keller Rohrback L.L.P.	Cappio, Gretchen (Partner)	\$1,095.00	\$895.00	2 - Investigations and Factual Research	4.5	\$4,927.50	\$4,027.50
				3 - Case Management and Litigation Strategy	75	\$82,125.00	\$67,125.00
				4 - Discovery	42.9	\$46,975.50	\$38,395.50
				6 - Pleadings, Briefs and Legal Research	32.1	\$35,149.50	\$28,729.50
				7 - Court Appearances and Preparation	40.3	\$44,128.50	\$36,068.50
				12 - Settlement	0.2	\$219.00	\$179.00
					195	\$213,525.00	\$174,525.00
Keller Rohrback L.L.P.	Chan, Alex (Paralegal)	\$365.00	\$275.00	3 - Case Management and Litigation Strategy	36.2	\$13,213.00	\$9,955.00
					36.2	\$13,213.00	\$9,955.00
Keller Rohrback L.L.P.	Daniel, Adele (Associate)	\$650.00	\$600.00	3 - Case Management and Litigation Strategy	0.1	\$65.00	\$60.00
				6 - Pleadings, Briefs and Legal Research	118.7	\$77,155.00	\$71,220.00
					118.8	\$77,220.00	\$71,280.00
Keller Rohrback L.L.P.	De Vries, AJ (Paralegal)	\$425.00	\$275.00	6 - Pleadings, Briefs and Legal Research	15.3	\$6.502.50	\$4,207.50
				o Fiodalityo, Bholo and Eogar Recourses	15.3	\$6,502.50	\$4,207.50
Keller Rohrback L.L.P.	Emerson, Erika (Associate)	\$605.00	\$600.00	2. Cons Management and Litigation Strategy	5.8	\$3,509.00	\$3,480.00
				3 - Case Management and Litigation Strategy			
				6 - Pleadings, Briefs and Legal Research	36.4	\$22,022.00	\$21,840.00
eller Rohrback L.L.P.	Fierro, Eric (Partner)	\$875.00	\$875.00		42.2	\$25,531.00	\$25,320.00
Celler Norliback E.E.F.		4073.00	φ073.00	4 - Discovery	6.6	\$5,775.00	\$5,775.00
				5 - Document Review	3.8	\$3,325.00	\$3,325.00
	Desition (Arthury (Desite on b)	0015.00	#075 00		10.4	\$9,100.00	\$9,100.00
Keller Rohrback L.L.P.	Gardner, Kathryn (Paralegal)	\$315.00	\$275.00	2 - Investigations and Factual Research	2.8	\$882.00	\$770.00
				3 - Case Management and Litigation Strategy	16.9	\$5,323.50	\$4,647.50
					19.7	\$6,205.50	\$5,417.50
Keller Rohrback L.L.P.	Garrido, Joel (Paralegal)	\$365.00	\$275.00	3 - Case Management and Litigation Strategy	17.6	\$6,424.00	\$4,840.00
					17.6	\$6,424.00	\$4,840.00
Keller Rohrback L.L.P.	Goins, Max (Associate)	\$585.00	\$585.00	6 - Pleadings, Briefs and Legal Research	2.7	\$1,579.50	\$1,579.50
					2.7	\$1,579.50	\$1,579.50
Keller Rohrback L.L.P.	Gussin, Zachary (Associate)	\$625.00	\$600.00	3 - Case Management and Litigation Strategy	1.4	\$875.00	\$840.00
				4 - Discovery	42.7	\$26,687.50	\$25,620.00
				6 - Pleadings, Briefs and Legal Research	140.3	\$87,687.50	\$84,180.00

Case 2:19-mI-02905-JAK-MRW Document 815-1 Filed 09/22/23 Page 50 of 302 Page ID Exhibit B - Summary of Hours and Ledestar Organized by Timekeeper #:25545

Firm	Timekeeper	Standard Hourly Rate	Adjusted Hourly Rate	Task Category	Total Hours Spent by Task	Standard Hourly Lodestar	Reduced Hourly Lodestar
					184.4	\$115,250.00	\$110,640.00
Keller Rohrback L.L.P.	Guthrie, Heather R. (Paralegal)	\$330.00	\$275.00	3 - Case Management and Litigation Strategy	0.8	\$264.00	\$220.00
					0.8	\$264.00	\$220.00
Keller Rohrback L.L.P.	Harris, Ardua (Paralegal)	\$270.00	\$270.00	3 - Case Management and Litigation Strategy	4	\$1,080.00	\$1,080.00
					4	\$1,080.00	\$1,080.00
Keller Rohrback L.L.P.	Hill, Jennifer (Paralegal)	\$425.00	\$275.00	3 - Case Management and Litigation Strategy	2	\$850.00	\$550.00
					2	\$850.00	\$550.00
Keller Rohrback L.L.P.	Jones, Kris C. (Paralegal)	\$480.00	\$275.00	5 - Document Review	172.6	\$82,848.00	\$47,465.00
					172.6	\$82,848.00	\$47,465.00
Keller Rohrback L.L.P.	Jones, Kris C. (Staff Attorney/Contract)	\$330.00	\$330.00	5 - Document Review	710.1	\$234,333.00	\$234,333.00
					710.1	\$234,333.00	\$234,333.00
Keller Rohrback L.L.P.	LaPorte, Kait (Paralegal)	\$280.00	\$275.00	3 - Case Management and Litigation Strategy	7.6	\$2,128.00	\$2,090.00
					7.6	\$2,128.00	\$2,090.00
Keller Rohrback L.L.P.	Likit, Jan (Paralegal)	\$260.00	\$260.00	3 - Case Management and Litigation Strategy	0.4	\$104.00	\$104.00
					0.4	\$104.00	\$104.00
Keller Rohrback L.L.P.	McCeney, Abigail (Paralegal)	\$260.00	\$260.00	3 - Case Management and Litigation Strategy	1	\$260.00	\$260.00
					1	\$260.00	\$260.00
Keller Rohrback L.L.P.	McDevitt, Ryan (Partner)	\$830.00	\$830.00	2 - Investigations and Factual Research	12	\$9,960.00	\$9,960.00
				3 - Case Management and Litigation Strategy	287.4	\$238,542.00	\$238,542.00
				4 - Discovery	112.8	\$93,624.00	\$93,624.00
				5 - Document Review	4.6	\$3,818.00	\$3,818.00
				6 - Pleadings, Briefs and Legal Research	334.9	\$277,967.00	\$277,967.00
				7 - Court Appearances and Preparation	37.1	\$30,793.00	\$30,793.00
				8 - Experts/Consultants	1	\$830.00	\$830.00
				12 - Settlement	1.9	\$1,577.00	\$1,577.00
					791.7	\$657,111.00	\$657,111.00
Keller Rohrback L.L.P.	Mersing, Jacob (Paralegal)	\$420.00	\$275.00	2 - Investigations and Factual Research	20	\$8,400.00	\$5,500.00
				3 - Case Management and Litigation Strategy	198.2	\$83,244.00	\$54,505.00
				4 - Discovery	98.2	\$41,244.00	\$27,005.00
				5 - Document Review	2.6	\$1,092.00	\$715.00
				6 - Pleadings, Briefs and Legal Research	80.4	\$33,768.00	\$22,110.00
				7 - Court Appearances and Preparation	3.5	\$1,470.00	\$962.50
					402.9	\$169,218.00	\$110,797.50
Keller Rohrback L.L.P.	Meyer, Wyatt (Paralegal)	\$90.00	\$90.00	3 - Case Management and Litigation Strategy	12	\$1,080.00	\$1,080.00
					12	\$1,080.00	\$1,080.00
Keller Rohrback L.L.P.	Mishler, Lara (Paralegal)	\$330.00	\$275.00	6 - Pleadings, Briefs and Legal Research	4	\$1,320.00	\$1,100.00
					4	\$1,320.00	\$1,100.00
Keller Rohrback L.L.P.	Morowitz, Rachel (Associate)	\$525.00	\$525.00	2 - Investigations and Factual Research	119.2	\$62,580.00	\$62,580.00
				3 - Case Management and Litigation Strategy	59.9	\$31,447.50	\$31,447.50
				4 - Discovery	47	\$24,675.00	\$24,675.00
				6 - Pleadings, Briefs and Legal Research	220.7	\$115,867.50	\$115,867.50
				7 - Court Appearances and Preparation	32.8	\$17,220.00	\$17,220.00

Case 2:19-mI-02905-JAK-MRW Document 815-1 Filed 09/22/23 Page 51 of 302 Page ID Exhibit B - Summary of Hours and Ledestar Organized by Timekeeper #:25540

Firm	Timekeeper	Standard Hourly Rate	Adjusted Hourly Rate	Task Category	Total Hours Spent by Task	Standard Hourly Lodestar	Reduced Hourly Lodestar
	i incloopol			, and outogory	479.6	\$251,790.00	\$251,790.00
Keller Rohrback L.L.P.	Nealious, Bianca (Paralegal)	\$335.00	\$275.00	3 - Case Management and Litigation Strategy	41.2	\$13,802.00	\$11,330.00
				4 - Discovery	0.4	\$134.00	\$110.00
				6 - Pleadings, Briefs and Legal Research	6	\$2,010.00	\$1,650.00
				7 - Court Appearances and Preparation	2.2	\$737.00	\$605.00
				8 - Experts/Consultants	0.3	\$100.50	\$82.50
				· ·	50.1	\$16,783.50	\$13,777.50
Keller Rohrback L.L.P.	Preusch, Matthew J. (Associate)	\$750.00	\$600.00	3 - Case Management and Litigation Strategy	0.2	\$150.00	\$120.00
					0.2	\$150.00	\$120.00
Keller Rohrback L.L.P.	Pry, Jonathan (Paralegal)	\$260.00	\$260.00	3 - Case Management and Litigation Strategy	1.7	\$442.00	\$442.00
					1.7	\$442.00	\$442.00
Keller Rohrback L.L.P.	Read, Sydney (Associate)	\$495.00	\$495.00	3 - Case Management and Litigation Strategy	48.3	\$23,908.50	\$23,908.50
				4 - Discovery	208.8	\$103,356.00	\$103,356.00
				6 - Pleadings, Briefs and Legal Research	27.7	\$13,711.50	\$13,711.50
				7 - Court Appearances and Preparation	4.5	\$2,227.50	\$2,227.50
				12 - Settlement	1.1	\$544.50	\$544.50
					290.4	\$143,748.00	\$143,748.00
Keller Rohrback L.L.P.	Rodgers, Aubrey (Paralegal)	\$385.00	\$275.00	3 - Case Management and Litigation Strategy	15	\$5,775.00	\$4,125.00
				Case Management and Eligater Strategy	15	\$5,775.00	\$4,125.00
Keller Rohrback L.L.P.	Sarko, Lynn (Partner)	\$1,320.00	\$895.00	2 - Investigations and Factual Research	0.5	\$660.00	\$447.50
				3 - Case Management and Litigation Strategy	7.3	\$9,636.00	\$6,533.50
				8 - Experts/Consultants	0.7	\$924.00	\$626.50
					8.5	\$11,220.00	\$7,607.50
Keller Rohrback L.L.P.	Smith, Alex (Paralegal)	\$395.00	\$275.00	3 - Case Management and Litigation Strategy	2.9	\$1,145.50	\$797.50
					2.9	\$1,145.50	\$797.50
Keller Rohrback L.L.P.	Spangler, Brian E. (Paralegal)	\$335.00	\$275.00	3 - Case Management and Litigation Strategy	24.6	\$8,241.00	\$6,765.00
				6 - Pleadings, Briefs and Legal Research	2.1	\$703.50	\$577.50
				7 - Court Appearances and Preparation	0.2	\$67.00	\$55.00
					26.9	\$9,011.50	\$7,397.50
Keller Rohrback L.L.P.	Tiezazu, Y. Tizzy (Paralegal)	\$305.00	\$275.00	3 - Case Management and Litigation Strategy	1.1	\$335.50	\$302.50
				4 - Discovery	0.6	\$183.00	\$165.00
				6 - Pleadings, Briefs and Legal Research	0.2	\$61.00	\$55.00
				7 - Court Appearances and Preparation	0.2	\$61.00	\$55.00
				12 - Settlement	0.1	\$30.50	\$27.50
					2.2	\$671.00	\$605.00
Keller Rohrback L.L.P.	Tunkkari, Katja (Paralegal)	\$300.00	\$275.00	3 - Case Management and Litigation Strategy	21.6	\$6,480.00	\$5,940.00
				anagoment and Englaten Strategy	21.6	\$6,480.00	\$5,940.00
Keller Rohrback L.L.P.	Verdugo, Gabe E. (Associate)	\$630.00	\$600.00	3 - Case Management and Litigation Strategy	13.1	\$8,253.00	\$7,860.00
				4 - Discovery	18.8	\$11,844.00	\$11,280.00
				6 - Pleadings, Briefs and Legal Research	102	\$64,260.00	\$61,200.00
				12 - Settlement	0.2	\$126.00	\$1,200.00
					134.1	\$126.00	\$120.00

Case 2:19-mI-02905-JAK-MRW Document 815-1 Filed 09/22/23 Page 52 of 302 Page ID Exhibit B - Summary of Hours and Ledgetar Organized by Timekeeper #:25547

					Tetal II		
					Total Hours Spent by		
Firm Keller Rohrback L.L.P.	Timekeeper Wilkinson, Carrie (Paralegal)	Standard Hourly Rate \$395.00	Adjusted Hourly Rate \$275.00	Task Category	Task	Standard Hourly Lodestar	Reduced Hourly Lodestar
		4000.00	\$210.00	2 - Investigations and Factual Research	0.5	\$197.50	\$137.50
Keller Rohrback L.L.P.	Wilson, Kiana (Paralegal)	\$365.00	\$275.00		0.5	\$197.50 \$2,664.50	\$137.50 \$2,007.50
				3 - Case Management and Litigation Strategy	7.3		
				4 - Discovery	2	\$730.00	\$550.00
				6 - Pleadings, Briefs and Legal Research	0.1	\$36.50	\$27.50
Keller Rohrback L.L.P.	Wright, Emma (Paralegal)	\$595.00	\$275.00		9.4	\$3,431.00	\$2,585.00
Keller Komback L.L.F.		4333.00	φ213.00	3 - Case Management and Litigation Strategy	11.5	\$6,842.50	\$3,162.50
				6 - Pleadings, Briefs and Legal Research	17.7	\$10,531.50	\$4,867.50
				7 - Court Appearances and Preparation	0.8	\$476.00	\$220.00
					30	\$17,850.00	\$8,250.00
Kessler Topaz Meltzer & Check, LLP	Adams, Scott (Staff Attorney/Contract)	\$385.00	\$385.00	6 - Pleadings, Briefs and Legal Research	2.5	\$962.50	\$962.50
					2.5	\$962.50	\$962.50
Kessler Topaz Meltzer & Check, LLP	Amjed, Naumon (Partner)	\$970.00	\$895.00	3 - Case Management and Litigation Strategy	2.1	\$2,037.00	\$1,879.50
				6 - Pleadings, Briefs and Legal Research	1.4	\$1,358.00	\$1,253.00
					3.5	\$3,395.00	\$3,132.50
Kessler Topaz Meltzer & Check, LLP	Bell, Adrienne (Associate)	\$575.00	\$575.00	3 - Case Management and Litigation Strategy	189.9	\$109,192.50	\$109,192.50
				6 - Pleadings, Briefs and Legal Research	8	\$4,600.00	\$4,600.00
					197.9	\$113,792.50	\$113,792.50
Kessler Topaz Meltzer & Check, LLP	Block, Adam (Staff Attorney/Contract)	\$350.00	\$350.00	4 - Discovery	16.8	\$5,880.00	\$5,880.00
				5 - Document Review	182.9	\$64,015.00	\$64,015.00
					199.7	\$69,895.00	\$69,895.00
Kessler Topaz Meltzer & Check, LLP	Corson, Megan (Paralegal)	\$275.00	\$275.00	4 - Discovery	9.7	\$2,667.50	\$2,667.50
				6 - Pleadings, Briefs and Legal Research	2.8	\$770.00	\$770.00
				o Thodaingo, Bholo ana Logai Noboaron	12.5	\$3,437.50	\$3,437.50
Kessler Topaz Meltzer & Check, LLP	Elangovan, Varun (Associate)	\$420.00	\$420.00	6 - Pleadings, Briefs and Legal Research	3	\$1,260.00	\$1,260.00
		• • • • •		o - Fleadings, bileis and Legar Research	3	\$1,260.00	\$1,260.00
Kessler Topaz Meltzer & Check, LLP	Gertner, Abigail (Associate)	\$385.00	\$385.00		-		
		4000.00	\$000.00	6 - Pleadings, Briefs and Legal Research	10.6	\$4,081.00	\$4,081.00
Kessler Topaz Meltzer & Check, LLP	Graden, Tyler (Associate)	\$740.00	\$600.00		10.6	\$4,081.00	\$4,081.00
Action and the set of		<i>\\\\\\\\\\\\\\\\\\\\\\\\\\\\\\\\\\\\\</i>	\$000.00	3 - Case Management and Litigation Strategy	6	\$4,440.00	\$3,600.00
(and a Tanan Makana & Charle LLD	Userslav, Countrieu (Baralanal)	¢220.00	¢075.00		6	\$4,440.00	\$3,600.00
essler Topaz Meltzer & Check, LLP	Hemsley, Courtney (Paralegal)	\$320.00	\$275.00	3 - Case Management and Litigation Strategy	32.8	\$10,496.00	\$9,020.00
				4 - Discovery	10.6	\$3,392.00	\$2,915.00
				6 - Pleadings, Briefs and Legal Research	132.5	\$42,400.00	\$36,437.50
				7 - Court Appearances and Preparation	1	\$320.00	\$275.00
				8 - Experts/Consultants	1.3	\$416.00	\$357.50
					178.2	\$57,024.00	\$49,005.00
essler Topaz Meltzer & Check, LLP	Herling, Brandon (Associate)	\$390.00	\$390.00	6 - Pleadings, Briefs and Legal Research	85.4	\$33,306.00	\$33,306.00
					85.4	\$33,306.00	\$33,306.00
essler Topaz Meltzer & Check, LLP	Hindmarsh, Lisa (Paralegal)	\$255.00	\$255.00	6 - Pleadings, Briefs and Legal Research	2.1	\$535.50	\$535.50
					2.1	\$535.50	\$535.50
Kessler Topaz Meltzer & Check, LLP	Howell, Matthew (Associate)	\$420.00	\$420.00	4 - Discovery	6.9	\$2,898.00	\$2,898.00
					6.9	\$2,898.00	\$2,898.00

Case 2:19-mI-02905-JAK-MRW Document 815-1 Filed 09/22/23 Page 53 of 302 Page ID #:25548 #:25548

Firm	Timekeeper	Standard Hourly Rate	Adjusted Hourly Rate	Task Category	Total Hours Spent by Task	Standard Hourly Lodestar	Reduced Hourly Lodestar
Kessler Topaz Meltzer & Check, LLP	Jacobson, Jordan (Associate)	\$560.00	\$560.00	6 - Pleadings, Briefs and Legal Research	25.2	\$14,112.00	\$14,112.00
				- Tiodalingo, Enoio and Logar Roboaron	25.2	\$14,112.00	\$14,112.00
Kessler Topaz Meltzer & Check, LLP	Jeffrey, Carolyn (Staff Attorney/Contract)	\$300.00	\$300.00	2 - Investigations and Factual Research	21	\$6,300.00	\$6,300.00
					21	\$6,300.00	\$6,300.00
Kessler Topaz Meltzer & Check, LLP	Juliano, Maggie (Staff Attorney/Contract)	\$385.00	\$385.00	3 - Case Management and Litigation Strategy	0.2	\$77.00	\$77.00
				6 - Pleadings, Briefs and Legal Research	2.6	\$1,001.00	\$1,001.00
					2.8	\$1,078.00	\$1,078.00
Kessler Topaz Meltzer & Check, LLP	Lamb Port, Lisa (Associate)	\$740.00	\$600.00	3 - Case Management and Litigation Strategy	2.1	\$1,554.00	\$1,260.00
				4 - Discovery	252.1	\$186,554.00	\$151,260.00
				6 - Pleadings, Briefs and Legal Research	18.2	\$13,468.00	\$10,920.00
				12 - Settlement	3	\$2,220.00	\$1,800.00
					275.4	\$203,796.00	\$165,240.00
Kessler Topaz Meltzer & Check, LLP	Lesser, Natalie (Associate)	\$535.00	\$535.00	3 - Case Management and Litigation Strategy	13.8	\$7,383.00	\$7,383.00
•				4 - Discovery	17.2	\$9,202.00	\$9,202.00
				6 - Pleadings, Briefs and Legal Research	205.8	\$110,103.00	\$110,103.00
				8 - Experts/Consultants	2.4		
				12 - Settlement	0.3	\$160.50	\$160.50
Kessler Topaz Meltzer & Check, LLP	Maro, James (Partner)	\$950.00	\$895.00		239.5	\$128,132.50	\$128,132.50
Vessier ropaz menzer & check, ELF		4550.00	φ033.00	3 - Case Management and Litigation Strategy	2	\$1,900.00	\$1,790.00
				4 - Discovery	2.9	\$2,755.00	\$2,595.50
				12 - Settlement	0.2	\$190.00	\$179.00
(and a Tanan Mallan & Charle LLD	McCipley Lever (Accession)	¢400.00	¢400.00		5.1	\$4,845.00	\$4,564.50
Kessler Topaz Meltzer & Check, LLP	McGinley, Lauren (Associate)	\$480.00	\$480.00	3 - Case Management and Litigation Strategy	4.8	\$2,304.00	\$2,304.00
				4 - Discovery	16.1	\$7,728.00	\$7,728.00
				6 - Pleadings, Briefs and Legal Research	81.6	\$39,168.00	\$39,168.00
				7 - Court Appearances and Preparation	0.8	\$384.00	\$384.00
					103.3	\$49,584.00	\$49,584.00
Kessler Topaz Meltzer & Check, LLP	Meltzer, Joseph (Partner)	\$1,000.00	\$895.00	2 - Investigations and Factual Research	2.5	\$2,500.00	\$2,237.50
				3 - Case Management and Litigation Strategy	28.9	\$28,900.00	\$25,865.50
				4 - Discovery	4	\$4,000.00	\$3,580.00
				6 - Pleadings, Briefs and Legal Research	35.6	\$35,600.00	\$31,862.00
				7 - Court Appearances and Preparation	25.1	\$25,100.00	\$22,464.50
				8 - Experts/Consultants	1	\$1,000.00	\$895.00
					97.1	\$97,100.00	\$86,904.50
Kessler Topaz Meltzer & Check, LLP	Monks, William (Staff Attorney/Contract)	\$575.00	\$415.00	2 - Investigations and Factual Research	1.1	\$632.50	\$456.50
				3 - Case Management and Litigation Strategy	1.6	\$920.00	\$664.00
					2.7	\$1,552.50	\$1,120.50
Kessler Topaz Meltzer & Check, LLP	Paffas, Holly (Paralegal)	\$275.00	\$275.00	3 - Case Management and Litigation Strategy	0.4	\$110.00	\$110.00
					0.4	\$110.00	\$110.00
Kessler Topaz Meltzer & Check, LLP	Peoples, Andrew (Staff Attorney/Contract)	\$410.00	\$410.00	3 - Case Management and Litigation Strategy	0.1	\$41.00	\$41.00
				4 - Discovery	72.4	\$29,684.00	\$29,684.00
					72.5	\$29,725.00	\$29,725.00

Case 2:19-mI-02905-JAK-MRW Document 815-1 Filed 09/22/23 Page 54 of 302 Page ID Exhibit B - Summary of Hours and Ledgetar Organized by Timekeeper #:25549

					Total Hours Spent by		
Firm Kessler Topaz Meltzer & Check, LLP	Timekeeper	Standard Hourly Rate	Adjusted Hourly Rate	Task Category	Task	Standard Hourly Lodestar	Reduced Hourly Lodestar
Kessier Topaz Meitzer & Check, LLP	Port, Lisa Lamb (Associate)	\$740.00	\$600.00	4 - Discovery	140.4	\$103,896.00	\$84,240.00
				6 - Pleadings, Briefs and Legal Research	20.3	\$15,022.00	\$12,180.00
				7 - Court Appearances and Preparation	1.9	\$1,406.00	\$1,140.00
					162.6	\$120,324.00	\$97,560.00
Kessler Topaz Meltzer & Check, LLP	Righter, Caitlin (Staff Attorney/Contract)	\$260.00	\$260.00	2 - Investigations and Factual Research	11.4	\$2,964.00	\$2,964.00
					11.4	\$2,964.00	\$2,964.00
Kessler Topaz Meltzer & Check, LLP	Russo, Lacey (Paralegal)	\$260.00	\$260.00	6 - Pleadings, Briefs and Legal Research	0.8	\$208.00	\$208.00
					0.8	\$208.00	\$208.00
Kessler Topaz Meltzer & Check, LLP	Sheronas, Kelsey (Associate)	\$440.00	\$440.00	3 - Case Management and Litigation Strategy	1.1	\$484.00	\$484.00
				4 - Discovery	69.5	\$30,580.00	\$30,580.00
					70.6	\$31,064.00	\$31,064.00
Cessler Topaz Meltzer & Check, LLP	Starling, Teddy (Associate)	\$475.00	\$475.00	6 - Pleadings, Briefs and Legal Research	7.5	\$3,562.50	\$3,562.50
					7.5	\$3,562.50	\$3,562.50
Kessler Topaz Meltzer & Check, LLP	Swift, Mary (Paralegal)	\$320.00	\$275.00	3 - Case Management and Litigation Strategy	4.3	\$1,376.00	\$1,182.50
					4.3	\$1,376.00	\$1,182.50
Kessler Topaz Meltzer & Check, LLP	Tamerier, Julie (Paralegal)	\$85.00	\$85.00	3 - Case Management and Litigation Strategy	0.5	\$42.50	\$42.50
				6 - Pleadings, Briefs and Legal Research	12.2	\$1,037.00	\$1,037.00
					12.7	\$1,079.50	\$1,079.50
essler Topaz Meltzer & Check, LLP	Topaz, Marc (Partner)	\$1,000.00	\$895.00	3 - Case Management and Litigation Strategy	2.5	\$2,500.00	\$2,237.50
				6 - Pleadings, Briefs and Legal Research	6	\$6,000.00	\$5,370.00
					8.5	\$8,500.00	\$7,607.50
Kessler Topaz Meltzer & Check, LLP	Troutner, Melissa (Partner)	\$950.00	\$895.00	2 - Investigations and Factual Research	4.2	\$3,990.00	\$3,759.00
				3 - Case Management and Litigation Strategy	25.4	\$24,130.00	\$22,733.00
				4 - Discovery	26.3	\$24,985.00	\$23,538.50
				6 - Pleadings, Briefs and Legal Research	295.5	\$280,725.00	\$264,472.50
				7 - Court Appearances and Preparation	8.4	\$7,980.00	\$7,518.00
				8 - Experts/Consultants	9.8	\$9,310.00	\$8,771.00
				o - Expensionsultants	369.6	\$351,120.00	\$330,792.00
Kessler Topaz Meltzer & Check, LLP	Whitman, Johnston (Partner)	\$950.00	\$895.00	3 - Case Management and Litigation Strategy	5.2	\$4,940.00	\$4,654.00
				6 - Pleadings, Briefs and Legal Research	18.3	\$17,385.00	\$16,378.50
essler Topaz Meltzer & Check, LLP	Winchester, Robin (Partner)	\$950.00	\$895.00		23.5	\$22,325.00	\$21,032.50
		\$500.00	\$000.00	3 - Case Management and Litigation Strategy	5.1	\$4,845.00	\$4,564.50
Kessler Topaz Meltzer & Check, LLP	Wotring, Julie (Paralegal)	\$275.00	\$275.00		5.1	\$4,845.00	\$4,564.50
essier ropaz menzer a check, ELF	Wothing, Julie (Faralegal)	ψ213.00	φ213.00	6 - Pleadings, Briefs and Legal Research	32	\$8,800.00	\$8,800.00
essler Topaz Meltzer & Check, LLP	Yeates, Melissa (Partner)	\$950.00	\$895.00		32	\$8,800.00	\$8,800.00
Coston Tupaz Menzer & Olleur, LLF	ו כמנכס, וווכווססמ (ד לו נוופו)	\$30.00	φυσυ.υυ	3 - Case Management and Litigation Strategy	1.5	\$1,425.00	\$1,342.50
				4 - Discovery	10.6	\$10,070.00	\$9,487.00
				12 - Settlement	3.6	\$3,420.00	\$3,222.00
					15.7	\$14,915.00	\$14,051.50
aw Offices of Richard M. Hagstrom	Hagstrom, Richard (Partner)	\$980.00	\$895.00	3 - Case Management and Litigation Strategy	2.3	\$2,254.00	\$2,058.50
				4 - Discovery	4	\$3,920.00	\$3,580.00
					6.3	\$6,174.00	\$5,638.50

Case 2:19-mI-02905-JAK-MRW Document 815-1 Filed 09/22/23 Page 55 of 302 Page ID

					Total Hours Spent by		
Firm	Timekeeper	Standard Hourly Rate	Adjusted Hourly Rate	Task Category	Task	Standard Hourly Lodestar	Reduced Hourly Lodestar
Levi & Korsinksy, LLP	Korsinsky, Eduard (Partner)	\$1,050.00	\$895.00	2 - Investigations and Factual Research	0.2	\$210.00	\$179.00
				3 - Case Management and Litigation Strategy	0.4	\$420.00	\$358.00
				6 - Pleadings, Briefs and Legal Research	0.9	\$945.00	\$805.50
					1.5	\$1,575.00	\$1,342.50
.evi & Korsinksy, LLP	Levi, Joseph (Partner)	\$1,050.00	\$895.00	2 - Investigations and Factual Research	4.2	\$4,410.00	\$3,759.00
				3 - Case Management and Litigation Strategy	0.2	\$210.00	\$179.00
				7 - Court Appearances and Preparation	22.9	\$24,045.00	\$20,495.50
					27.3	\$28,665.00	\$24,433.50
.evi & Korsinksy, LLP	Maccarone, Courtney (Associate)	\$675.00	\$600.00	2 - Investigations and Factual Research	4.5	\$3,037.50	\$2,700.00
				3 - Case Management and Litigation Strategy	85.6	\$57,780.00	\$51,360.00
				5 - Document Review	0.5	\$337.50	\$300.00
				6 - Pleadings, Briefs and Legal Research	48.6	\$32,805.00	\$29,160.00
					139.2	\$93,960.00	\$83,520.00
.evi & Korsinksy, LLP	Mah, Rosanne (Partner)	\$700.00	\$700.00	2 - Investigations and Factual Research	0.8	\$560.00	\$560.00
				3 - Case Management and Litigation Strategy	42.2	\$29,540.00	\$29,540,00
				6 - Pleadings, Briefs and Legal Research	112.7	\$78,890.00	\$78,890.00
				- · · · · · · · · · · · · · · · · · · ·	155.7	\$108,990.00	\$108,990.00
evi & Korsinksy, LLP	Messina, Ryan (Staff Attorney/Contract)	\$500.00	\$415.00	5 - Document Review	2.1	\$1,050.00	\$871.50
					2.1	\$1,050.00	\$871.50
.evi & Korsinksy, LLP	Rivas, Rosemary (Partner)	\$975.00	\$895.00	2 - Investigations and Factual Research	18.5	\$18,037.50	\$16,557.50
				3 - Case Management and Litigation Strategy	19.8	\$19,305.00	\$17.721.00
				4 - Discovery	5	\$4,875.00	\$4,475.00
				5 - Document Review	1.2	\$1,170.00	\$1,074.00
				6 - Pleadings, Briefs and Legal Research	93.2	\$90,870.00	\$83,414.00
				7 - Court Appearances and Preparation	24.9	\$24,277.50	\$22,285.50
				7 - Court Appearances and Preparation			
_evi & Korsinksy, LLP	Schmitt, Christopher (Staff Attorney/Contract)	\$475.00	\$415.00		162.6	\$158,535.00	\$145,527.00
				3 - Case Management and Litigation Strategy	23.7	\$11,257.50	\$9,835.50
				6 - Pleadings, Briefs and Legal Research	5.7	\$2,707.50	\$2,365.50
.ieff Cabraser Heimann & Bernstein, LLP	ANTHONY, RICHARD (Paralegal)	\$535.00	\$275.00		29.4	\$13,965.00	\$12,201.00
		4000.00	\$210.00	3 - Case Management and Litigation Strategy	0.5	\$267.50	\$137.50
				5 - Document Review	7.9	\$4,226.50	\$2,172.50
ieff Cabraser Heimann & Bernstein, LLP	ATKINS, CECILIA (Paralegal)	\$360.00	\$275.00		8.4	\$4,494.00	\$2,310.00
Lion Gabraser Heimann & Demstein, LLP	TINNO, OLOLIA (Falaleyal)	4300.00	ψ213.00	6 - Pleadings, Briefs and Legal Research	1.1	\$396.00	\$302.50
ieff Cabraser Heimann & Bernstein, LLP	BALKOSKI, JANE (Paralegal)	\$360.00	\$275.00		1.1	\$396.00	\$302.50
ien Gabraser Heimann & Demstein, LLP	BALNOSNI, JANE (Faralegal)	φ300.00	φ210.00	2 - Investigations and Factual Research	3.6	\$1,296.00	\$990.00
				3 - Case Management and Litigation Strategy	30.2	\$10,872.00	\$8,305.00
				4 - Discovery	0.5	\$180.00	\$137.50
				6 - Pleadings, Briefs and Legal Research	8.8	\$3,168.00	\$2,420.00
				7 - Court Appearances and Preparation	6.1	\$2,196.00	\$1,677.50
					49.2	\$17,712.00	\$13,530.00
ieff Cabraser Heimann & Bernstein, LLP	BAYRON, ERICA (Paralegal)	\$510.00	\$275.00	3 - Case Management and Litigation Strategy	61	\$31,110.00	\$16,775.00
					61	\$31,110.00	\$16,775.00

Case 2:19-mI-02905-JAK-MRW Document 815-1 Filed 09/22/23 Page 56 of 302 Page ID

Firm	Timekeeper	Standard Hourly Rate	Adjusted Hourly Rate	Task Category	Total Hours Spent by Task	Standard Hourly Lodestar	Reduced Hourly Lodestar
ieff Cabraser Heimann & Bernstein, LLP	BEHRMANN, DAWN (Paralegal)	\$390.00	\$275.00	3 - Case Management and Litigation Strategy	3.5	\$1,365.00	\$962.50
				5 - Case Management and Litigation Strategy	3.5	\$1,365.00	\$962.50
ieff Cabraser Heimann & Bernstein, LLP	BELUSHKO BARROWS, NIKKI (Paralegal)	\$535.00	\$275.00	2 - Investigations and Factual Research	11	\$5,885.00	\$3,025.00
				3 - Case Management and Litigation Strategy	1.7	\$909.50	\$467.50
				6 - Pleadings, Briefs and Legal Research	10.3	\$5,510.50	\$2.832.50
				o - Fleadings, bliers and Legar Research	23	\$12,305.00	\$6,325.00
ieff Cabraser Heimann & Bernstein, LLP	BERTRAM, ANNE (Paralegal)	\$360.00	\$275.00	1 - Lead Counsel Duties	4.2	\$1,512.00	\$1,155.00
				2 - Investigations and Factual Research	5.3	\$1,908.00	\$1,457.50
				3 - Case Management and Litigation Strategy	40.8	\$14,688.00	\$1,457.50
				4 - Discovery	10.5	\$3,780.00	\$2,887.50
				6 - Pleadings, Briefs and Legal Research	103.3	\$37,188.00	\$28,407.50
				8 - Experts/Consultants	0.3	\$108.00	\$82.50
ieff Cabraser Heimann & Bernstein, LLP	BILKISS, ABBY (Staff Attorney/Contract)	\$415.00	\$415.00		164.4	\$59,184.00	\$45,210.00
len Gabraser Heimann & Demstein, LLF	BILKISS, ABBT (Stall Attorney/Contract)	\$415.00	\$415.00	3 - Case Management and Litigation Strategy	11	\$4,565.00	\$4,565.00
				4 - Discovery	8.5	\$3,527.50	\$3,527.50
				5 - Document Review	381	\$158,115.00	\$158,115.00
					400.5	\$166,207.50	\$166,207.50
ieff Cabraser Heimann & Bernstein, LLP	BROWN, AIDAN (Paralegal)	\$500.00	\$275.00	2 - Investigations and Factual Research	53.1	\$26,550.00	\$14,602.50
				3 - Case Management and Litigation Strategy	334.7	\$167,350.00	\$92,042.50
				4 - Discovery	119.7	\$59,850.00	\$32,917.50
				6 - Pleadings, Briefs and Legal Research	57.7	\$28,850.00	\$15,867.50
				7 - Court Appearances and Preparation	17.9	\$8,950.00	\$4,922.50
				12 - Settlement	1.3	\$650.00	\$357.50
					584.4	\$292,200.00	\$160,710.00
ieff Cabraser Heimann & Bernstein, LLP	BUDNER, KEVIN (Partner)	\$790.00	\$790.00	3 - Case Management and Litigation Strategy	0.8	\$632.00	\$632.00
				6 - Pleadings, Briefs and Legal Research	2.4	\$1,896.00	\$1,896.00
					3.2	\$2,528.00	\$2,528.00
ieff Cabraser Heimann & Bernstein, LLP	CABRASER, ELIZABETH (Partner)	\$1,460.00	\$895.00	2 - Investigations and Factual Research	3.3	\$4,818.00	\$2,953.50
				3 - Case Management and Litigation Strategy	0.9	\$1,314.00	\$805.50
					4.2	\$6,132.00	\$3,759.00
ieff Cabraser Heimann & Bernstein, LLP	CALANGIAN, MARGIE (Paralegal)	\$535.00	\$275.00	2 - Investigations and Factual Research	0.5	\$267.50	\$137.50
				3 - Case Management and Litigation Strategy	26.8	\$14,338.00	\$7,370.00
				4 - Discovery	13.6	\$7,276.00	\$3,740.00
					40.9	\$21,881.50	\$11,247.50
ieff Cabraser Heimann & Bernstein, LLP	CHINN, VICTORIA (Associate)	\$525.00	\$525.00	1 - Lead Counsel Duties	3.1	\$1,627.50	\$1,627.50
				4 - Discovery	3.9	\$2,047.50	\$2,047.50
				5 - Document Review	297.7	\$156,292.50	\$156,292.50
				6 - Pleadings, Briefs and Legal Research	9.9	\$5,197.50	\$5,197.50
					314.6	\$165,165.00	\$165,165.00
ieff Cabraser Heimann & Bernstein, LLP	CHINN, VICTORIA (Staff Attorney/Contract)	\$525.00	\$415.00	5 - Document Review	134.3	\$70,507.50	\$55,734.50
					134.3	\$70,507.50	\$55,734.50
ieff Cabraser Heimann & Bernstein, LLP	CHIPLOCK, DANIEL (Partner)	\$1,080.00	\$895.00	3 - Case Management and Litigation Strategy	2.2	\$2,376.00	\$1,969.00

Case 2:19-mI-02905-JAK-MRW Document 815-1 Filed 09/22/23 Page 57 of 302 Page ID

Firm	Timekeeper	Standard Hourly Rate	Adjusted Hourly Rate	Task Category	Total Hours Spent by Task	Standard Hourly Lodestar	Reduced Hourly Lodestar
					2.2	\$2,376.00	\$1,969.00
Lieff Cabraser Heimann & Bernstein, LLP	DESAI, NIMISH (Partner)	\$1,010.00	\$895.00	1 - Lead Counsel Duties	1.6	\$1,616.00	\$1,432.00
				2 - Investigations and Factual Research	1.6	\$1,616.00	\$1,432.00
				3 - Case Management and Litigation Strategy	37.6	\$37,976.00	\$33,652.00
				4 - Discovery	0.5	\$505.00	\$447.50
				6 - Pleadings, Briefs and Legal Research	21.6	\$21,816.00	\$19,332.00
				7 - Court Appearances and Preparation	0.7	\$707.00	\$626.50
				8 - Experts/Consultants	68.4	\$69,084.00	\$61,218.00
				12 - Settlement	19.2	\$19,392.00	\$17,184.00
					151.2	\$152,712.00	\$135,324.00
ieff Cabraser Heimann & Bernstein, LLP	EDEN, NICA (Paralegal)	\$455.00	\$275.00	6 - Pleadings, Briefs and Legal Research	1.4	\$637.00	\$385.00
				- · · · · · · · · · · · · · · · · · · ·	1.4	\$637.00	\$385.00
ieff Cabraser Heimann & Bernstein, LLP	GEISSLER, ROGER (Associate)	\$525.00	\$525.00	5 - Document Review	113.7	\$59,692.50	\$59,692.50
					113.7	\$59,692.50	\$59,692.50
ieff Cabraser Heimann & Bernstein, LLP	GEISSLER, ROGER (Staff Attorney/Contract)	\$525.00	\$415.00	3 - Case Management and Litigation Strategy	1	\$525.00	\$415.00
				4 - Discovery	7.5	\$3,937.50	\$3,112.50
				5 - Document Review	1592.5	\$836,062.50	\$660,887.50
					1601	\$840,525.00	\$664,415.00
ieff Cabraser Heimann & Bernstein, LLP	GRANT, ANTHONY (Paralegal)	\$535.00	\$275.00	3 - Case Management and Litigation Strategy	1.4	\$749.00	\$385.00
				4 - Discovery	28	\$14,980.00	\$385.00
				5 - Document Review	48.2	\$25,787.00	\$13,255.00
				5 - Document Review	77.6		
ieff Cabraser Heimann & Bernstein, LLP	GRIFFITH, SPENCER (Paralegal)	\$405.00	\$275.00	3 - Case Management and Litigation Strategy	5.5	\$41,516.00 \$2,227.50	\$21,340.00 \$1,512.50
				3 - Case Management and Litigation Strategy		\$2,227.50	\$1,512.50
ieff Cabraser Heimann & Bernstein, LLP	JONES, KAREN (Staff Attorney/Contract)	\$525.00	\$415.00		5.5		
		020.00	¢110.00	3 - Case Management and Litigation Strategy		\$1,575.00	\$1,245.00
				5 - Document Review	161.4	\$84,735.00	\$66,981.00
ieff Cabraser Heimann & Bernstein, LLP	JORDAN, CHRISTOPHER (Associate)	\$525.00	\$525.00		164.4	\$86,310.00	\$68,226.00
		020.00	4020.00	5 - Document Review	145.2	\$76,230.00	\$76,230.00
ieff Cabraser Heimann & Bernstein, LLP	JORDAN, CHRISTOPHER (Staff Attorney/Contract)	\$525.00	\$415.00		145.2	\$76,230.00	\$76,230.00
		020.00	¢110.00	1 - Lead Counsel Duties	4.5	\$2,362.50	\$1,867.50
				5 - Document Review	1248	\$655,200.00	\$517,920.00
ieff Cabraser Heimann & Bernstein, LLP	KAWAMURA, JENNIFER (Paralegal)	\$510.00	\$275.00		1252.5	\$657,562.50	\$519,787.50
		010.00	\$210.00	6 - Pleadings, Briefs and Legal Research	8	\$4,080.00	\$2,200.00
ieff Cabraser Heimann & Bernstein, LLP	KENFIELD-KELLEHER, MURIEL (Associate)	\$500.00	\$500.00		8	\$4,080.00	\$2,200.00
Callador Homann a Domotom, Ell				1 - Lead Counsel Duties	1.1	\$550.00	\$550.00
				2 - Investigations and Factual Research	5.2	\$2,600.00	\$2,600.00
				3 - Case Management and Litigation Strategy	54.6	\$27,300.00	\$27,300.00
				4 - Discovery	187.6	\$93,800.00	\$93,800.00
				5 - Document Review	41.8	\$20,900.00	\$20,900.00
				6 - Pleadings, Briefs and Legal Research	291.7	\$145,850.00	\$145,850.00
				7 - Court Appearances and Preparation	1.3	\$650.00	\$650.00

Case 2:19-mI-02905-JAK-MRW Document 815-1 Filed 09/22/23 Page 58 of 302 Page ID

Firm	Timekeeper	Standard Hourly Rate	Adjusted Hourly Rate	Task Category	Total Hours Spent by Task	Standard Hourly Lodestar	Reduced Hourly Lodestar
					613	\$306,500.00	\$306,500.00
Lieff Cabraser Heimann & Bernstein, LLP	KRAVATZ, JILLIAN (Paralegal)	\$360.00	\$275.00	3 - Case Management and Litigation Strategy	12.4	\$4,464.00	\$3,410.00
				4 - Discovery	11.2	\$4,032.00	\$3,080.00
				6 - Pleadings, Briefs and Legal Research	9	\$3,240.00	\$2,475.00
					32.6	\$11,736.00	\$8,965.00
ieff Cabraser Heimann & Bernstein, LLP	KRUGER, ERIK (Paralegal)	\$510.00	\$275.00	3 - Case Management and Litigation Strategy	26	\$13,260.00	\$7,150.00
				4 - Discovery	1.3	\$663.00	\$357.50
				6 - Pleadings, Briefs and Legal Research	12.8	\$6,528.00	\$3,520.00
					40.1	\$20,451.00	\$11,027.50
ieff Cabraser Heimann & Bernstein, LLP	LICHTMAN, JASON (Partner)	\$875.00	\$875.00	2 - Investigations and Factual Research	1.4	\$1,225.00	\$1,225.00
				3 - Case Management and Litigation Strategy	5.6	\$4,900.00	\$4,900.00
				4 - Discovery	4.1	\$3,587.50	\$3,587.50
				6 - Pleadings, Briefs and Legal Research	1.4	\$1,225.00	\$1,225.00
				8 - Experts/Consultants	73	\$63,875.00	\$63,875.00
					85.5	\$74,812.50	\$74,812.50
ieff Cabraser Heimann & Bernstein, LLP	LIM, TRACY (Paralegal)	\$465.00	\$275.00	2 - Investigations and Factual Research	0.8	\$372.00	\$220.00
				3 - Case Management and Litigation Strategy	14.5	\$6,742.50	\$3,987.50
				4 - Discovery	0.2	\$93.00	\$55.00
				6 - Pleadings, Briefs and Legal Research	6	\$2,790.00	\$1,650.00
					21.5	\$9,997.50	\$5,912.50
ieff Cabraser Heimann & Bernstein, LLP	MCBRIDE, KATHERINE (Associate)	\$675.00	\$600.00	1 - Lead Counsel Duties	19.7	\$13,297.50	\$11,820.00
				2 - Investigations and Factual Research	22	\$14,850.00	\$13,200.00
				3 - Case Management and Litigation Strategy	176.4	\$119,070.00	\$105,840.00
				4 - Discovery	281.6	\$190,080.00	\$168,960.00
				5 - Document Review	13.3	\$8,977.50	\$7,980.00
				6 - Pleadings, Briefs and Legal Research	950.5	\$641,587.50	\$570,300.00
				7 - Court Appearances and Preparation	93.1	\$62,842.50	\$55,860.00
				8 - Experts/Consultants	9.7	\$6,547.50	\$5,820.00
				12 - Settlement	35.7	\$24,097.50	\$21,420.00
					1602	\$1,081,350.00	\$961,200.00
ieff Cabraser Heimann & Bernstein, LLP	MCBRIDE, KATHERINE (Partner)	\$675.00	\$675.00	1 - Lead Counsel Duties	28.5	\$19,237.50	\$19,237.50
				2 - Investigations and Factual Research	7.3	\$4,927.50	\$4,927.50
				3 - Case Management and Litigation Strategy	77.4	\$52,245.00	\$52,245.00
				4 - Discovery	180.8	\$122,040.00	\$122,040.00
				5 - Document Review	8.5	\$5,737.50	\$5,737.50
				6 - Pleadings, Briefs and Legal Research	149.1	\$100,642.50	\$100,642.50
				7 - Court Appearances and Preparation	57.1	\$38,542.50	\$38,542.50
				8 - Experts/Consultants	2.6	\$1,755.00	\$1,755.00
				12 - Settlement	134.8	\$90,990.00	\$90,990.00
					646.1	\$436,117.50	\$436,117.50
ieff Cabraser Heimann & Bernstein, LLP	MICLUT, ANDREEA (Staff Attorney/Contract)	\$525.00	\$415.00	2 - Investigations and Factual Research	284.8	\$149,520.00	\$118,192.00
				3 - Case Management and Litigation Strategy	3.4	\$1,785.00	\$1,411.00

Case 2:19-mI-02905-JAK-MRW Document 815-1 Filed 09/22/23 Page 59 of 302 Page ID Exhibit B - Summary of Hours and Ledestar Organized by Timekeeper #:25554

Firm	Timekeeper	Standard Hourly Rate	Adjusted Hourly Rate	Task Category	Total Hours Spent by Task	Standard Hourly Lodestar	Reduced Hourly Lodestar
					288.2	\$151,305.00	\$119,603.00
Lieff Cabraser Heimann & Bernstein, LLP	MILORO, SCOTT (Associate)	\$525.00	\$525.00	5 - Document Review	211.4	\$110,985.00	\$110,985.00
					211.4	\$110,985.00	\$110,985.00
ieff Cabraser Heimann & Bernstein, LLP	MILORO, SCOTT (Staff Attorney/Contract)	\$525.00	\$415.00	2 - Investigations and Factual Research	74.8	\$39,270.00	\$31,042.00
				3 - Case Management and Litigation Strategy	105.3	\$55,282.50	\$43,699.50
				4 - Discovery	11.8	\$6,195.00	\$4,897.00
				5 - Document Review	2754.1	\$1,445,902.50	\$1,142,951.50
				8 - Experts/Consultants	6	\$3,150.00	\$2,490.00
					2952	\$1,549,800.00	\$1,225,080.00
ieff Cabraser Heimann & Bernstein, LLP	MUKHERJI, RENEE (Paralegal)	\$535.00	\$275.00	2 - Investigations and Factual Research	1.4	\$749.00	\$385.00
				6 - Pleadings, Briefs and Legal Research	0.9	\$481.50	\$247.50
				o Produngo, Briolo and Logar Recourses	2.3	\$1,230.50	\$632.50
ieff Cabraser Heimann & Bernstein, LLP	MUNOZ, CHRISTOPHER (Paralegal)	\$510.00	\$275.00	1 - Lead Counsel Duties	5	\$2,550.00	\$1,375.00
					5	\$2,550.00	\$1,375.00
eff Cabraser Heimann & Bernstein, LLP	NEE, MAYA (Paralegal)	\$455.00	\$275.00	3 - Case Management and Litigation Strategy	48.9	\$22,249.50	\$13,447.50
				- Case Management and Elligation Strategy	48.9	\$22,249.50	\$13,447.50
eff Cabraser Heimann & Bernstein, LLP	NGUYEN, PHONG-CHAU (Partner)	\$790.00	\$790.00	1 - Lead Counsel Duties	32.4	\$25,596.00	\$15,447.50
				2 - Investigations and Factual Research	5.3	\$4,187.00	\$4,187.00
				3 - Case Management and Litigation Strategy	190.6	\$150,574.00	\$150,574.00
				4 - Discovery	263.3	\$208,007.00	\$208,007.00
				5 - Document Review	0.2	\$158.00	\$158.00
				6 - Pleadings, Briefs and Legal Research	426	\$336,540.00	\$336,540.00
				7 - Court Appearances and Preparation	64.7	\$51,113.00	\$51,113.00
				8 - Experts/Consultants	6.9	\$5,451.00	\$5,451.00
				11 - Appeal	4.6	\$3,634.00	\$3,634.00
				12 - Settlement	156	\$123,240.00	\$123,240.00
					1150	\$908,500.00	\$908,500.00
ieff Cabraser Heimann & Bernstein, LLP	NICOLAOU, JOHN (Partner)	\$745.00	\$745.00	1 - Lead Counsel Duties	6	\$4,470.00	\$4,470.00
				2 - Investigations and Factual Research	25.4	\$18,923.00	\$18,923.00
				3 - Case Management and Litigation Strategy	372.3	\$277,363.50	\$277,363.50
				4 - Discovery	745.8	\$555,621.00	\$555,621.00
				5 - Document Review	224.1	\$166,954.50	\$166,954.50
				6 - Pleadings, Briefs and Legal Research	2365.7	\$1,762,446.50	\$1,762,446.50
				7 - Court Appearances and Preparation	195	\$145,275.00	\$145,275.00
				8 - Experts/Consultants	58	\$43,210.00	\$43,210.00
				12 - Settlement	103.9	\$77,405.50	\$77,405.50
					4096.2	\$3,051,669.00	\$3,051,669.00
eff Cabraser Heimann & Bernstein, LLP	OH, MARISSA (Associate)	\$525.00	\$525.00	5 - Document Review	181.1	\$95,077.50	\$95,077.50
					181.1	\$95,077.50	\$95,077.50
ieff Cabraser Heimann & Bernstein, LLP	OH, MARISSA (Staff Attorney/Contract)	\$415.00	\$415.00	5 - Document Review	1621.8	\$673,047.00	\$673,047.00
					1621.8	\$673,047.00	\$673,047.00
ieff Cabraser Heimann & Bernstein, LLP	OH, MARISSA (Staff Attorney/Contract)	\$525.00	\$415.00	5 - Document Review	903	\$474,075.00	\$374,745.00

Case 2:19-mI-02905-JAK-MRW Document 815-1 Filed 09/22/23 Page 60 of 302 Page ID

Firm	Timekeeper	Standard Hourly Rate	Adjusted Hourly Rate	Task Category	Total Hours Spent by Task	Standard Hourly Lodestar	Reduced Hourly Lodestar
					903	\$474,075.00	\$374,745.00
ieff Cabraser Heimann & Bernstein, LLP	ORSLAND, KRISTIN (Paralegal)	\$405.00	\$275.00	6 - Pleadings, Briefs and Legal Research	6.8	\$2,754.00	\$1,870.00
					6.8	\$2,754.00	\$1,870.00
ieff Cabraser Heimann & Bernstein, LLP	OXMAN, ELLY (Paralegal)	\$535.00	\$275.00	5 - Document Review	0.5	\$267.50	\$137.50
					0.5	\$267.50	\$137.50
ieff Cabraser Heimann & Bernstein, LLP	PUSTILNIK, ALIX (Staff Attorney/Contract)	\$415.00	\$415.00	3 - Case Management and Litigation Strategy	8.9	\$3,693.50	\$3,693.50
				4 - Discovery	396	\$164,340.00	\$164,340.00
					404.9	\$168,033.50	\$168,033.50
ieff Cabraser Heimann & Bernstein, LLP	RAHIMI, FAWAD (Paralegal)	\$535.00	\$275.00	3 - Case Management and Litigation Strategy	36.9	\$19,741.50	\$10,147.50
				4 - Discovery	5.5	\$2,942.50	\$1,512.50
				5 - Document Review	9.2	\$4,922.00	\$2,530.00
					51.6	\$27,606.00	\$14,190.00
ieff Cabraser Heimann & Bernstein, LLP	RUDNICK, JENNIFER (Paralegal)	\$510.00	\$275.00	3 - Case Management and Litigation Strategy	2.5	\$1,275.00	\$687.50
				6 - Pleadings, Briefs and Legal Research	21.2	\$10,812.00	\$5,830.00
					23.7	\$12,087.00	\$6,517.50
ieff Cabraser Heimann & Bernstein, LLP	SELHORST, HANNAH (Paralegal)	\$395.00	\$275.00	2 - Investigations and Factual Research	2.3	\$908.50	\$632.50
				3 - Case Management and Litigation Strategy	19	\$7,505.00	\$5,225.00
				6 - Pleadings, Briefs and Legal Research	26.2	\$10,349.00	\$7,205.00
				o Trodaingo, Bholo and Logar Roboaron	47.5	\$18,762.50	\$13,062.50
ieff Cabraser Heimann & Bernstein, LLP	SHINDELBOWER, JERRY (Staff Attorney/Contract)	\$525.00	\$415.00	5 - Document Review	40	\$21,000.00	\$16,600.00
					40	\$21,000.00	\$16,600.00
ieff Cabraser Heimann & Bernstein, LLP	SIDDIQI, NABILA (Paralegal)	\$470.00	\$275.00	2 - Investigations and Factual Research	2.3	\$1,081.00	\$632.50
				6 - Pleadings, Briefs and Legal Research	0.8	\$376.00	\$220.00
				8 - Experts/Consultants	0.4	\$188.00	\$110.00
					3.5	\$1,645.00	\$962.50
ieff Cabraser Heimann & Bernstein, LLP	STELLINGS, DAVID (Partner)	\$1,230.00	\$895.00	1 - Lead Counsel Duties	84.4	\$103,812.00	\$75,538.00
				2 - Investigations and Factual Research	9.4	\$11,562.00	\$8,413.00
				3 - Case Management and Litigation Strategy	1054.9	\$1.297.527.00	\$944.135.50
				4 - Discovery	129.4	\$159,162.00	\$115,813.00
				6 - Pleadings, Briefs and Legal Research	217.7	\$267,771.00	\$194,841.50
				7 - Court Appearances and Preparation	200.3	\$246,369.00	\$179,268.50
				8 - Experts/Consultants	18.4	\$22,632.00	\$16,468.00
				12 - Settlement	447.8	\$550,794.00	\$400.781.00
					2162.3	\$2,659,629.00	\$1,935,258.50
ieff Cabraser Heimann & Bernstein, LLP	TARPEH, JLE (Paralegal)	\$510.00	\$275.00	2 - Investigations and Factual Research	204.9	\$104,499.00	\$56,347.50
				3 - Case Management and Litigation Strategy	271.7	\$138,567.00	\$74,717.50
				4 - Discovery	26.3	\$13,413.00	\$7,232.50
				6 - Pleadings, Briefs and Legal Research	74	\$37,740.00	\$20,350.00
					576.9	\$294,219.00	\$20,350.00
ieff Cabraser Heimann & Bernstein, LLP	TEXIER, MUNA (Paralegal)	\$535.00	\$275.00	3 - Case Management and Litigation Strategy	7.3	\$3,905.50	\$158,647.50
				4 - Discovery	1.9	\$3,905.50	\$2,007.50
				4 - Discovery	1.9	UC.010.3U	φυΖΖ.Ου

Case 2:19-mI-02905-JAK-MRW Document 815-1 Filed 09/22/23 Page 61 of 302 Page ID #:25556

Firm	Timekeeper	Standard Hourly Rate	Adjusted Hourly Rate	Task Category	Total Hours Spent by Task	Standard Hourly Lodestar	Reduced Hourly Lodestar
					34.9	\$18,671.50	\$9,597.50
Lieff Cabraser Heimann & Bernstein, LLP	TEXIER, RICHARD (Paralegal)	\$510.00	\$275.00	6 - Pleadings, Briefs and Legal Research	4.8	\$2,448.00	\$1,320.00
					4.8	\$2,448.00	\$1,320.00
ieff Cabraser Heimann & Bernstein, LLP	TROUVAIS, BENJAMIN (Paralegal)	\$425.00	\$275.00	2 - Investigations and Factual Research	10	\$4,250.00	\$2,750.00
				6 - Pleadings, Briefs and Legal Research	11.9	\$5,057.50	\$3,272.50
					21.9	\$9,307.50	\$6,022.50
ieff Cabraser Heimann & Bernstein, LLP	TROXEL, BRIAN (Paralegal)	\$510.00	\$275.00	6 - Pleadings, Briefs and Legal Research	22.6	\$11,526.00	\$6,215.00
					22.6	\$11,526.00	\$6,215.00
ieff Cabraser Heimann & Bernstein, LLP	UY, KATRINA (Paralegal)	\$535.00	\$275.00	2 - Investigations and Factual Research	1.8	\$963.00	\$495.00
					1.8	\$963.00	\$495.00
ieff Cabraser Heimann & Bernstein, LLP	WILLIN, MITCHELL (Paralegal)	\$510.00	\$275.00	1 - Lead Counsel Duties	38.5	\$19,635.00	\$10,587.50
				2 - Investigations and Factual Research	146.3	\$74,613.00	\$40,232.50
					184.8	\$94,248.00	\$50,820.00
Podhurst Orseck, P.A.	Clavelo, Tailyn (Staff Attorney/Contract)	\$445.00	\$415.00	6 - Pleadings, Briefs and Legal Research	82.5	\$36,712.50	\$34,237.50
					82.5	\$36,712.50	\$34,237.50
Podhurst Orseck, P.A.	Del Riego, Alissa (Associate)	\$655.00	\$600.00	3 - Case Management and Litigation Strategy	82.2	\$53,841.00	\$49,320.00
				4 - Discovery	28.5	\$18,667.50	\$17,100.00
				6 - Pleadings, Briefs and Legal Research	93.6	\$61,308.00	\$56,160.00
				7 - Court Appearances and Preparation	5.7	\$3,733.50	\$3,420.00
					210	\$137,550.00	\$126,000.00
Podhurst Orseck, P.A.	Fernandez Andes, Chris (Paralegal)	\$345.00	\$275.00	2 - Investigations and Factual Research	4.2	\$1,449.00	\$1,155.00
				6 - Pleadings, Briefs and Legal Research	28.9	\$9,970.50	\$7,947.50
					33.1	\$11,419.50	\$9,102.50
Podhurst Orseck, P.A.	Gravante, John (Partner)	\$755.00	\$755.00	2 - Investigations and Factual Research	4.5	\$3,397.50	\$3,397.50
				3 - Case Management and Litigation Strategy	44.2	\$33,371.00	\$33,371.00
				4 - Discovery	30.9	\$23,329.50	\$23,329.50
				5 - Document Review	1	\$755.00	\$755.00
				6 - Pleadings, Briefs and Legal Research	101.4	\$76,557.00	\$76,557.00
				7 - Court Appearances and Preparation	3.5	\$2,642.50	\$2,642.50
				12 - Settlement	7	\$5,285.00	\$5,285.00
					192.5	\$145,337.50	\$145,337.50
Podhurst Orseck, P.A.	Iliana Yarzabal (Paralegal)	\$345.00	\$275.00	4 - Discovery	1.2	\$414.00	\$330.00
				12 - Settlement	2	\$690.00	\$550.00
					3.2	\$1,104.00	\$880.00
Podhurst Orseck, P.A.	Levy, Nathalie (Staff Attorney/Contract)	\$590.00	\$415.00	3 - Case Management and Litigation Strategy	20.1	\$11,859.00	\$8,341.50
				6 - Pleadings, Briefs and Legal Research	81.2	\$47,908.00	\$33,698.00
					101.3	\$59,767.00	\$42,039.50
Podhurst Orseck, P.A.	Lopez, Alejandro (Staff Attorney/Contract)	\$590.00	\$415.00	3 - Case Management and Litigation Strategy	0.5	\$295.00	\$207.50
					0.5	\$295.00	\$207.50
Podhurst Orseck, P.A.	Marston, Victoria (Staff Attorney/Contract)	\$445.00	\$415.00	6 - Pleadings, Briefs and Legal Research	90	\$40,050.00	\$37,350.00
					90	\$40,050.00	\$37,350.00
Podhurst Orseck, P.A.	Pell, Stephanie (Staff Attorney/Contract)	\$415.00	\$415.00	3 - Case Management and Litigation Strategy	2	\$830.00	\$830.00

Case 2:19-mI-02905-JAK-MRW Document 815-1 Filed 09/22/23 Page 62 of 302 Page ID Exhibit B - Summary of Hours and Lodgestar Organized by Timekeeper #:25557

Firm							
	-	Que la Ulanda Data			Total Hours Spent by		B. I
FIRM	Timekeeper	Standard Hourly Rate	Adjusted Hourly Rate	Task Category	Task 242.5	Standard Hourly Lodestar	Reduced Hourly Lodestar \$100,637.50
				5 - Document Review	242.5	\$100,637.50 \$101,467.50	\$100,837.50
Podhurst Orseck, P.A.	Pell, Stephanie (Staff Attorney/Contract)	\$445.00	\$415.00	2 - Investigations and Factual Research	0.5	\$222.50	\$207.50
				3 - Case Management and Litigation Strategy	10	\$4,450.00	\$4,150.00
				4 - Discovery	1	\$445.00	\$415.00
				5 - Document Review	221	\$98,345.00	\$91,715.00
				6 - Pleadings, Briefs and Legal Research	97.5	\$43,387.50	\$40,462.50
				0 - Fleadings, bliefs and Legal Research	330	\$146,850.00	\$136,950.00
Podhurst Orseck, P.A.	Penelas, Christopher (Paralegal)	\$345.00	\$275.00	2 - Investigations and Factual Research	4.4	\$1,518.00	\$1,210.00
			• • • •				
				6 - Pleadings, Briefs and Legal Research	14.4	\$4,968.00 \$6,486.00	\$3,960.00 \$5,170.00
Podhurst Orseck, P.A.	Prieto, Peter (Partner)	\$1,050.00	\$895.00	2. Cons Management and Litization Stateme	16.3	\$17,115.00	\$14,588.50
		• • • • • • •		3 - Case Management and Litigation Strategy			
				4 - Discovery 5 - Document Review	0.5	\$1,575.00	\$1,342.50
				6 - Pleadings, Briefs and Legal Research	11.3	\$11,865.00 \$2,835.00	\$10,113.50
				7 - Court Appearances and Preparation	2.7		\$2,416.50
				12 - Settlement	1.5	\$1,575.00	\$1,342.50
Podhurst Orseck, P.A.	Rafaeli, Joey (Staff Attorney/Contract)	\$590.00	\$415.00		33.8	\$35,490.00	\$30,251.00
-ounuist Orseck, P.A.	Kalaeli, Joey (Stall Attorney/Contract)	\$390.00	\$415.00	6 - Pleadings, Briefs and Legal Research	34.7	\$20,473.00	\$14,400.50
Podhurst Orseck, P.A.	Seculate Matt (Staff Attageness(Contract))	\$755.00	¢445.00		34.7	\$20,473.00	\$14,400.50
Podnurst Orseck, P.A.	Spulak, Matt (Staff Attorney/Contract)	\$755.00	\$415.00	5 - Document Review	5	\$3,775.00	\$2,075.00
				6 - Pleadings, Briefs and Legal Research	77	\$58,135.00	\$31,955.00
					82	\$61,910.00	\$34,030.00
Podhurst Orseck, P.A.	Wahab, Chafic (Staff Attorney/Contract)	\$590.00	\$415.00	6 - Pleadings, Briefs and Legal Research	120.2	\$70,918.00	\$49,883.00
					120.2	\$70,918.00	\$49,883.00
Podhurst Orseck, P.A.	Weinshall, Matt (Partner)	\$755.00	\$755.00	3 - Case Management and Litigation Strategy	8.2	\$6,191.00	\$6,191.00
				4 - Discovery	0.5	\$377.50	\$377.50
				6 - Pleadings, Briefs and Legal Research	96.9	\$73,159.50	\$73,159.50
				7 - Court Appearances and Preparation	2.7	\$2,038.50	\$2,038.50
				12 - Settlement	1.5	\$1,132.50	\$1,132.50
					109.8	\$82,899.00	\$82,899.00
Podhurst Orseck, P.A.	Yarzabal, Iliana (Paralegal)	\$345.00	\$275.00	2 - Investigations and Factual Research	5.8	\$2,001.00	\$1,595.00
				3 - Case Management and Litigation Strategy	131.9	\$45,505.50	\$36,272.50
				4 - Discovery	66.3	\$22,873.50	\$18,232.50
				6 - Pleadings, Briefs and Legal Research	18	\$6,210.00	\$4,950.00
				12 - Settlement	0.2	\$69.00	\$55.00
					222.2	\$76,659.00	\$61,105.00
Pritzker Levine LLP	Caracuzzo, Bethany (Partner)	\$950.00	\$895.00	3 - Case Management and Litigation Strategy	8.6	\$8,170.00	\$7,697.00
				6 - Pleadings, Briefs and Legal Research	29.5	\$28,025.00	\$26,402.50
					38.1	\$36,195.00	\$34,099.50
Pritzker Levine LLP	Corbitt, Caroline (Associate)	\$725.00	\$600.00	2 - Investigations and Factual Research	0.7	\$507.50	\$420.00
				3 - Case Management and Litigation Strategy	12.7	\$9,207.50	\$7,620.00

Case 2:19-mI-02905-JAK-MRW Document 815-1 Filed 09/22/23 Page 63 of 302 Page ID

Firm	Timekeeper	Standard Hourly Rate	Adjusted Hourly Rate	Task Category	Total Hours Spent by Task	Standard Hourly Lodestar	Reduced Hourly Lodestar
				6 - Pleadings, Briefs and Legal Research	8.4	\$6,090.00	\$5,040.00
					21.8	\$15,805.00	\$13,080.00
Pritzker Levine LLP	Dowaliby, Joanna (Paralegal)	\$295.00	\$275.00	3 - Case Management and Litigation Strategy	0.8	\$236.00	\$220.00
					0.8	\$236.00	\$220.00
Pritzker Levine LLP	Haggarty, Heather (Associate)	\$850.00	\$600.00	2 - Investigations and Factual Research	3	\$2,550.00	\$1,800.00
				3 - Case Management and Litigation Strategy	38.9	\$33,065.00	\$23,340.00
				4 - Discovery	0.2	\$170.00	\$120.00
				6 - Pleadings, Briefs and Legal Research	48	\$40,800.00	\$28,800.00
					90.1	\$76,585.00	\$54,060.00
ritzker Levine LLP	Levine, Jonathan (Partner)	\$1,100.00	\$895.00	2 - Investigations and Factual Research	0.3	\$330.00	\$268.50
				3 - Case Management and Litigation Strategy	129.3	\$142,230.00	\$115,723.50
				4 - Discovery	15.3	\$16,830.00	\$13,693.50
				6 - Pleadings, Briefs and Legal Research	97.5	\$107,250.00	\$87,262.50
				7 - Court Appearances and Preparation	32.8	\$36,080.00	\$29,356.00
					275.2	\$302,720.00	\$246,304.00
ritzker Levine LLP	Pritzker, Elizabeth (Partner)	\$1,100.00	\$895.00	2 - Investigations and Factual Research	1	\$1,100.00	\$895.00
				3 - Case Management and Litigation Strategy	9.1	\$10,010.00	\$8,144.50
				6 - Pleadings, Briefs and Legal Research	7.8	\$8,580.00	\$6.981.00
				o Fieldings, biels and Edgar Research	17.9	\$19,690.00	\$16,020.50
ritzker Levine LLP	Whitney, Anne (Associate)	\$415.00	\$415.00	3 - Case Management and Litigation Strategy	9.4	\$3,901.00	\$3,901.00
				5 - Document Review	74.1	\$30,751.50	\$30,751.50
				6 - Pleadings, Briefs and Legal Research	5.4	\$2,241.00	\$2,241.00
				o Fieldings, biels and Edgar Research	88.9	\$36,893.50	\$36,893.50
obbins Geller Rudman and Dowd LLP	Alperstein, Jason (Partner)	\$840.00	\$840.00	3 - Case Management and Litigation Strategy	0.3	\$252.00	\$252.00
				4 - Discovery	2.8	\$2.352.00	\$2.352.00
				6 - Pleadings, Briefs and Legal Research	274.7	\$230,748.00	\$230,748.00
				7 - Court Appearances and Preparation	1	\$840.00	\$840.00
				r - court Appearances and r reparation	278.8	\$234,192.00	\$234,192.00
obbins Geller Rudman and Dowd LLP	Beall, Bradley (Associate)	\$515.00	\$515.00	6 - Pleadings, Briefs and Legal Research	527.2	\$271,508.00	\$271,508.00
				o Fieldings, biels and Edgar Research	527.2	\$271,508.00	\$271,508.00
obbins Geller Rudman and Dowd LLP	Brandon, Kelley (Paralegal)	\$325.00	\$275.00	2 - Investigations and Factual Research	11.5	\$3,737.50	\$3,162.50
					11.5	\$3,737.50	\$3,162.50
obbins Geller Rudman and Dowd LLP	Brito, Nicolle (Associate)	\$675.00	\$600.00	6 - Pleadings, Briefs and Legal Research	28.9	\$19,507.50	\$17,340.00
					28.9	\$19,507.50	\$17,340.00
obbins Geller Rudman and Dowd LLP	Cohen, Alexander (Associate)	\$535.00	\$535.00	6 - Pleadings, Briefs and Legal Research	35.6	\$19,046.00	\$19,046.00
				o meaulitys, briefs and Legal Research	35.6	\$19,046.00	\$19,046.00
obbins Geller Rudman and Dowd LLP	Curtiss, Brooke (Staff Attorney/Contract)	\$440.00	\$415.00	3 - Case Management and Litigation Strategy	6.1	\$19,046.00	\$19,046.00
				6 - Pleadings, Briefs and Legal Research	1.1	\$2,884.00	\$456.50
				o - rieauniys, bileis and Legal ResedfCh	7.2	\$3,168.00	\$456.50
obbins Geller Rudman and Dowd LLP	Davidson, Stuart (Partner)	\$1,030.00	\$895.00	6 - Pleadings, Briefs and Legal Research	0.2	\$3,168.00	\$2,988.00
				o - Fleadings, briefs and Legal Research	0.2	\$206.00	\$179.00
Robbins Geller Rudman and Dowd LLP	Davis, Alina (Associate)	\$675.00	\$600.00		0.2	\$206.00	\$179.00

Case 2:19-mI-02905-JAK-MRW Document 815-1 Filed 09/22/23 Page 64 of 302 Page ID

Firm	Timekeeper	Standard Hourly Rate	Adjusted Hourly Rate	Task Category	Total Hours Spent by Task	Standard Hourly Lodestar	Reduced Hourly Lodestar
					0.6	\$405.00	\$360.00
Robbins Geller Rudman and Dowd LLP	Dearman, Mark (Partner)	\$1,070.00	\$895.00	2 - Investigations and Factual Research	3.8	\$4,066.00	\$3,401.00
				3 - Case Management and Litigation Strategy	26.7	\$28,569.00	\$23,896.50
				4 - Discovery	6.5	\$6,955.00	\$5,817.50
				6 - Pleadings, Briefs and Legal Research	97.3	\$104,111.00	\$87,083.50
				7 - Court Appearances and Preparation	33.4	\$35,738.00	\$29,893.00
					167.7	\$179,439.00	\$150,091.50
Robbins Geller Rudman and Dowd LLP	Geller, Paul (Partner)	\$1,375.00	\$895.00	3 - Case Management and Litigation Strategy	3.5	\$4,812.50	\$3,132.50
				6 - Pleadings, Briefs and Legal Research	9.4	\$12,925.00	\$8,413.00
				7 - Court Appearances and Preparation	0.1	\$137.50	\$89.50
					13	\$17,875.00	\$11,635.00
obbins Geller Rudman and Dowd LLP	Hanson, Katina (Paralegal)	\$395.00	\$275.00	3 - Case Management and Litigation Strategy	61.8	\$24,411.00	\$16,995.00
				6 - Pleadings, Briefs and Legal Research	74.4	\$29,388.00	\$20,460.00
				7 - Court Appearances and Preparation	3.8	\$1,501.00	\$1,045.00
					140	\$55,300.00	\$38,500.00
Robbins Geller Rudman and Dowd LLP	Jensen, Rachel (Partner)	\$960.00	\$895.00	3 - Case Management and Litigation Strategy	2	\$1,920.00	\$1,790.00
				4 - Discovery	4.1	\$3,936.00	\$3,669.50
				6 - Pleadings, Briefs and Legal Research	37.4	\$35,904.00	\$33,473.00
				7 - Court Appearances and Preparation	4.8	\$4,608.00	\$4,296.00
				Court Appearances and Preparation	48.3	\$46,368.00	\$43,228.50
Robbins Geller Rudman and Dowd LLP	Marenco, Ricardo (Associate)	\$540.00	\$540.00	2 - Investigations and Factual Research	5.3	\$2,862.00	\$2,862.00
				3 - Case Management and Litigation Strategy	27.9	\$15,066.00	\$15,066.00
				6 - Pleadings, Briefs and Legal Research	140.5	\$75,870.00	\$75,870.00
				7 - Court Appearances and Preparation	140.5	\$540.00	\$540.00
				7 - Court Appearances and Freparation	174.7	\$94,338.00	\$94.338.00
Robbins Geller Rudman and Dowd LLP	Puerto, Patricia (Paralegal)	\$395.00	\$275.00	2 - Investigations and Factual Research	1.5	\$592.50	\$412.50
					9.1	\$3,594,50	\$2,502,50
				3 - Case Management and Litigation Strategy	7.5	\$3,594.50	\$2,062.50
				6 - Pleadings, Briefs and Legal Research	18.1	\$2,962.50	\$2,082.50
Robbins Geller Rudman and Dowd LLP	Sawyer, Maxwell (Associate)	\$475.00	\$475.00	2. Cons Management and Litization Chatam	0.2	\$95.00	\$4,977.50
			• • • •	3 - Case Management and Litigation Strategy 4 - Discovery	4.8	\$95.00	\$95.00
					323.9	\$2,280.00	\$2,280.00
				6 - Pleadings, Briefs and Legal Research	0.6	\$153,852.50	\$153,852.50
				7 - Court Appearances and Preparation	329.5	\$285.00	\$285.00
Robbins Geller Rudman and Dowd LLP	Tack, Deborah (Paralegal)	\$395.00	\$275.00	2. Case Management and Litization Crast			
				3 - Case Management and Litigation Strategy	9.4	\$3,713.00	\$2,585.00
				6 - Pleadings, Briefs and Legal Research	7.7	\$3,041.50	\$2,117.50
obins Kaplan, LLP	Adler, Nicholas J. (Paralegal)	\$435.00	\$275.00	2. Investigations and Equit of Descent	17.1	\$6,754.50	\$4,702.50
				2 - Investigations and Factual Research	1.5	\$652.50	\$412.50
obins Kaplan, LLP	Hurt, J. Austin (Of Counsel)	\$745.00	\$745.00		1.5	\$652.50	\$412.50
		4. 10.00	÷. 10100	2 - Investigations and Factual Research	48.4	\$36,058.00	\$36,058.00
				3 - Case Management and Litigation Strategy	223.5	\$166,507.50	\$166,507.50

Case 2:19-mI-02905-JAK-MRW Document 815-1 Filed 09/22/23 Page 65 of 302 Page ID


Firm	Timekeeper	Standard Hourly Rate	Adjusted Hourly Rate	Task Category	Total Hours Spent by Task	Standard Hourly Lodestar	Reduced Hourly Lodestar
				5 - Document Review	2	\$1,490.00	\$1,490.00
				6 - Pleadings, Briefs and Legal Research	581.6	\$433,292.00	\$433,292.00
				7 - Court Appearances and Preparation	4.9	\$3,650.50	\$3,650.50
					1019.8	\$759,751.00	\$759,751.00
Robins Kaplan, LLP	Hurt, J. Austin (Partner)	\$705.00	\$705.00	4 - Discovery	9.6	\$6,768.00	\$6,768.00
					9.6	\$6,768.00	\$6,768.00
Robins Kaplan, LLP	Kozen, Geoffrey H. (Associate)	\$990.00	\$600.00	6 - Pleadings, Briefs and Legal Research	171.2	\$169,488.00	\$102,720.00
				o Treadings, Breis and Eegan Research	171.2	\$169,488.00	\$102,720.00
Robins Kaplan, LLP	Larson, Tamara L. (Staff Attorney/Contract)	\$365.00	\$365.00	5 - Document Review	0.1	\$36.50	\$36.50
					0.1	\$36.50	\$36.50
Robins Kaplan, LLP	Nadem, Kathleen M. (Staff Attorney/Contract)	\$255.00	\$255.00	2. Investigations and Eastern Descent			
			• • • • • •	2 - Investigations and Factual Research	3.6	\$918.00	\$918.00
Robins Kaplan, LLP	Pacelli, Michael J. (Associate)	\$795.00	\$600.00		3.6	\$918.00	\$918.00
				2 - Investigations and Factual Research	0.7	\$556.50	\$420.00
				3 - Case Management and Litigation Strategy	73.1	\$58,114.50	\$43,860.00
				4 - Discovery	106.3	\$84,508.50	\$63,780.00
				6 - Pleadings, Briefs and Legal Research	650.2	\$516,909.00	\$390,120.00
				7 - Court Appearances and Preparation	10	\$7,950.00	\$6,000.00
	Deriver Ann M. (Developer)	¢ (10.00	#075 00		840.3	\$668,038.50	\$504,180.00
Robins Kaplan, LLP	Potter, Ann M. (Paralegal)	\$410.00	\$275.00	2 - Investigations and Factual Research	30.5	\$12,505.00	\$8,387.50
				3 - Case Management and Litigation Strategy	13.4	\$5,494.00	\$3,685.00
				4 - Discovery	14.6	\$5,986.00	\$4,015.00
				6 - Pleadings, Briefs and Legal Research	20.6	\$8,446.00	\$5,665.00
					79.1	\$32,431.00	\$21,752.50
Robins Kaplan, LLP	Slaughter, Stacey P. (Partner)	\$895.00	\$895.00	3 - Case Management and Litigation Strategy	2.6	\$2,327.00	\$2,327.00
				4 - Discovery	0.1	\$89.50	\$89.50
					2.7	\$2,416.50	\$2,416.50
Robins Kaplan, LLP	Slaughter, Stacey P. (Partner)	\$1,095.00	\$895.00	2 - Investigations and Factual Research	5.6	\$6,132.00	\$5,012.00
				3 - Case Management and Litigation Strategy	97.9	\$107,200.50	\$87,620.50
				4 - Discovery	44.4	\$48,618.00	\$39,738.00
				5 - Document Review	1.6	\$1,752.00	\$1,432.00
				6 - Pleadings, Briefs and Legal Research	321	\$351,495.00	\$287,295.00
				7 - Court Appearances and Preparation	41.3	\$45,223.50	\$36,963.50
					511.8	\$560,421.00	\$458,061.00
Robins Kaplan, LLP	Sottorff, Felipe (Staff Attorney/Contract)	\$255.00	\$255.00	2 - Investigations and Factual Research	3	\$765.00	\$765.00
					3	\$765.00	\$765.00
Robins Kaplan, LLP	Zabel, Richard R. (Paralegal)	\$930.00	\$275.00	6 - Pleadings, Briefs and Legal Research	3.7	\$3,441.00	\$1,017.50
					3.7	\$3,441.00	\$1,017.50
Seeger Weiss LLP	Arteaga, Alexandra (Paralegal)	\$395.00	\$275.00	3 - Case Management and Litigation Strategy	3.6	\$1,422.00	\$990.00
					3.6	\$1,422.00	\$990.00
Seeger Weiss LLP	Ayers, Christopher (Partner)	\$1,075.00	\$895.00	3 - Case Management and Litigation Strategy	5.4	\$5,805.00	\$4,833.00
				4 - Discovery	8.5	\$9,137.50	\$7,607.50
					13.9	\$14,942.50	\$12,440.50

Case 2:19-mI-02905-JAK-MRW Document 815-1 Filed 09/22/23 Page 66 of 302 Page ID Exhibit B - Summary of Hours and Lodestar Organized by Timekeeper #:25501

Firm	Timekeeper	Standard Hourly Rate	Adjusted Hourly Rate	Task Category	Total Hours Spent by Task	Standard Hourly Lodestar	Reduced Hourly Lodestar
Seeger Weiss LLP	Azarian, Nicole (Paralegal)	\$275.00	\$275.00	4 - Discovery	1	\$275.00	\$275.00
					1	\$275.00	\$275.00
Seeger Weiss LLP	Christopher A. Seeger (Partner)	\$985.00	\$895.00	3 - Case Management and Litigation Strategy	1.5	\$1,477.50	\$1,342.50
					1.5	\$1,477.50	\$1,342.50
Seeger Weiss LLP	Christopher Ayers (Partner)	\$1,075.00	\$895.00	2 - Investigations and Factual Research	3.8	\$4,085.00	\$3,401.00
				3 - Case Management and Litigation Strategy	24.1	\$25,907.50	\$21,569.50
				4 - Discovery	19.9	\$21,392.50	\$17,810.50
				6 - Pleadings, Briefs and Legal Research	26.3	\$28,272.50	\$23,538.50
				8 - Experts/Consultants	4	\$4,300.00	\$3,580.00
					78.1	\$83,957.50	\$69,899.50
Seeger Weiss LLP	Jennifer Scullion (Partner)	\$850.00	\$850.00	3 - Case Management and Litigation Strategy	0.5	\$425.00	\$425.00
					0.5	\$425.00	\$425.00
Seeger Weiss LLP	Leslie Kramer (Paralegal)	\$295.00	\$275.00	2 - Investigations and Factual Research	15.1	\$4,454.50	\$4,152.50
				3 - Case Management and Litigation Strategy	19.5	\$5,752.50	\$5,362.50
				4 - Discovery	19.3	\$5,693.50	\$5,307.50
				6 - Pleadings, Briefs and Legal Research	33.7	\$9,941.50	\$9,267.50
					87.6	\$25,842.00	\$24,090.00
Seeger Weiss LLP	Safdar, Humaira (Associate)	\$525.00	\$525.00	4 - Discovery	0.6	\$315.00	\$315.00
					0.6	\$315.00	\$315.00
Seeger Weiss LLP	Scullion, Jennifer (Partner)	\$850.00	\$850.00	3 - Case Management and Litigation Strategy	3.3	\$2,805.00	\$2,805.00
					3.3	\$2,805.00	\$2,805.00
Seeger Weiss LLP	Tawil, David (Associate)	\$675.00	\$600.00	4 - Discovery	10.8	\$7,290.00	\$6,480.00
					10.8	\$7,290.00	\$6,480.00
Seeger Weiss LLP	Tyjer, Sabrina (Paralegal)	\$395.00	\$275.00	4 - Discovery	4.5	\$1,777.50	\$1,237.50
					4.5	\$1,777.50	\$1,237.50
		GRAND TOTALS:			69602.5	\$43,214,303.00	\$38,644,811.50

Case 2:19-ml-02905-JAK-MRW Document 815-1 Filed 09/22/23 Page 67 of 302 Page ID #:25562

EXHIBIT C



ELM Solutions

2022 Real Rate Report®

The industry's leading analysis of law firm rates, trends, and practices







Report Editor

Jeffrey Solomon Senior Director, Product Management Legal Analytics, Wolters Kluwer ELM Solutions

Lead Data Analysts

Carol Au Business Systems Quantitative Analyst Wolters Kluwer ELM Solutions

Pankaj Saha Data Engineer Wolters Kluwer ELM Solutions

ELM Solutions Creative

David Andrews Senior Graphic Designer Wolters Kluwer ELM Solutions

Contributing Analysts and Authors

Jason Bender Legal Analytics Product Manager Wolters Kluwer ELM Solutions

Nathan Cemenska

Associate Director, Product Management Wolters Kluwer ELM Solutions

Haemi Jung Strategic Business Intelligence Manager Wolters Kluwer ELM Solutions

Margie Sleboda Lead Technology Product Manager Wolters Kluwer ELM Solutions

Executive Sponsor

Barry Ader Vice President, Product Management and Marketing Wolters Kluwer ELM Solutions

© 2004 - 2022 Wolters Kluwer ELM Solutions. All rights reserved. This material may not be reproduced, displayed, modified, or distributed in any form without the express prior written permission of the copyright holders. To request permission, please contact:

ELM Solutions, a Wolters Kluwer business 115 Glastonbury Boulevard, Suite 102 Glastonbury, CT 06033 United States ATTN: Marketing +1-860-549-8795

LEGAL CAVEAT

Wolters Kluwer ELM Solutions has worked to ensure the accuracy of the information in this report; however, Wolters Kluwer ELM Solutions cannot guarantee the accuracy of the information or analyses in all cases. Wolters Kluwer ELM Solutions is not engaged in rendering legal, accounting, or other professional services. This report should not be construed as professional advice on any particular set of facts or circumstances. Wolters Kluwer ELM Solutions is not responsible for any claims or losses that may arise from any errors or omissions in this report or from reliance upon any recommendation made in this report.

#:25565

Table of Contents - 2022 Real Rate Report

A Letter to Our Readers • 4

Report Use Considerations • 5

Section I: High-Level Data Cuts • 8

- Partners, Associates, and Paralegals
- Partners, Associates, and Paralegals by Practice Area and Matter Type
- Partners and Associates by City
- Partners and Associates by City and Matter Type
- Partners by City and Years of Experience
- Associates by City and Years of Experience
- Partners and Associates by Firm Size and Matter Type

Section II: Industry Analysis • 63

- Partners, Associates, and Paralegals by Industry Group
- Partners and Associates by Industry Group and Matter Type
- Basic Materials and Utilities
- Consumer Goods
- Consumer Services
- Financials (Excluding Insurance)
- Health Care
- Industrials
- Technology and Telecommunications

Section III: Practice Area Analysis • 84

- Bankruptcy and Collections
- Commercial
- Corporate: Mergers, Acquisitions, and Divestitures
- Corporate: Regulatory and Compliance
- Corporate: Other
- Employment and Labor
- Environmental
- Finance and Securities
- General Liability (Litigation Only)
- Insurance Defense (Litigation Only)
- Intellectual Property: Patents
- Intellectual Property: Trademarks
- Intellectual Property: Other
- Real Estate

Section IV: In-Depth Analysis for Select US Cities • 172

- Boston, MA
- Chicago, IL
- Los Angeles, CA
- New York, NY
- Philadelphia, PA
- San Francisco, CA
- Washington, DC

Section V: International Analysis • 191

Section VI: Matter Staffing Analysis • 221

Appendix: Data Methodology • 226

A Letter to Our Readers

Welcome to the Wolters Kluwer ELM Solutions Real Rate Report®, the industry's leading data-driven benchmark report for lawyer rates.

Our Real Rate Report has been a relied upon data analytics resource to the legal industry since its inception in 2010 and continues to evolve. The Real Rate Report is powered by the Wolters Kluwer ELM Solutions LegalVIEW® data warehouse, which has grown to include \$155B+ in anonymized legal data.

Last year, we launched our LegalVIEW Insights report series, which presented the first-of-its-kind legal analysis of total outside spend, vendor counts, staffing ratios, and other matters. This year, LegalVIEW Insights has gone even deeper into these issues and, together with the Real Rate Report, is a great tool to benchmark performance and improve from there.

The legal services industry relies on internal analytics and the use of external data resources, such as the LegalVIEW data warehouse, to support legal management strategies. The depth and details of the data in the Real Rate Report enable you to better benchmark and make more informed investment and resourcing decisions for your organization.

As with past Real Rate Reports, all of the data analyzed are from corporations' and law firms' e-billing and time management solutions. We have included lawyer and paralegal rate data filtered by specific practice and sub-practice areas, metropolitan areas, and types of matters to give legal departments and law firms greater ability to pinpoint areas of opportunity. We strive to make the Real Rate Report a valuable and actionable reference tool for legal departments and law firms.

As always, we welcome your comments and suggestions on what information would make this publication more valuable to you. We thank our data contributors for participating in this program. And we thank you for making Wolters Kluwer ELM Solutions your trusted partner for legal industry domain expertise, data, and analytics and look forward to continuing to provide market-leading, expert solutions that deliver the best business outcomes for collaboration among legal departments and law firms.

Sincerely,

l a

Barry Ader Vice President, Product Management and Marketing Wolters Kluwer ELM Solutions

#:25567

Report Use Considerations

2022 Real Rate Report

- Examines law firm rates over time
- Identifies rates by location, experience, firm size, areas of expertise, industry, and timekeeper role (i.e., partner, associate, and paralegal)
- Itemizes variables that drive rates up or down

All the analyses included in the report derive from the actual rates charged by law firm professionals as recorded on invoices submitted and approved for payment.

Examining real, approved rate information, along with the ranges of those rates and their changes over time, highlights the role these variables play in driving aggregate legal cost and income. The analyses can energize questions for both corporate clients and law firm principals.

Clients might ask whether they are paying the right amount for different types of legal services, while law firm principals might ask whether they are charging the right amount for legal services and whether to modify their pricing approach.

Some key factors¹ that drive rates²:

Attorney location - Lawyers in urban and major metropolitan areas tend to charge more when compared with lawyers in rural areas or small towns.

Litigation complexity - The cost of representation will be higher if the case is particularly complex or timeconsuming; for example, if there are a large number of documents to review, many witnesses to depose, and numerous procedural steps, the case is likely to cost more (regardless of other factors like the lawyer's level of experience).

Years of experience and reputation - A more experienced, higher-profile lawyer is often going to charge more, but absorbing this higher cost at the outset may make more sense than hiring a less expensive lawyer who will likely take time and billable hours to come up to speed on unfamiliar legal and procedural issues.

Overhead - The costs associated with the firm's support network (paralegals, clerks, and assistants), document preparation, consultants, research, and other expenses.

Firm size – The rates can increase if the firm is large and has various timekeeper roles at the firm. For example, the cost to work with an associate or partner at a larger firm will be higher compared to a firm that has one to two associates and a paralegal.

¹ David Goguen, J.D., University of San Francisco School of Law (2020) Guide to Legal Services Billing Retrieved from:

https://www.lawyers.com/legal-info/research/guide-to-legal-services-billing-rates.html

² Source: 2018 RRR. Factor order validated in multiple analyses since 2010

Filed 09/22/23 Page 73 of 302 Page ID

Partner with the leader in AI-powered bill review LegalVIEW[®] BillAnalyzer

Many vendors claim to have an advanced and innovative AI model; however, only BillAnalyzer leverages the most extensive industry database, expertise, and AI models to provide the best outcomes for your spend management program.

- Builds a custom Al model based on your guidelines
- Over 100 data scientists, 400 compliance experts, and 50 process experts support the BillAnalyzer AI model
- Industry and peer guideline benchmarking

- \checkmark
- Leverages industryleading \$155B+ in legal performance data
- Uses your actual historical data to train and optimize your custom AI model



Surveys past billing in review to evaluate historical patterns

The benefits you can expect to realize from LegalVIEW BillAnalyzer include:



Control legal spend with up to 10% cost savings



Deliver up to 20% increase in billing guideline compliance



Optimize resources so attorneys can focus on higher value work

elmsolutionssales@wolterskluwer.com 1 800 780 3681 (Toll-free)

www.wolterskluwer.com



When you have to be right

Mastering spend. Totally.

Supercharged cost management

Maximize compliance, minimize spend leakage

Better analytics, smarter decisions

Act on insights from advanced analytics

Complete visibility

Visibility and management of all vendor invoices

Wolters Kluwer ELM Solutions redefines spend management and takes it to the next level with total spend management. By incorporating our artificial intelligence and advanced analytics solutions into your spend management program, you can push the very boundaries of cost savings, billing compliance, engagement with outside counsel, and the value of what your legal department delivers to your organization.

elmsolutionssales@wolterskluwer.com 1 800 780 3681 (Toll-free)

www.wolterskluwer.com



When you have to be right

Case 2:19-ml-02905-JAK-MRW Document 815-1 Filed 09/22/23 Page 75 of 302 Page ID

Section I: High-Level Data Cuts

All data and analysis based on <u>data collected thru Q2 2022</u>

Section I: High-Level Data Cuts

- - -

Partners, Associates, and Paralegals By Role

2022 - Real Rates						Trend Ana	lysis - Mean
Role	n	First Quartile	Median	Third Quartile	2022	2021	2020
Partner	10592	\$430	\$653	\$969	\$749	\$738	\$705
Associate	9930	\$329	\$485	\$703	\$546	\$541	\$503
Paralegal	4215	\$150	\$225	\$325	\$247	\$244	\$232

Real Rate Report | 2022 9

Case 2:19-ml-02905-JAK-MRW Document 815-1 Filed 09/22/23 Page 77 of 302 Page ID

#:25572

Section I: High-Level Data Cuts

Cities

2022 - Real Ra	tes for Associa	te and Pa	rtner				Trer	nd Analys	is - Mean
City	Matter Type	Role	n	First Quartile	Median	Third Quartile	2022	2021	2020
Albany NY	Non-Litigation	Partner	17	\$288	\$288	\$305	\$322	\$322	\$354
		Associate	15	\$234	\$240	\$243	\$237	\$235	\$233
Atlanta GA	Litigation	Partner	103	\$391	\$525	\$745	\$568	\$513	\$554
		Associate	116	\$262	\$345	\$486	\$382	\$349	\$361
	Non-Litigation	Partner	220	\$478	\$665	\$871	\$700	\$663	\$636
		Associate	201	\$370	\$450	\$618	\$504	\$468	\$443
Austin TX	Litigation	Partner	25	\$491	\$643	\$913	\$696	\$668	\$579
		Associate	21	\$318	\$463	\$659	\$497	\$492	\$481
	Non-Litigation	Partner	73	\$409	\$450	\$608	\$526	\$511	\$510
		Associate	50	\$319	\$401	\$625	\$450	\$373	\$390
Baltimore MD	Litigation	Partner	66	\$380	\$585	\$625	\$551	\$593	\$566
		Associate	76	\$285	\$400	\$482	\$414	\$442	\$426
	Non-Litigation	Partner	85	\$401	\$606	\$865	\$682	\$656	\$648
		Associate	80	\$335	\$482	\$649	\$512	\$507	\$484

Case 2:19-ml-02905-JAK-MRW Document 815-1 Filed 09/22/23 Page 78 of 302 Page ID

#:25573

Section I: High-Level Data Cuts

Cities

es for Associa	for Associate and Partner						Trend Analysis - Mean		
Matter Type	Role	n	First Quartile	Median	Third Quartile	2022	2021	2020	
Litigation	Partner	40	\$320	\$325	\$459	\$387	\$357	\$356	
	Associate	40	\$275	\$300	\$311	\$292	\$284	\$301	
Non-Litigation	Partner	57	\$340	\$410	\$480	\$423	\$432	\$428	
	Associate	48	\$258	\$295	\$339	\$302	\$304	\$300	
Litigation	Partner	105	\$397	\$681	\$824	\$632	\$588	\$531	
	Associate	88	\$315	\$432	\$608	\$475	\$450	\$411	
Non-Litigation	Partner	173	\$510	\$715	\$972	\$782	\$772	\$728	
	Associate	186	\$395	\$520	\$690	\$563	\$555	\$515	
Litigation	Partner	14	\$478	\$563	\$605	\$535	\$502	\$462	
Non-Litigation	Partner	18	\$366	\$400	\$584	\$451	\$437	\$402	
	Associate	12	\$200	\$265	\$295	\$281	\$235	\$242	
Litigation	Partner	28	\$300	\$340	\$356	\$321	\$330	\$339	
	Associate	17	\$225	\$245	\$265	\$240	\$238	\$246	
Non-Litigation	Partner	16	\$325	\$366	\$500	\$397	\$349	\$354	
	Matter Type Litigation Non-Litigation Litigation Litigation	Matter TypeRoleLitigationPartnerAssociateAssociateNon-LitigationPartnerLitigationPartnerNon-LitigationPartnerNon-LitigationPartnerNon-LitigationPartnerLitigationPartnerAssociateAssociateNon-LitigationPartnerLitigationPartnerLitigationPartnerLitigationPartnerLitigationPartnerAssociateAssociateNon-LitigationPartnerNon-LitigationPartnerAssociateAssociateNon-LitigationPartner	Matter TypeRolenLitigationPartner40Associate40Non-LitigationPartner57Associate48LitigationPartner48LitigationPartner105Associate8888Non-LitigationPartner173LitigationPartner14Non-LitigationPartner186LitigationPartner12LitigationPartner12LitigationPartner12Non-LitigationPartner12LitigationPartner12LitigationPartner12LitigationPartner12LitigationPartner12LitigationPartner12LitigationPartner17Associate1717Mon-LitigationPartner17Non-LitigationPartner17Associate1717Mon-LitigationPartner17Mon-LitigationPartner17Mon-LitigationPartner17Mon-LitigationPartner17	Matter TypeRolenFirst QuartileLitigationPartner40\$320Associate40\$275Non-LitigationPartner57\$340Associate48\$258LitigationPartner105\$397Non-LitigationPartner105\$397Non-LitigationPartner173\$510Non-LitigationPartner173\$510Non-LitigationPartner14\$478Non-LitigationPartner186\$395LitigationPartner18\$366Non-LitigationPartner18\$366LitigationPartner28\$300LitigationPartner28\$300LitigationPartner17\$225Non-LitigationPartner17\$225Non-LitigationPartner28\$300Associate17\$225\$200LitigationPartner28\$300Associate17\$225\$200LitigationPartner28\$300Associate17\$225\$200Associate17\$225\$200Associate17\$225\$200Associate17\$225\$200Associate17\$225\$200Associate17\$225\$200Associate17\$225\$200Associate17\$225\$200Associate <t< td=""><td>Matter TypeRolenQuartileMedianLitigationPartner40\$320\$325Associate40\$275\$300Non-LitigationPartner57\$340\$410Associate48\$258\$295LitigationPartner105\$397\$681Non-LitigationPartner105\$397\$681Non-LitigationPartner173\$510\$715Non-LitigationPartner173\$510\$520LitigationPartner14\$478\$563Non-LitigationPartner18\$366\$400LitigationPartner18\$366\$400LitigationPartner18\$360\$340Non-LitigationPartner12\$200\$265LitigationPartner28\$300\$340Non-LitigationPartner28\$300\$245Non-LitigationPartner28\$300\$245Non-LitigationPartner28\$300\$245Non-LitigationPartner28\$300\$340Associate17\$225\$245Non-LitigationPartner17\$225Non-LitigationPartner28\$300\$340Associate17\$225\$245</td><td>Matter TypeRolenVerify QuartileMedianThird QuartileLitigationPartner40\$320\$325\$459Associate40\$275\$300\$311Non-LitigationPartner57\$340\$410\$480Associate48\$258\$295\$339LitigationPartner105\$397\$681\$824Associate88\$315\$432\$608Non-LitigationPartner173\$510\$715\$972Associate186\$395\$520\$690LitigationPartner14\$478\$563\$605Non-LitigationPartner18\$366\$400\$584Associate12\$200\$265\$295LitigationPartner28\$300\$340\$356Non-LitigationPartner28\$300\$340\$356Non-LitigationPartner28\$300\$340\$356Non-LitigationPartner28\$300\$340\$356Non-LitigationPartner28\$300\$340\$356Non-LitigationPartner28\$300\$340\$356Non-LitigationPartner28\$300\$340\$356Non-LitigationPartner28\$300\$340\$356Non-LitigationPartner28\$300\$340\$356Non-LitigationPartner28\$300\$34</td><td>Matter Type Role n First Quartile Median Third Quartile 2022 Litigation Partner 40 \$320 \$325 \$459 \$387 Associate 40 \$275 \$300 \$311 \$292 Non-Litigation Partner 57 \$340 \$410 \$480 \$423 Associate 48 \$258 \$295 \$339 \$302 Litigation Partner 105 \$397 \$681 \$824 \$632 Non-Litigation Partner 105 \$397 \$681 \$824 \$632 Non-Litigation Partner 173 \$510 \$715 \$972 \$782 Non-Litigation Partner 14 \$478 \$563 \$605 \$535 Non-Litigation Partner 18 \$366 \$400 \$584 \$451 Litigation Partner 28 \$300 \$340 \$565 \$295 Litigation Partner <td< td=""><td>Matter Type Role n First Quartile Median Third Quartile 2022 2021 Litigation Partner 40 \$320 \$325 \$459 \$387 \$357 Associate 40 \$275 \$300 \$311 \$292 \$284 Non-Litigation Partner 57 \$340 \$410 \$480 \$423 \$432 Associate 48 \$258 \$295 \$339 \$302 \$304 Litigation Partner 105 \$397 \$681 \$824 \$632 \$588 Non-Litigation Partner 105 \$397 \$681 \$824 \$632 \$588 Non-Litigation Partner 105 \$397 \$681 \$824 \$632 \$588 Non-Litigation Partner 105 \$397 \$681 \$824 \$632 \$577 Itigation Partner 173 \$510 \$715 \$972 \$782 \$772 Associate</td></td<></td></t<>	Matter TypeRolenQuartileMedianLitigationPartner40\$320\$325Associate40\$275\$300Non-LitigationPartner57\$340\$410Associate48\$258\$295LitigationPartner105\$397\$681Non-LitigationPartner105\$397\$681Non-LitigationPartner173\$510\$715Non-LitigationPartner173\$510\$520LitigationPartner14\$478\$563Non-LitigationPartner18\$366\$400LitigationPartner18\$366\$400LitigationPartner18\$360\$340Non-LitigationPartner12\$200\$265LitigationPartner28\$300\$340Non-LitigationPartner28\$300\$245Non-LitigationPartner28\$300\$245Non-LitigationPartner28\$300\$245Non-LitigationPartner28\$300\$340Associate17\$225\$245Non-LitigationPartner17\$225Non-LitigationPartner28\$300\$340Associate17\$225\$245	Matter TypeRolenVerify QuartileMedianThird QuartileLitigationPartner40\$320\$325\$459Associate40\$275\$300\$311Non-LitigationPartner57\$340\$410\$480Associate48\$258\$295\$339LitigationPartner105\$397\$681\$824Associate88\$315\$432\$608Non-LitigationPartner173\$510\$715\$972Associate186\$395\$520\$690LitigationPartner14\$478\$563\$605Non-LitigationPartner18\$366\$400\$584Associate12\$200\$265\$295LitigationPartner28\$300\$340\$356Non-LitigationPartner28\$300\$340\$356Non-LitigationPartner28\$300\$340\$356Non-LitigationPartner28\$300\$340\$356Non-LitigationPartner28\$300\$340\$356Non-LitigationPartner28\$300\$340\$356Non-LitigationPartner28\$300\$340\$356Non-LitigationPartner28\$300\$340\$356Non-LitigationPartner28\$300\$340\$356Non-LitigationPartner28\$300\$34	Matter Type Role n First Quartile Median Third Quartile 2022 Litigation Partner 40 \$320 \$325 \$459 \$387 Associate 40 \$275 \$300 \$311 \$292 Non-Litigation Partner 57 \$340 \$410 \$480 \$423 Associate 48 \$258 \$295 \$339 \$302 Litigation Partner 105 \$397 \$681 \$824 \$632 Non-Litigation Partner 105 \$397 \$681 \$824 \$632 Non-Litigation Partner 173 \$510 \$715 \$972 \$782 Non-Litigation Partner 14 \$478 \$563 \$605 \$535 Non-Litigation Partner 18 \$366 \$400 \$584 \$451 Litigation Partner 28 \$300 \$340 \$565 \$295 Litigation Partner <td< td=""><td>Matter Type Role n First Quartile Median Third Quartile 2022 2021 Litigation Partner 40 \$320 \$325 \$459 \$387 \$357 Associate 40 \$275 \$300 \$311 \$292 \$284 Non-Litigation Partner 57 \$340 \$410 \$480 \$423 \$432 Associate 48 \$258 \$295 \$339 \$302 \$304 Litigation Partner 105 \$397 \$681 \$824 \$632 \$588 Non-Litigation Partner 105 \$397 \$681 \$824 \$632 \$588 Non-Litigation Partner 105 \$397 \$681 \$824 \$632 \$588 Non-Litigation Partner 105 \$397 \$681 \$824 \$632 \$577 Itigation Partner 173 \$510 \$715 \$972 \$782 \$772 Associate</td></td<>	Matter Type Role n First Quartile Median Third Quartile 2022 2021 Litigation Partner 40 \$320 \$325 \$459 \$387 \$357 Associate 40 \$275 \$300 \$311 \$292 \$284 Non-Litigation Partner 57 \$340 \$410 \$480 \$423 \$432 Associate 48 \$258 \$295 \$339 \$302 \$304 Litigation Partner 105 \$397 \$681 \$824 \$632 \$588 Non-Litigation Partner 105 \$397 \$681 \$824 \$632 \$588 Non-Litigation Partner 105 \$397 \$681 \$824 \$632 \$588 Non-Litigation Partner 105 \$397 \$681 \$824 \$632 \$577 Itigation Partner 173 \$510 \$715 \$972 \$782 \$772 Associate	

Case 2:19-ml-02905-JAK-MRW Document 815-1 Filed 09/22/23 Page 79 of 302 Page ID

#:25574

Section I: High-Level Data Cuts

. .

_ _ _ _

Cities

By Matter Type

2022 - Real Rat	es for Associa	ite and Pa	rtner				Trer	nd Analys	is - Mean
City	Matter Type	Role	n	First Quartile	Median	Third Quartile	2022	2021	2020
Buffalo NY	Non-Litigation	Associate	11	\$210	\$255	\$285	\$257	\$238	\$242
Charleston WV	Litigation	Partner	25	\$225	\$280	\$310	\$273	\$274	\$276
	Non-Litigation	Partner	12	\$281	\$325	\$358	\$336	\$345	\$376
Charlotte NC	Litigation	Partner	20	\$513	\$590	\$736	\$635	\$586	\$557
		Associate	21	\$325	\$350	\$382	\$369	\$356	\$370
	Non-Litigation	Partner	84	\$550	\$646	\$782	\$706	\$703	\$674
		Associate	85	\$320	\$391	\$526	\$450	\$465	\$412
Chicago IL	Litigation	Partner	266	\$487	\$755	\$975	\$771	\$742	\$694
		Associate	248	\$338	\$500	\$652	\$516	\$507	\$474
	Non-Litigation	Partner	561	\$632	\$890	\$1,200	\$920	\$912	\$871
		Associate	473	\$420	\$574	\$750	\$595	\$612	\$575
Cincinnati OH	Litigation	Partner	25	\$326	\$503	\$590	\$474	\$440	\$444
		Associate	41	\$259	\$310	\$357	\$312	\$290	\$278
	Non-Litigation	Partner	38	\$399	\$464	\$538	\$476	\$475	\$454

Case 2:19-ml-02905-JAK-MRW Document 815-1 Filed 09/22/23 Page 80 of 302 Page ID

#:25575

Section I: High-Level Data Cuts

Cities

2022 - Real Rat	tes for Associa	ite and Pa	rtner				Irei	na Analys	is - Mear
City	Matter Type	Role	n	First Quartile	Median	Third Quartile	2022	2021	2020
Cincinnati OH	Non-Litigation	Associate	41	\$270	\$305	\$342	\$307	\$301	\$275
Cleveland OH	Litigation	Partner	66	\$425	\$509	\$675	\$564	\$559	\$575
		Associate	58	\$257	\$284	\$350	\$323	\$318	\$310
	Non-Litigation	Partner	182	\$396	\$495	\$626	\$558	\$526	\$511
		Associate	145	\$250	\$295	\$393	\$333	\$325	\$300
Columbia SC	Litigation	Partner	19	\$400	\$445	\$525	\$443	\$381	\$371
	Non-Litigation	Partner	27	\$331	\$398	\$483	\$417	\$415	\$396
		Associate	18	\$232	\$271	\$324	\$281	\$265	\$257
Columbus OH	Litigation	Partner	13	\$405	\$550	\$590	\$532	\$524	\$511
		Associate	15	\$255	\$275	\$304	\$288	\$289	\$285
	Non-Litigation	Partner	37	\$392	\$441	\$573	\$477	\$458	\$469
		Associate	23	\$260	\$324	\$361	\$326	\$306	\$269
Dallas TX	Litigation	Partner	70	\$315	\$492	\$646	\$516	\$546	\$478
		Associate	60	\$199	\$340	\$587	\$422	\$440	\$416

Case 2:19-ml-02905-JAK-MRW Document 815-1 Filed 09/22/23 Page 81 of 302 Page ID

#:25576

Section I: High-Level Data Cuts

. .

_ _ _ _

Cities

By Matter Type

Matter Type Non-Litigation Non-Litigation	Associate	n 146 143 15	First Quartile \$495 \$345 \$320	Median \$655 \$548	Third Quartile \$995 \$729	2022 \$759 \$553	2021 \$750 \$529	2020 \$755 \$531
Non-Litigation	Associate Partner	143	\$345					
	Partner			\$548	\$729	\$553	\$529	\$531
		15	\$320					
itigation	Partner		4520	\$380	\$410	\$379	\$362	\$388
		32	\$414	\$495	\$644	\$553	\$512	\$451
	Associate	30	\$286	\$345	\$415	\$348	\$349	\$332
Non-Litigation	Partner	125	\$450	\$525	\$626	\$559	\$541	\$516
	Associate	86	\$285	\$360	\$430	\$377	\$342	\$319
_itigation	Partner	27	\$275	\$300	\$376	\$335	\$372	\$360
	Associate	19	\$215	\$255	\$358	\$281	\$274	\$292
Non-Litigation	Partner	60	\$313	\$392	\$454	\$383	\$388	\$369
	Associate	32	\$230	\$253	\$280	\$256	\$269	\$248
Non-Litigation	Partner	34	\$375	\$420	\$477	\$426	\$431	\$429
	Associate	14	\$255	\$285	\$318	\$294	\$303	\$308
_itigation	Partner	24	\$330	\$501	\$591	\$491	\$420	\$425
	itigation	lon-Litigation Partner Associate itigation Partner Associate lon-Litigation Partner Associate lon-Litigation Partner Associate	Ion-Litigation Partner 125 Associate 86 itigation Partner 27 Associate 19 Ion-Litigation Partner 60 Associate 32 Ion-Litigation Partner 34 itigation Partner 14	Ion-LitigationPartner125\$450Associate86\$285itigationPartner27\$275Associate19\$215Ion-LitigationPartner60\$313Associate32\$230Ion-LitigationPartner34\$375Associate14\$255	30 \$286 \$345 Ion-Litigation Partner 125 \$450 \$525 Associate 86 \$285 \$360 itigation Partner 27 \$275 \$300 Associate 19 \$215 \$255 Ion-Litigation Partner 60 \$313 \$392 Ion-Litigation Partner 32 \$230 \$253 Ion-Litigation Partner 34 \$375 \$420 Associate 14 \$255 \$285	30 \$286 \$345 \$415 Ion-Litigation Partner 125 \$450 \$525 \$626 Associate 86 \$285 \$360 \$430 itigation Partner 27 \$275 \$300 \$376 Associate 19 \$215 \$255 \$358 Ion-Litigation Partner 60 \$313 \$392 \$454 Associate 32 \$230 \$253 \$280 Ion-Litigation Partner 34 \$375 \$420 \$477 Associate 14 \$255 \$285 \$318 itigation Partner 14 \$255 \$285 \$318	30 \$286 \$345 \$415 \$348 Ion-Litigation Partner 125 \$450 \$525 \$626 \$559 Associate 86 \$285 \$360 \$430 \$377 itigation Partner 27 \$275 \$300 \$376 \$335 Associate 19 \$215 \$255 \$358 \$281 Ion-Litigation Partner 60 \$313 \$392 \$454 \$383 Ion-Litigation Partner 32 \$230 \$253 \$280 \$256 Ion-Litigation Partner 14 \$255 \$285 \$318 \$294 Itigation Partner 14 \$255 \$285 \$318 \$294	30 \$286 \$345 \$415 \$348 \$349 ion-Litigation Partner 125 \$450 \$525 \$626 \$559 \$541 Associate 86 \$285 \$360 \$430 \$377 \$342 itigation Partner 27 \$275 \$300 \$376 \$335 \$372 Associate 19 \$215 \$255 \$358 \$281 \$274 ion-Litigation Partner 60 \$313 \$392 \$454 \$383 \$388 ion-Litigation Partner 32 \$230 \$253 \$280 \$256 \$269 ion-Litigation Partner 34 \$375 \$420 \$477 \$426 \$431 ion-Litigation Partner 34 \$375 \$420 \$477 \$426 \$431 ion-Litigation Partner 34 \$375 \$420 \$477 \$426 \$431 itigation Partner 34 \$255

Case 2:19-ml-02905-JAK-MRW Document 815-1 Filed 09/22/23 Page 82 of 302 Page ID

#:25577

Section I: High-Level Data Cuts

. .

_ _ _ _

Cities

By Matter Type

Type n gation	Role Associate	n 13	First Quartile	Median	Third Quartile	2022	2021	2020	
		13							
Non-Litigation	Non-Litigation			\$293	\$320	\$369	\$327	\$294	\$307
	Partner	27	\$430	\$525	\$614	\$542	\$561	\$546	
	Associate	22	\$265	\$300	\$340	\$310	\$304	\$295	
gation	Partner	19	\$275	\$300	\$353	\$325	\$350	\$320	
	Associate	13	\$180	\$200	\$220	\$208	\$210	\$197	
n	Partner	60	\$409	\$668	\$880	\$678	\$653	\$618	
	Associate	67	\$350	\$409	\$548	\$444	\$414	\$381	
gation	Partner	108	\$470	\$831	\$1,127	\$845	\$793	\$796	
	Associate	136	\$280	\$435	\$691	\$490	\$468	\$433	
n	Partner	36	\$325	\$425	\$564	\$439	\$412	\$419	
	Associate	23	\$218	\$268	\$342	\$292	\$261	\$264	
gation	Partner	37	\$331	\$405	\$473	\$432	\$454	\$456	
	Associate	21	\$260	\$274	\$320	\$300	\$285	\$274	
n	Partner	66	\$296	\$319	\$375	\$339	\$376	\$368	
	gation	n Partner Associate gation Partner Associate	Associate 136 n Partner 36 Associate 23 gation Partner 37 Associate 21 n Partner	Associate 136 \$280 n Partner 36 \$325 Associate 23 \$218 gation Partner 37 \$331 Associate 21 \$260 n Partner	Associate 136 \$280 \$435 n Partner 36 \$325 \$425 Associate 23 \$218 \$268 gation Partner 37 \$331 \$405 Associate 21 \$260 \$274 n Partner 21 \$260 \$274	Associate 136 \$280 \$435 \$691 n Partner 36 \$325 \$425 \$564 Associate 23 \$218 \$268 \$342 gation Partner 37 \$331 \$405 \$473 Associate 21 \$260 \$274 \$320 n Partner 21 \$260 \$274 \$320	Associate 136 \$280 \$435 \$691 \$490 n Partner 36 \$325 \$425 \$564 \$439 Associate 23 \$218 \$268 \$342 \$292 gation Partner 37 \$331 \$405 \$473 \$432 Associate 21 \$260 \$274 \$320 \$300 n Partner 21 \$260 \$274 \$320 \$300	Associate 136 \$280 \$435 \$691 \$490 \$468 n Partner 36 \$325 \$425 \$564 \$439 \$412 Associate 23 \$218 \$268 \$342 \$292 \$261 gation Partner 37 \$331 \$405 \$473 \$432 \$454 Associate 21 \$260 \$274 \$320 \$300 \$285 n Partner 21 \$260 \$274 \$320 \$300 \$285	

Case 2:19-ml-02905-JAK-MRW Document 815-1 Filed 09/22/23 Page 83 of 302 Page ID

#:25578

Section I: High-Level Data Cuts

Cities

2022 - Real Rat	es for Associa	te and Pa	rtner				Trer	nd Analys	is - Mean
City	Matter Type	Role	n	First Quartile	Median	Third Quartile	2022	2021	2020
Jackson MS	Litigation	Associate	56	\$55	\$225	\$250	\$178	\$203	\$175
	Non-Litigation	Partner	24	\$315	\$420	\$485	\$418	\$394	\$375
		Associate	25	\$55	\$126	\$255	\$155	\$125	\$259
Kansas City MO	Litigation	Partner	74	\$413	\$450	\$556	\$472	\$450	\$450
		Associate	50	\$252	\$329	\$385	\$319	\$316	\$305
	Non-Litigation	Partner	101	\$411	\$487	\$615	\$519	\$487	\$464
		Associate	73	\$250	\$320	\$385	\$322	\$312	\$285
Las Vegas NV	Non-Litigation	Partner	20	\$350	\$425	\$525	\$440	\$422	\$432
		Associate	11	\$238	\$267	\$368	\$301	\$297	\$282
Little Rock AR	Non-Litigation	Partner	11	\$215	\$215	\$308	\$264	\$256	\$298
Los Angeles CA	Litigation	Partner	322	\$516	\$725	\$1,045	\$799	\$739	\$702
		Associate	408	\$400	\$615	\$855	\$642	\$606	\$564
	Non-Litigation	Partner	521	\$596	\$868	\$1,201	\$903	\$902	\$858
		Associate	667	\$441	\$603	\$845	\$653	\$712	\$648

Case 2:19-ml-02905-JAK-MRW Document 815-1 Filed 09/22/23 Page 84 of 302 Page ID

#:25579

Section I: High-Level Data Cuts

Cities

2022 - Real Rat	es for Associa			First	Madian		Trend Analysis - M			
City	Matter Type	Role	n	First Quartile	Median	Third Quartile	2022	2021	2020	
Louisville KY	Litigation	Partner	15	\$235	\$335	\$360	\$331	\$332	\$331	
		Associate	12	\$175	\$200	\$290	\$230	\$239	\$229	
Memphis TN	Litigation	Partner	15	\$290	\$415	\$440	\$376	\$357	\$366	
	Non-Litigation	Partner	19	\$308	\$347	\$390	\$356	\$340	\$340	
Miami FL	Litigation	Partner	99	\$275	\$450	\$623	\$464	\$489	\$449	
Non-L		Associate	71	\$244	\$320	\$439	\$345	\$331	\$336	
	Non-Litigation	Partner	134	\$450	\$575	\$779	\$608	\$577	\$564	
		Associate	91	\$305	\$446	\$547	\$435	\$418	\$405	
Milwaukee WI	Litigation	Partner	16	\$245	\$338	\$400	\$379	\$390	\$395	
	Non-Litigation	Partner	21	\$305	\$390	\$466	\$499	\$486	\$483	
		Associate	18	\$260	\$290	\$352	\$309	\$314	\$312	
Minneapolis MN	Litigation	Partner	66	\$388	\$626	\$702	\$584	\$529	\$472	
		Associate	55	\$370	\$461	\$526	\$446	\$386	\$353	
	Non-Litigation	Partner	119	\$491	\$627	\$763	\$626	\$600	\$578	

Case 2:19-ml-02905-JAK-MRW Document 815-1 Filed 09/22/23 Page 85 of 302 Page ID

#:25580

Section I: High-Level Data Cuts

. .

_ _ _ _

Cities

By Matter Type

2022 - Real Rate	s for Associa	te and Pa	rtner				Trei	nd Analys	is - Mean
City	Matter Type	Role	n	First Quartile	Median	Third Quartile	2022	2021	2020
Minneapolis MN	Non-Litigation	Associate	83	\$340	\$421	\$528	\$425	\$408	\$384
Nashville TN	Litigation	Partner	24	\$275	\$320	\$456	\$363	\$378	\$403
	Non-Litigation	Partner	78	\$412	\$484	\$576	\$505	\$481	\$470
		Associate	59	\$270	\$330	\$384	\$340	\$315	\$285
New Orleans LA	Litigation	Partner	47	\$290	\$332	\$412	\$343	\$330	\$340
		Associate	42	\$231	\$243	\$340	\$278	\$290	\$275
	Non-Litigation	Partner	32	\$295	\$347	\$405	\$419	19 \$380	\$391
		Associate	21	\$244	\$250	\$278	\$273	\$303	\$258
New York NY	Litigation	Partner	614	\$475	\$675	\$1,088	\$808	\$784	\$746
		Associate	631	\$323	\$460	\$729	\$545	\$527	\$509
	Non-Litigation	Partner	1,376	\$765	\$1,235	\$1,638	\$1,189	\$1,139	\$1,090
		Associate	1,809	\$550	\$776	\$1,050	\$796	\$766	\$716
Oklahoma City OK	Non-Litigation	Partner	14	\$235	\$338	\$393	\$337	\$319	\$311
Omaha NE	Litigation	Partner	12	\$293	\$339	\$353	\$329	\$338	\$341

Case 2:19-ml-02905-JAK-MRW Document 815-1 Filed 09/22/23 Page 86 of 302 Page ID

#:25581

Section I: High-Level Data Cuts

Cities

2022 - Real Rate	es for Associa	ite and Pa	rtner				Irei	nd Analys	is - Mean
City	Matter Type	Role	n	First Quartile	Median	Third Quartile	2022	2021	2020
Omaha NE	Non-Litigation	Partner	30	\$298	\$376	\$420	\$360	\$354	\$346
		Associate	11	\$200	\$215	\$306	\$250	\$242	\$238
Orlando FL	Litigation	Partner	32	\$410	\$474	\$501	\$467	\$477	\$446
		Associate	22	\$255	\$334	\$390	\$317	\$306	\$283
	Non-Litigation	Partner	35	\$399	\$425	\$475	\$441	\$477	\$460
		Associate	22	\$233	\$273	\$347	\$320	\$322	\$297
Philadelphia PA	Litigation	Partner	330	\$485	\$636	\$837	\$664	\$625	\$621
		Associate	330	\$365	\$430	\$530	\$447	\$414	\$392
	Non-Litigation	Partner	374	\$530	\$741	\$925	\$762	\$735	\$706
		Associate	322	\$375	\$446	\$540	\$482	\$441	\$423
Phoenix AZ	Litigation	Partner	36	\$300	\$450	\$585	\$457	\$465	\$420
		Associate	19	\$215	\$265	\$348	\$283	\$282	\$225
	Non-Litigation	Partner	74	\$353	\$425	\$539	\$470	\$423	\$391
		Associate	43	\$225	\$290	\$340	\$305	\$270	\$259

Case 2:19-ml-02905-JAK-MRW Document 815-1 Filed 09/22/23 Page 87 of 302 Page ID

#:25582

Section I: High-Level Data Cuts

Cities

2022 - Real Rat	tes for Associa	ite and Pa	rtner				Trer	Trend Analysis - Mean			
City	Matter Type	Role	n	First Quartile	Median	Third Quartile	2022	2021	2020		
Pittsburgh PA	Litigation	Partner	57	\$425	\$614	\$767	\$599	\$565	\$539		
		Associate	66	\$267	\$430	\$522	\$404	\$391	\$350		
	Non-Litigation	Partner	128	\$445	\$603	\$808	\$627	\$646	\$582		
		Associate	113	\$340	\$409	\$513	\$434	\$401	\$389		
Portland ME	Non-Litigation	Partner	38	\$250	\$385	\$450	\$376	\$384	\$373		
Portland OR	Litigation	Partner	36	\$348	\$476	\$585	\$481	\$440	\$417		
		Associate	47	\$360	\$420	\$484	\$425	\$389	\$354		
	Non-Litigation	Partner	46	\$432	\$502	\$668	\$540	\$511	\$481		
		Associate	83	\$364	\$423	\$507	\$433	\$379	\$358		
Raleigh NC	Non-Litigation	Partner	31	\$300	\$428	\$563	\$454	\$464	\$443		
Richmond VA	Litigation	Partner	36	\$350	\$680	\$723	\$591	\$544	\$570		
		Associate	31	\$323	\$425	\$450	\$397	\$391	\$359		
	Non-Litigation	Partner	53	\$536	\$765	\$920	\$756	\$715	\$690		
		Associate	54	\$425	\$489	\$625	\$515	\$474	\$453		

Case 2:19-ml-02905-JAK-MRW Document 815-1 Filed 09/22/23 Page 88 of 302 Page ID

#:25583

Section I: High-Level Data Cuts

Cities

2022 - Real Rate	s for Associa	ite and Pa	rther			Trend Analysis - Mea				
City	Matter Type	Role	n	First Quartile	Median	Third Quartile	2022	2021	2020	
Rochester NY	Non-Litigation	Partner	12	\$270	\$360	\$488	\$386	\$341	\$446	
		Associate	13	\$220	\$310	\$375	\$314	\$278	\$287	
Sacramento CA	Non-Litigation	Partner	11	\$381	\$437	\$682	\$534	\$559	\$516	
Salt Lake City UT	Litigation	Partner	14	\$246	\$353	\$468	\$363	\$333	\$379	
	Non-Litigation	Partner	42	\$297	\$371	\$447	\$391	\$363	\$353	
		Associate	22	\$220	\$240	\$270	\$248	\$247	\$228	
San Diego CA	Litigation	Associate	23	\$151	\$225	\$300	\$255	\$258	\$264	
	Non-Litigation	Partner	89	\$332	\$540	\$1,066	\$699	\$667	\$649	
		Associate	71	\$250	\$325	\$424	\$373	\$378	\$351	
San Francisco CA	Litigation	Partner	143	\$423	\$675	\$995	\$742	\$711	\$691	
		Associate	98	\$325	\$430	\$731	\$525	\$517	\$470	
	Non-Litigation	Partner	221	\$475	\$750	\$950	\$758	\$746	\$741	
		Associate	151	\$338	\$486	\$702	\$545	\$563	\$507	
San Jose CA	Litigation	Partner	33	\$654	\$921	\$1,133	\$916	\$907	\$864	

Case 2:19-ml-02905-JAK-MRW Document 815-1 Filed 09/22/23 Page 89 of 302 Page ID

#:25584

Section I: High-Level Data Cuts

Cities

tes for Associa	te and Pa	rtner				Trend Analysis - M			
Matter Type	Role	n	First Quartile	Median	Third Quartile	2022	2021	2020	
Litigation	Associate	22	\$461	\$580	\$745	\$608	\$593	\$498	
Non-Litigation	Partner	50	\$660	\$864	\$1,303	\$969	\$985	\$887	
	Associate	46	\$380	\$460	\$775	\$616	\$639	\$567	
Litigation	Partner	76	\$497	\$655	\$760	\$635	\$567	\$510	
	Associate	61	\$394	\$468	\$530	\$447	\$453	\$395	
Non-Litigation	Partner	148	\$410	\$526	\$760	\$571	\$547	\$547	
	Associate	113	\$310	\$395	\$502	\$422	\$401	\$377	
Litigation	Partner	46	\$260	\$350	\$435	\$376	\$373	\$388	
	Associate	17	\$197	\$225	\$250	\$228	\$237	\$232	
Non-Litigation	Partner	57	\$352	\$419	\$540	\$451	\$446	\$473	
Litigation	Partner	31	\$369	\$508	\$595	\$490	\$467	\$452	
	Associate	15	\$269	\$298	\$368	\$316	\$302	\$306	
Non-Litigation	Partner	21	\$408	\$600	\$700	\$569	\$620	\$581	
	Associate	12	\$480	\$495	\$500	\$448	\$376	\$387	
	Matter Type Litigation Non-Litigation Litigation Litigation Non-Litigation Litigation Litigation Litigation Litigation Litigation	Matter TypeRoleLitigationAssociateNon-LitigationPartnerAssociateAssociateNon-LitigationPartnerNon-LitigationPartnerLitigationPartnerAssociateAssociateNon-LitigationPartnerLitigationPartnerLitigationPartnerAssociateAssociateNon-LitigationPartnerNon-LitigationPartnerNon-LitigationPartnerNon-LitigationPartnerNon-LitigationPartnerAssociateAssociateNon-LitigationPartnerAssociateAssociateNon-LitigationPartnerAssociateAssociateNon-LitigationPartnerAssociateAssociateNon-LitigationPartner	LitigationAssociate22Non-LitigationPartner50Associate46LitigationPartner76Associate6161Non-LitigationPartner148Associate113113LitigationPartner148LitigationPartner113LitigationPartner113LitigationPartner46Associate113113LitigationPartner31Non-LitigationPartner31Non-LitigationPartner31Non-LitigationPartner15Non-LitigationPartner21Associate1521	Matter TypeRolenFirst QuartileLitigationAssociate22\$461Non-LitigationPartner50\$660Associate46\$380LitigationPartner76\$497Associate61\$394Non-LitigationPartner148\$410Associate113\$310Non-LitigationPartner148\$410Associate113\$310\$310LitigationPartner46\$260Non-LitigationPartner46\$260Non-LitigationPartner17\$197Non-LitigationPartner31\$369LitigationPartner31\$369Non-LitigationPartner15\$269Non-LitigationPartner21\$408Associate15\$269	Matter TypeRolenSirst QuartileMedianLitigationAssociate22\$461\$580Non-LitigationPartner50\$660\$864Associate46\$380\$460LitigationPartner76\$497\$655Associate61\$394\$468Non-LitigationPartner148\$410\$526Non-LitigationPartner148\$410\$395LitigationPartner46\$260\$350Non-LitigationPartner46\$260\$350LitigationPartner17\$197\$225Non-LitigationPartner57\$352\$419LitigationPartner31\$369\$508Non-LitigationPartner15\$269\$298Non-LitigationPartner21\$408\$600	Matter TypeRolenFirst QuartileMedianThird QuartileLitigationAssociate22\$461\$580\$745Non-LitigationPartner50\$660\$864\$1,303Associate46\$380\$460\$775LitigationPartner76\$497\$655\$760Associate61\$394\$468\$530Non-LitigationPartner148\$410\$526\$760Associate113\$310\$395\$502LitigationPartner46\$260\$350\$435Non-LitigationPartner17\$197\$225\$250Non-LitigationPartner57\$352\$419\$540LitigationPartner15\$269\$298\$368Non-LitigationPartner15\$408\$600\$700Associate15\$408\$600\$700	Matter TypeRolenFirst QuartileMedianThird Quartile2022LitigationAssociate22\$461\$580\$745\$608Non-LitigationPartner50\$660\$864\$1,303\$969Associate46\$380\$460\$775\$616LitigationPartner76\$497\$655\$760\$635Non-LitigationPartner76\$497\$655\$760\$635Non-LitigationPartner76\$497\$655\$760\$571Non-LitigationPartner148\$410\$526\$760\$571Associate113\$310\$395\$502\$422LitigationPartner46\$260\$350\$435\$376Non-LitigationPartner17\$197\$225\$250\$228Non-LitigationPartner51\$269\$508\$595\$490Associate15\$269\$298\$368\$316Non-LitigationPartner21\$408\$600\$700\$569	Matter Type Role n $QuartileQuartile Median ThirdQuartile 2022 2021 Litigation Associate 22 $461 $580 $745 $608 $593 Non-Litigation Partner 50 $660 $864 $1,303 $969 $985 Associate 46 $380 $460 $775 $616 $639 Litigation Partner 76 $497 $655 $760 $635 $567 Associate 61 $394 $468 $530 $447 $453 Non-Litigation Partner 148 $410 $526 $760 $571 $547 Associate 113 $310 $395 $502 $422 $401 Litigation Partner 46 $260 $350 $435 $376 $373 Non-Litigation Partner 17 $197 $225 $250 $228 $237 Non-Litigation Partner$	

Case 2:19-ml-02905-JAK-MRW Document 815-1 Filed 09/22/23 Page 90 of 302 Page ID

#:25585

Section I: High-Level Data Cuts

Cities

2022 - Real Rate	es for Associa	ite and Pa	rtner				Trer	is - Mean	
City	Matter Type	Role	n	First Quartile	Median	Third Quartile	2022	2021	2020
Washington DC	Litigation	Partner	490	\$716	\$925	\$1,062	\$922	\$897	\$842
		Associate	428	\$504	\$670	\$707	\$631	\$604	\$558
	Non-Litigation	Partner	1,026	\$643	\$871	\$1,080	\$898	\$876	\$853
		Associate	882	\$459	\$612	\$736	\$631	\$603	\$570
Wheeling WV	Litigation	Partner	22	\$746	\$821	\$850	\$777	\$748	\$801

Case 2:19-ml-02905-JAK-MRW Document 815-1 Filed 09/22/23 Page 91 of 302 Page ID

#:25586

Section I: High-Level Data Cuts

Cities

By Years of Experience

2022 - Real Rate	es for Associate					Trend Analysis - Mean			
City	Years of Experience	n	First Quartile	Median	Third Quartile	2022	2021	2020	
Atlanta GA	Fewer Than 3 Years	23	\$307	\$338	\$397	\$357	\$334	\$292	
	3 to Fewer Than 7 Years	57	\$322	\$390	\$473	\$423	\$365	\$325	
	7 or More Years	63	\$325	\$413	\$587	\$453	\$459	\$416	
Austin TX	7 or More Years	11	\$339	\$570	\$692	\$524	\$446	\$429	
Baltimore MD	Fewer Than 3 Years	15	\$349	\$400	\$475	\$417	\$395	\$341	
	7 or More Years	35	\$290	\$394	\$656	\$471	\$471	\$474	
Birmingham AL	7 or More Years	16	\$280	\$310	\$340	\$322	\$304	\$313	
Boston MA	Fewer Than 3 Years	13	\$414	\$500	\$520	\$479	\$438		
	3 to Fewer Than 7 Years	42	\$350	\$430	\$565	\$474	\$475	\$456	
	7 or More Years	51	\$363	\$450	\$630	\$511	\$524	\$497	
Charlotte NC	Fewer Than 3 Years	12	\$293	\$295	\$335	\$344	\$368	\$315	
	3 to Fewer Than 7 Years	16	\$337	\$360	\$406	\$381	\$363	\$343	
	7 or More Years	21	\$365	\$405	\$570	\$500	\$480	\$432	
Chicago IL	Fewer Than 3 Years	22	\$302	\$464	\$526	\$426	\$397	\$514	

Case 2:19-ml-02905-JAK-MRW Document 815-1 Filed 09/22/23 Page 92 of 302 Page ID

#:25587

Section I: High-Level Data Cuts

Cities

By Years of Experience

2022 - Real Rate	es for Associate					Trei	nd Analys	is - Mean
City	Years of Experience	n	First Quartile	Median	Third Quartile	2022	2021	2020
Chicago IL	3 to Fewer Than 7 Years	76	\$364	\$537	\$730	\$552	\$554	\$522
	7 or More Years	106	\$401	\$576	\$759	\$594	\$587	\$571
Cleveland OH	Fewer Than 3 Years	18	\$250	\$285	\$360	\$309	\$309	
	3 to Fewer Than 7 Years	47	\$260	\$295	\$415	\$336	\$331	\$282
	7 or More Years	48	\$264	\$295	\$375	\$350	\$333	\$326
Dallas TX	3 to Fewer Than 7 Years	23	\$335	\$395	\$615	\$506	\$499	\$546
	7 or More Years	31	\$320	\$436	\$647	\$517	\$520	\$514
Denver CO	3 to Fewer Than 7 Years	16	\$310	\$356	\$399	\$356	\$347	\$298
	7 or More Years	29	\$285	\$380	\$453	\$393	\$346	\$337
Detroit MI	7 or More Years	12	\$243	\$250	\$350	\$293	\$293	\$295
Hartford CT	7 or More Years	11	\$293	\$338	\$379	\$336	\$292	\$308
Houston TX	3 to Fewer Than 7 Years	20	\$420	\$517	\$580	\$497	\$497	\$494
	7 or More Years	27	\$316	\$419	\$615	\$488	\$521	\$471
Indianapolis IN	7 or More Years	11	\$260	\$288	\$350	\$300	\$267	\$259

Case 2:19-ml-02905-JAK-MRW Document 815-1 Filed 09/22/23 Page 93 of 302 Page ID

#:25588

Section I: High-Level Data Cuts

Cities

By Years of Experience

2022 - Real Rate	es for Associate					Trei	nd Analys	is - Mean
City	Years of Experience	n	First Quartile	Median	Third Quartile	2022	2021	2020
Kansas City MO	3 to Fewer Than 7 Years	15	\$270	\$325	\$360	\$318	\$295	\$283
	7 or More Years	28	\$292	\$334	\$391	\$333	\$312	\$302
Los Angeles CA	Fewer Than 3 Years	63	\$429	\$595	\$654	\$556	\$524	\$488
	3 to Fewer Than 7 Years	144	\$486	\$688	\$838	\$662	\$626	\$530
	7 or More Years	171	\$351	\$550	\$840	\$600	\$634	\$586
Miami FL	3 to Fewer Than 7 Years	19	\$300	\$360	\$457	\$380	\$331	\$313
	7 or More Years	36	\$295	\$450	\$595	\$460	\$433	\$385
Minneapolis MN	Fewer Than 3 Years	11	\$374	\$405	\$446	\$408		\$230
	3 to Fewer Than 7 Years	27	\$340	\$451	\$510	\$421	\$358	\$356
	7 or More Years	27	\$423	\$468	\$585	\$478	\$438	\$392
Nashville TN	7 or More Years	12	\$219	\$245	\$345	\$282	\$266	\$262
New Orleans LA	3 to Fewer Than 7 Years	12	\$232	\$243	\$265	\$261	\$242	\$245
	7 or More Years	18	\$243	\$312	\$343	\$306	\$318	\$294
New York NY	Fewer Than 3 Years	142	\$443	\$622	\$775	\$629	\$600	\$652

Case 2:19-ml-02905-JAK-MRW Document 815-1 Filed 09/22/23 Page 94 of 302 Page ID

#:25589

Section I: High-Level Data Cuts

Cities

By Years of Experience

2022 - Real Rate	es for Associate					Trei	nd Analys	is - Mear
City	Years of Experience	n	First Quartile	Median	Third Quartile	2022	2021	2020
New York NY	3 to Fewer Than 7 Years	260	\$425	\$668	\$995	\$724	\$684	\$622
	7 or More Years	453	\$439	\$713	\$1,015	\$740	2021	\$703
Orlando FL	7 or More Years	12	\$266	\$335	\$390	\$323	\$324	\$311
Philadelphia PA	Fewer Than 3 Years	42	\$350	\$420	\$429	\$396	\$401	\$375
	3 to Fewer Than 7 Years	114	\$366	\$438	\$500	\$442	\$400	\$373
hoenix AZ	7 or More Years	152	\$390	\$509	\$565	\$491	\$437	\$430
Phoenix AZ	7 or More Years	13	\$227	\$265	\$396	\$317	\$278	\$246
Pittsburgh PA	Fewer Than 3 Years	12	\$323	\$420	\$475	\$400	\$379	
	3 to Fewer Than 7 Years	42	\$270	\$407	\$523	\$407	\$376	\$340
	7 or More Years	28	\$340	\$425	\$535	\$434	\$402	\$370
Portland OR	3 to Fewer Than 7 Years	42	\$348	\$390	\$428	\$390	\$340	\$303
	7 or More Years	52	\$420	\$490	\$537	\$473	\$408	\$395
San Diego CA	3 to Fewer Than 7 Years	17	\$268	\$325	\$380	\$347	\$398	\$347
	7 or More Years	27	\$311	\$380	\$421	\$431	\$465	\$389

Case 2:19-ml-02905-JAK-MRW Document 815-1 Filed 09/22/23 Page 95 of 302 Page ID

#:25590

Section I: High-Level Data Cuts

Cities

By Years of Experience

s for Associate					Trend Analysis - Mea			
Years of Experience	n	First Quartile	Median	Third Quartile	2022	2021	2020	
Fewer Than 3 Years	18	\$486	\$510	\$597	\$537	\$455	\$497	
7 or More Years 7 or More Years	33	\$334	\$509	\$702	\$546	\$528	\$465	
7 or More Years	59	\$328	\$465	\$717	\$545	\$536	\$504	
7 or More Years	14	\$406	\$497	\$605	\$596	\$706	\$630	
3 to Fewer Than 7 Years	31	\$290	\$321	\$339	\$329	\$304	\$285	
7 or More Years	41	\$348	\$429	\$473	\$427	\$400	\$377	
7 or More Years	13	\$200	\$225	\$275	\$260	\$262	\$259	
Fewer Than 3 Years	73	\$400	\$506	\$610	\$509	\$425	\$532	
3 to Fewer Than 7 Years	183	\$455	\$580	\$698	\$599	\$535	\$495	
7 or More Years	206	\$547	\$695	\$870	\$731	\$683	\$634	
	Fewer Than 3 Years3 to Fewer Than 7 Years7 or More Years7 or More Years3 to Fewer Than 7 Years7 or More Years7 or More Years7 or More Years7 or More Years3 to Fewer Than 3 Years3 to Fewer Than 7 Years3 to Fewer Than 7 Years	Fewer Than 3 Years183 to Fewer Than 7 Years337 or More Years597 or More Years143 to Fewer Than 7 Years317 or More Years417 or More Years417 or More Years13Fewer Than 3 Years733 to Fewer Than 7 Years13Fewer Than 3 Years733 to Fewer Than 7 Years1837 or More Years183	Years of ExperiencenQuartileFewer Than 3 Years18\$4863 to Fewer Than 7 Years33\$3347 or More Years59\$3287 or More Years14\$4063 to Fewer Than 7 Years31\$2907 or More Years31\$2907 or More Years13\$2007 or More Years13\$200Fewer Than 3 Years73\$4003 to Fewer Than 7 Years13\$4557 or More Years183\$455	Years of ExperiencenQuartileMedianFewer Than 3 Years18\$486\$5103 to Fewer Than 7 Years33\$334\$5097 or More Years59\$328\$4657 or More Years14\$406\$4973 to Fewer Than 7 Years31\$290\$3217 or More Years31\$290\$3217 or More Years41\$348\$4297 or More Years13\$200\$225Fewer Than 3 Years73\$400\$5063 to Fewer Than 7 Years183\$455\$5807 or More Years73\$400\$506	Years of Experience n Quartile Median Quartile Fewer Than 3 Years 18 \$486 \$510 \$597 3 to Fewer Than 7 Years 33 \$334 \$509 \$702 7 or More Years 59 \$328 \$465 \$717 7 or More Years 14 \$406 \$497 \$605 3 to Fewer Than 7 Years 31 \$290 \$321 \$339 7 or More Years 31 \$290 \$321 \$339 7 or More Years 41 \$348 \$429 \$473 7 or More Years 13 \$200 \$225 \$275 Fewer Than 3 Years 73 \$400 \$506 \$610 3 to Fewer Than 7 Years 183 \$455 \$580 \$698 7 or More Years 183 \$455 \$580 \$698	Years of Experience n First Quartile Median Third Quartile 2022 Fewer Than 3 Years 18 \$486 \$510 \$597 \$537 3 to Fewer Than 7 Years 33 \$334 \$509 \$702 \$546 7 or More Years 59 \$328 \$465 \$717 \$545 7 or More Years 14 \$406 \$497 \$605 \$596 3 to Fewer Than 7 Years 31 \$290 \$321 \$339 \$329 7 or More Years 14 \$406 \$497 \$605 \$596 3 to Fewer Than 7 Years 31 \$290 \$321 \$339 \$329 7 or More Years 13 \$200 \$225 \$275 \$260 Fewer Than 3 Years 73 \$400 \$506 \$610 \$509 3 to Fewer Than 7 Years 183 \$455 \$580 \$698 \$599 7 or More Years 183 \$455 \$580 \$698 \$599	Years of Experience n First Quartile Median Third Quartile 2022 2021 Fewer Than 3 Years 18 \$486 \$510 \$597 \$537 \$455 3 to Fewer Than 7 Years 33 \$334 \$509 \$702 \$546 \$528 7 or More Years 59 \$328 \$465 \$717 \$545 \$536 7 or More Years 14 \$406 \$497 \$605 \$596 \$706 3 to Fewer Than 7 Years 31 \$290 \$321 \$339 \$329 \$304 7 or More Years 14 \$406 \$497 \$605 \$596 \$706 3 to Fewer Than 7 Years 31 \$290 \$321 \$339 \$329 \$304 7 or More Years 13 \$200 \$225 \$275 \$260 \$262 Fewer Than 3 Years 73 \$400 \$506 \$610 \$509 \$425 3 to Fewer Than 7 Years 183 \$455 \$580 \$698 \$599 <t< td=""></t<>	

#:25591

Section I: High-Level Data Cuts

Cities

By Years of Experience

2022 - Real Rate	es for Partner					Tre	nd Analys	is - Mea
City	Years of Experience	n	First Quartile	Median	Third Quartile	2022	2021	2020
Albany NY	21 or More Years	14	\$305	\$305	\$325	\$341	\$377	\$376
Atlanta GA	Fewer Than 21 Years	83	\$440	\$579	\$780	\$616	\$558	\$565
	21 or More Years	124	\$473	\$625	\$895	\$680	\$624	\$602
Austin TX	Fewer Than 21 Years	22	\$423	\$495	\$772	\$620	 \$377 \$558 \$624 \$585 \$568 \$568 \$547 \$669 \$455 \$465 \$708 \$724 \$487 \$326 	\$543
altimore MD	21 or More Years	39	\$450	\$550	\$858	\$624	\$568	\$532
Baltimore MD	Fewer Than 21 Years	31	\$373	\$509	\$762	\$583	\$547	\$531
	21 or More Years	72	\$509	\$625	\$710	\$642	\$669	\$618
Birmingham AL	Fewer Than 21 Years	36	\$310	\$353	\$409	\$362	\$364	\$359
	Virtual Constraints Quarture Quarture </td <td>\$553</td> <td>\$470</td> <td>\$455</td> <td>\$439</td>	\$553	\$470	\$455	\$439			
Boston MA	Fewer Than 21 Years	74	\$475	\$650	\$868	\$686	\$708	\$644
	21 or More Years	131	\$415	\$719	\$909	\$735	\$724	\$654
Bridgeport CT	21 or More Years	19	\$375	\$537	\$600	\$499	\$487	\$441
Buffalo NY	Fewer Than 21 Years	20	\$329	\$343	\$352	\$331	\$326	\$333
	21 or More Years	15	\$319	\$340	\$380	\$358	\$352	\$356

Case 2:19-ml-02905-JAK-MRW Document 815-1 Filed 09/22/23 Page 97 of 302 Page ID

#:25592

Section I: High-Level Data Cuts

Cities

By Years of Experience

...

2022 - Real Rate	es for Partner					Trend Analysis - Mea			
City	Years of Experience	n	First Quartile	Median	Third Quartile	2022	2021	2020	
Charleston WV	21 or More Years	24	\$268	\$300	\$325	\$301	\$302	\$307	
Charlotte NC	Fewer Than 21 Years	43	\$507	\$596	\$679	\$626	\$596	\$553	
	21 or More Years	42	\$575	\$701	\$930	\$774	\$775	\$710	
Chicago IL	Fewer Than 21 Years	183	\$532	\$768	\$1,057	\$812	\$783	\$772	
incinnati OH	21 or More Years	335	\$575	\$810	\$1,168	\$889	\$879	\$850	
Cincinnati OH	Fewer Than 21 Years	18	\$403	\$485	\$538	\$479	\$404	\$425	
	21 or More Years	29	\$425	\$490	\$575	\$498	\$492	\$472	
Cleveland OH	Fewer Than 21 Years	68	\$393	\$435	\$550	\$501	\$478	\$460	
	21 or More Years	116	\$456	\$527	\$740	\$613	\$580	\$573	
Columbia SC	21 or More Years	18	\$388	\$446	\$550	\$463	\$423	\$399	
Columbus OH	21 or More Years	26	\$418	\$495	\$627	\$520	\$494	\$470	
Dallas TX	Fewer Than 21 Years	53	\$401	\$525	\$643	\$569	\$550	\$542	
	21 or More Years	72	\$525	\$683	\$993	\$757	\$830	\$769	
Denver CO	Fewer Than 21 Years	47	\$426	\$490	\$543	\$499	\$494	\$460	
		47	3420	\$ 4 90	\$J+J	\$ + 55	3434	φ +0	

#:25593

Section I: High-Level Data Cuts

Cities

By Years of Experience

2022 - Real Rate	s for Partner					Trend Analysis - Mea			
City	Years of Experience	n	First Quartile	Median	Third Quartile	2022	2021	2020	
Denver CO	21 or More Years	75	\$452	\$582	\$700	\$607	\$583	\$541	
Detroit MI	Fewer Than 21 Years	18	\$250	\$378	\$440	\$360	\$377	\$337	
	21 or More Years	47	\$297	\$340	\$455	\$369	\$583	\$360	
Greenville SC	Fewer Than 21 Years	11	\$358	\$375	\$385	\$373	\$354	\$378	
	21 or More Years	18	\$389	\$441	\$531	\$458	\$462	\$452	
Hartford CT	Fewer Than 21 Years	16	\$360	\$475	\$519	\$452	\$397	\$425	
	21 or More Years	27	\$385	\$525	\$730	\$565	\$555	\$536	
Honolulu HI	21 or More Years	15	\$287	\$300	\$361	\$333	\$375	\$369	
Houston TX	Fewer Than 21 Years	51	\$475	\$715	\$915	\$745	07 \$583 60 \$377 69 \$390 73 \$354 58 \$462 52 \$397 65 \$555 33 \$375 45 \$691 50 \$794 84 \$383 77 \$470 38 \$355	\$734	
	21 or More Years	59	\$501	\$854	\$1,060	\$850	\$794	\$785	
Indianapolis IN	Fewer Than 21 Years	22	\$270	\$405	\$450	\$384	\$383	\$399	
	21 or More Years	37	\$346	\$448	\$649	\$477	\$470	\$452	
Jackson MS	Fewer Than 21 Years	15	\$296	\$333	\$382	\$338	\$355	\$329	
	21 or More Years	22	\$295	\$360	\$485	\$401	\$399	\$370	

Case 2:19-ml-02905-JAK-MRW Document 815-1 Filed 09/22/23 Page 99 of 302 Page ID

#:25594

Section I: High-Level Data Cuts

Cities

By Years of Experience

2022 - Real Rate	s for Partner					Tre	nd Analys	is - Mear
City	Years of Experience	n	First Quartile	Median	Third Quartile	2022	2021	2020
Kansas City MO	Fewer Than 21 Years	46	\$400	\$450	\$537	\$473	\$411	\$397
	21 or More Years	68	\$440	\$553	\$658	\$539	2021	\$491
Las Vegas NV	Fewer Than 21 Years	12	\$284	\$381	\$495	\$389	\$411 \$497 \$349 \$456 \$797 \$842 \$317 \$382 \$382 \$498 \$580 \$515 \$486 \$515	\$343
	21 or More Years	13	\$350	\$425	\$515	\$468	\$456	\$472
Los Angeles CA	Fewer Than 21 Years	183	\$533	\$801	\$1,075	\$804	\$797	\$682
Aomabic TN	21 or More Years	333	\$550	\$765	\$1,133	\$863	\$842	\$808
Memphis TN	Fewer Than 21 Years	14	\$288	\$331	\$380	\$345	\$317	\$328
Memphis TN Fewer Than 21 Years 14 14 21 or More Years 15	\$355	\$415	\$425	\$394	\$382	\$375		
Miami FL	Fewer Than 21 Years	57	\$370	\$450	\$598	\$490	\$498	\$443
	21 or More Years	104	\$388	\$581	\$749	\$584	\$580	\$536
Milwaukee WI	21 or More Years	16	\$302	\$454	\$613	\$589	\$515	\$530
Minneapolis MN	Fewer Than 21 Years	36	\$470	\$530	\$607	\$532	\$486	\$499
	21 or More Years	84	\$507	\$675	\$796	\$656	\$620	\$589
Nashville TN	Fewer Than 21 Years	28	\$375	\$405	\$535	\$449	\$405	\$397

Case 2:19-ml-02905-JAK-MRW Document 815-1 Filed 09/22/23 Page 100 of 302 Page ID

#:25595

Section I: High-Level Data Cuts

. . .

Cities

By Years of Experience

2022 - Real Rates	s for Partner					Tre	nd Analys	is - Mear
City	Years of Experience	n	First Quartile	Median	Third Quartile	2022	2021	2020
Nashville TN	21 or More Years	44	\$425	\$475	\$553	\$498	\$489	\$469
New Orleans LA	Fewer Than 21 Years	22	\$313	\$329	\$347	\$341	\$322	\$346
	21 or More Years	39	\$309	\$360	\$438	\$407	\$365	\$382
New York NY	Fewer Than 21 Years	420	\$641	\$1,021	\$1,460	\$1,058	\$1,028	\$979
	21 or More Years	919	\$637	\$1,070	\$1,560	\$1,091	\$1,060	\$995
Oklahoma City OK	21 or More Years	15	\$220	\$343	\$390	\$326	\$328	\$313
Omaha NE	Fewer Than 21 Years	12	\$255	\$273	\$345	\$293	\$295	\$307
	21 or More Years	19	\$341	\$390	\$420	\$379	\$383	\$363
Orlando FL	Fewer Than 21 Years	15	\$396	\$404	\$453	\$432	\$502	\$450
	21 or More Years	25	\$411	\$470	\$475	\$438	\$453	\$428
Philadelphia PA	Fewer Than 21 Years	163	\$453	\$600	\$739	\$618	\$599	\$561
	21 or More Years	287	\$525	\$715	\$900	\$738	\$708	\$697
Phoenix AZ	Fewer Than 21 Years	22	\$302	\$426	\$467	\$412	\$381	\$378
	21 or More Years	60	\$375	\$468	\$584	\$499	\$481	\$425

Case 2:19-ml-02905-JAK-MRW Document 815-1 Filed 09/22/23 Page 101 of 302 Page ID

#:25596

Section I: High-Level Data Cuts

. . .

Cities

By Years of Experience

2022 - Real Rates	s for Partner					Tre	nd Analys	is - Mear
City	Years of Experience	n	First Quartile	Median	Third Quartile	2022	2021	2020
Pittsburgh PA	Fewer Than 21 Years	41	\$420	\$605	\$754	\$598	\$572	\$490
	21 or More Years	76	\$428	\$564	\$756	\$603	\$611	\$565
Portland ME	Fewer Than 21 Years	12	\$308	\$340	\$416	\$347	\$351	\$347
	21 or More Years	19	\$218	\$385	\$450	\$358	\$385	\$346
Portland OR	Fewer Than 21 Years	33	\$400	\$465	\$639	\$522	\$471	\$418
	21 or More Years	35	\$450	\$502	\$653	\$533	\$516	\$485
Raleigh NC	Fewer Than 21 Years	15	\$281	\$366	\$467	\$393	\$414	\$430
	21 or More Years	24	\$275	\$425	\$595	\$454	\$487	\$468
Richmond VA	Fewer Than 21 Years	25	\$585	\$723	\$775	\$682	\$652	\$626
	21 or More Years	30	\$425	\$680	\$976	\$713	\$629	\$625
Salt Lake City UT	Fewer Than 21 Years	19	\$293	\$368	\$430	\$364	\$334	\$349
	21 or More Years	24	\$314	\$425	\$515	\$424	\$392	\$375
San Diego CA	Fewer Than 21 Years	23	\$380	\$425	\$680	\$563	\$608	\$531
	21 or More Years	58	\$447	\$707	\$1,212	\$822	\$739	\$654

Case 2:19-ml-02905-JAK-MRW Document 815-1 Filed 09/22/23 Page 102 of 302 Page ID

#:25597

Section I: High-Level Data Cuts

Cities

By Years of Experience

...

s for Partner					Trei	nd Analys	is - Mean
Years of Experience	n	First Quartile	Median	Third Quartile	2022	2021	2020
Fewer Than 21 Years	89	\$481	\$750	\$987	\$768	\$715	\$692
21 or More Years	149	\$523	\$755	\$994	\$784	\$768	\$764
Fewer Than 21 Years	13	\$661	\$945	\$1,382	\$1,016	\$970	\$851
21 or More Years	51	\$665	\$864	\$1,251	\$963	\$982	\$910
Fewer Than 21 Years	63	\$400	\$500	\$668	\$542	\$476	\$448
21 or More Years	81	\$495	\$600	\$760	\$625	\$575	\$564
Fewer Than 21 Years	30	\$363	\$402	\$461	\$416	\$431	\$427
21 or More Years	55	\$300	\$429	\$544	\$441	\$431	\$455
Fewer Than 21 Years	22	\$312	\$372	\$510	\$409	\$402	\$376
21 or More Years	37	\$375	\$498	\$570	\$495	\$514	\$486
21 or More Years	15	\$419	\$553	\$700	\$573	\$642	\$617
Fewer Than 21 Years	364	\$650	\$856	\$980	\$850	\$818	\$780
21 or More Years	673	\$675	\$890	\$1,096	\$920	\$899	\$870
Fewer Than 21 Years	12	\$737	\$762	\$774	\$723	\$720	\$528
	Years of ExperienceFewer Than 21 Years21 or More YearsFewer Than 21 Years21 or More YearsFewer Than 21 Years21 or More Years	Years of ExperiencenFewer Than 21 Years8921 or More Years149Fewer Than 21 Years1321 or More Years51Fewer Than 21 Years6321 or More Years6321 or More Years81Fewer Than 21 Years3021 or More Years55Fewer Than 21 Years55Fewer Than 21 Years2221 or More Years55Fewer Than 21 Years2221 or More Years3721 or More Years15Fewer Than 21 Years15Fewer Than 21 Years36421 or More Years36421 or More Years36421 or More Years36421 or More Years673	Years of ExperiencenFirst QuartileFewer Than 21 Years89\$48121 or More Years149\$523Fewer Than 21 Years13\$66121 or More Years51\$665Fewer Than 21 Years63\$40021 or More Years81\$495Fewer Than 21 Years30\$36321 or More Years30\$36321 or More Years55\$300Fewer Than 21 Years55\$300Fewer Than 21 Years22\$31221 or More Years37\$37521 or More Years364\$65021 or More Years15\$419Fewer Than 21 Years364\$65021 or More Years364\$67556\$675\$67557\$675\$675	Years of ExperiencenFirst QuartileMedianFewer Than 21 Years89\$481\$75021 or More Years149\$523\$755Fewer Than 21 Years13\$661\$94521 or More Years13\$665\$864Fewer Than 21 Years51\$665\$864Fewer Than 21 Years63\$400\$50021 or More Years81\$495\$60021 or More Years30\$363\$40221 or More Years30\$363\$40221 or More Years55\$300\$429Fewer Than 21 Years55\$300\$42921 or More Years22\$312\$37221 or More Years37\$375\$49821 or More Years37\$375\$49821 or More Years15\$419\$553Fewer Than 21 Years364\$650\$85621 or More Years15\$419\$553Fewer Than 21 Years364\$650\$85621 or More Years364\$650\$85621 or More Years364\$650\$85621 or More Years673\$675\$890Fewer Than 21 Years673\$675\$890	Years of ExperiencenFirst QuartileMedianThird QuartileFewer Than 21 Years89\$481\$750\$98721 or More Years149\$523\$755\$994Fewer Than 21 Years13\$661\$945\$1,38221 or More Years13\$665\$864\$1,251Fewer Than 21 Years63\$400\$500\$66821 or More Years63\$400\$500\$66821 or More Years81\$495\$600\$760Fewer Than 21 Years30\$363\$402\$46121 or More Years55\$300\$429\$544Fewer Than 21 Years22\$312\$372\$51021 or More Years37\$375\$498\$57021 or More Years15\$419\$553\$70021 or More Years15\$419\$553\$70021 or More Years15\$419\$553\$70021 or More Years15\$419\$553\$700Fewer Than 21 Years364\$650\$856\$98021 or More Years15\$419\$553\$700Fewer Than 21 Years673\$675\$890\$1,096Fewer Than 21 Years673\$675\$890\$1,096	Years of Experience n First Quartile Median Third Quartile 2022 Fewer Than 21 Years 89 \$481 \$750 \$987 \$768 21 or More Years 149 \$523 \$755 \$994 \$784 Fewer Than 21 Years 13 \$661 \$945 \$1,382 \$1,016 21 or More Years 13 \$665 \$864 \$1,251 \$963 Fewer Than 21 Years 51 \$665 \$864 \$1,251 \$963 Fewer Than 21 Years 63 \$400 \$500 \$668 \$542 21 or More Years 81 \$495 \$600 \$760 \$625 Fewer Than 21 Years 30 \$363 \$402 \$461 \$416 21 or More Years 55 \$300 \$429 \$544 \$441 Fewer Than 21 Years 22 \$312 \$372 \$510 \$409 21 or More Years 15 \$419 \$553 \$700 \$573 Fewer Than 21 Years 364	Years of Experience n Quartile Quartile Median Third Quartile 2022 2021 Fewer Than 21 Years 89 \$481 \$750 \$987 \$768 \$715 21 or More Years 149 \$523 \$755 \$994 \$784 \$768 Fewer Than 21 Years 13 \$661 \$945 \$1,382 \$1,016 \$970 21 or More Years 51 \$665 \$864 \$1,251 \$963 \$982 Fewer Than 21 Years 63 \$400 \$500 \$668 \$542 \$476 21 or More Years 81 \$495 \$600 \$760 \$625 \$575 Fewer Than 21 Years 30 \$363 \$402 \$461 \$441 \$431 21 or More Years 55 \$300 \$429 \$544 \$441 \$431 Pewer Than 21 Years 22 \$312 \$372 \$510 \$409 \$402 21 or More Years 15 \$419 \$553 \$700 \$573 \$6

Case 2:19-ml-02905-JAK-MRW Document 815-1 Filed 09/22/23 Page 103 of 302 Page ID

#:25598

Section I: High-Level Data Cuts

Cities

By Matter Type

2022 - Real Rates	s for Associate	e and Pa	rtner			Ті	rend Analy	sis - Mear
City	Role	n	First Quartile	Median	Third Quartile	2022	2021	2020
Albany NY	Partner							
		19	\$288	\$305	\$325	\$325	\$353	\$359
	Associate							
		19	\$230	\$240	\$250	\$250	\$236	\$236
Atlanta GA	Partner							
		294	\$450	\$616	\$842	\$659	\$615	\$605
	Associate							
		297	\$325	\$414	\$579	\$459	\$426	\$404
Austin TX	Partner							
		90	\$420	\$495	\$709	\$572	\$548	\$527
	Associate							
		65	\$317	\$406	\$630	\$465	\$407	\$411
Baltimore MD	Partner							
		140	\$395	\$600	\$774	\$621	\$631	\$612
	Associate							
		140	\$303	\$412	\$582	\$462	\$476	\$451
Baton Rouge LA	Partner							
		13	\$295	\$335	\$436	\$372	\$365	\$367
Birmingham AL	Partner							
		87	\$325	\$393	\$480	\$405	\$396	\$389
	Associate							
		82	\$264	\$300	\$325	\$298	\$295	\$301
Boise City ID	Partner							
		13	\$242	\$295	\$311	\$310	\$319	\$295
Boston MA	Partner							
		257	\$450	\$695	\$903	\$725	\$713	\$663
	Associate							
		258	\$357	\$500	\$661	\$534	\$523	\$476
	Associate	258	\$357	\$500	\$661	\$534	\$523	

Case 2:19-ml-02905-JAK-MRW Document 815-1 Filed 09/22/23 Page 104 of 302 Page ID

#:25599

Section I: High-Level Data Cuts

. .

_ _ _ _

Cities

By Matter Type

2022 - Real Rate	s for Associat	Trend Analysis - Mean						
City	Role	n	First Quartile	Median	Third Quartile	2022	2021	2020
Bridgeport CT	Partner	29	\$375	\$515	\$589	\$491	\$479	\$432
	Associate	14	\$246	\$295	\$350	\$302	\$270	\$265
Buffalo NY	Partner	41	\$325	\$341	\$360	\$344	\$336	\$343
	Associate	27	\$211	\$250	\$265	\$245	\$238	\$246
Burlington VT	Partner	13	\$210	\$265	\$300	\$279	\$258	\$268
Charleston SC	Partner	13	\$283	\$300	\$442	\$352	\$358	\$340
Charleston WV	Partner	34	\$250	\$300	\$325	\$295	\$291	\$300
Charlotte NC	Partner	103	\$549	\$639	\$772	\$693	\$668	\$639
	Associate	105	\$320	\$365	\$472	\$432	\$435	\$403
Chicago IL	Partner	762	\$600	\$829	\$1,135	\$877	\$865	\$820
	Associate	664	\$400	\$540	\$722	\$568	\$584	\$546
Cincinnati OH	Partner	58	\$395	\$474	\$564	\$475	\$463	\$451
	Associate	72	\$260	\$305	\$350	\$309	\$296	\$276
Cleveland OH	Partner	212	\$397	\$500	\$638	\$559	\$536	\$531

Case 2:19-ml-02905-JAK-MRW Document 815-1 Filed 09/22/23 Page 105 of 302 Page ID

#:25600

Section I: High-Level Data Cuts

Cities

2022 - Real Rate		e and Pal		end Analy	sis - mea			
City	Role	n	First Quartile	Median	Third Quartile	2022	2021	2020
Cleveland OH	Associate							
		184	\$255	\$295	\$380	\$330	\$322	\$303
Columbia SC	Partner							
		41	\$350	\$410	\$510	\$426	\$401	\$383
	Associate							
		32	\$250	\$315	\$345	\$305	\$273	\$256
Columbus OH	Partner							
		49	\$400	\$471	\$590	\$493	\$492	\$486
	Associate							
		33	\$255	\$290	\$350	\$310	\$297	\$276
Dallas TX	Partner							
		196	\$420	\$565	\$918	\$667	\$676	\$658
	Associate							
		186	\$303	\$493	\$690	\$512	\$497	\$494
Dayton OH	Partner							
		15	\$353	\$385	\$423	\$396	\$403	\$414
Denver CO	Partner							
		146	\$445	\$521	\$626	\$558	\$535	\$496
	Associate							
		112	\$285	\$356	\$425	\$370	\$344	\$324
Detroit MI	Partner		+ 2 2 7	4050		10.67	1000	10.00
		83	\$297	\$350	\$443	\$367	\$383	\$366
	Associate							
		49	\$215	\$253	\$301	\$266	\$271	\$266
Greenville SC	Partner							
		38	\$375	\$420	\$488	\$428	\$428	\$425
	Associate							
		19	\$265	\$295	\$346	\$311	\$314	\$312

Case 2:19-ml-02905-JAK-MRW Document 815-1 Filed 09/22/23 Page 106 of 302 Page ID

#:25601

Section I: High-Level Data Cuts

Cities

By Matter Type

s for Associate	e and Pa	rtner			Ti	rend Analy	sis - Mean
Role	n	First Quartile	Median	Third Quartile	2022	2021	2020
Partner	47	\$356	\$506	\$599	\$518	\$500	\$497
Associate			+000	+000	+• - •	+••••	
Associate	33	\$274	\$319	\$350	\$316	\$300	\$301
Partner		+ 275	+200	+260	+224	+2F4	+250
	23	\$275	\$300	\$360	\$324	\$354	\$350
Associate	15	\$189	\$200	\$206	\$205	\$205	\$198
Partner	. ===						
	153	\$440	\$750	\$1,025	\$783	\$736	\$732
Associate	188	\$315	\$425	\$610	\$473	\$444	\$416
Partner							
	71	\$328	\$421	\$523	\$436	\$433	\$436
Associate	41	\$250	\$271	\$342	\$296	\$272	\$268
Partner							
	83	\$300	\$323	\$404	\$358	\$382	\$370
Associate	60	¢EE	¢225	¢250	¢171	¢174	¢107
	09	\$JJ	ΨΖΖ Ο	\$230	\$171	\$1/4	\$187
Partner	22	\$280	\$300	\$483	\$372	\$456	\$387
Partner	150	¢411	¢470	¢ E 7 E	¢400	¢ 4 7 0	¢457
	TCA	\$411	<u></u> م4/0	۵/۵	 	<u>۵</u> 472	\$457
Associate	114	\$250	\$325	\$385	\$321	\$314	\$294
Partner	31	\$300	\$406	\$511	\$425	\$435	\$426
	RolePartnerAssociatePartnerAssociatePartnerAssociatePartnerAssociatePartnerAssociatePartnerAssociatePartnerAssociatePartnerAssociatePartnerAssociatePartnerAssociatePartnerAssociatePartnerAssociatePartnerAssociate	RolenPartner47Associate33Partner23Associate15Partner153Associate188Partner114Partner69Partner22Partner22Partner159Associate114	RolenQuartilePartner47\$356Associate33\$274Partner23\$275Associate15\$189Partner153\$440Associate188\$315Partner71\$328Associate41\$250Partner83\$300Partner22\$280Partner22\$280Partner159\$411Associate114\$250Partner114\$250	RolenQuartileMedianPartner47\$356\$506Associate33\$274\$319Partner23\$275\$300Associate15\$189\$200Partner153\$440\$750Partner153\$440\$750Associate188\$315\$425Partner71\$328\$421Associate41\$250\$271Partner83\$300\$323Associate69\$55\$225Partner22\$280\$300Partner159\$411\$470Associate114\$250\$325	RolenFirst QuartileMedianThird QuartilePartner47\$356\$506\$599Associate33\$274\$319\$350Partner23\$275\$300\$360Associate15\$189\$200\$206Partner153\$440\$750\$1,025Associate188\$315\$425\$610Partner171\$328\$421\$523Associate41\$250\$271\$342Partner69\$55\$225\$250Partner22\$280\$300\$483Partner159\$411\$470\$575Associate114\$250\$325\$385Partner114\$250\$325\$385	Role n $QuartileQuartile Median QuartileQuartile 2022 Partner 47 $356 $506 $599 $518 Associate 33 $274 $319 $350 $316 Partner 23 $275 $300 $360 $324 Associate 15 $189 $200 $206 $205 Partner 15 $189 $200 $206 $205 Partner 153 $440 $750 $1,025 $783 Associate 188 $315 $425 $610 $473 Partner 71 $328 $421 $523 $436 Associate 41 $250 $271 $342 $296 Partner 69 $55 $225 $250 $171 Partner 22 $280 $300 $483 $372 Partner 159 $411 $470 $575 $499 Associat$	Role n Pirst Quartile Median Third Quartile 2022 2021 Partner 47 \$356 \$506 \$599 \$518 \$500 Associate 33 \$274 \$319 \$350 \$316 \$300 Partner 23 \$275 \$300 \$360 \$324 \$354 Associate 15 \$189 \$200 \$206 \$205 \$205 Partner 153 \$440 \$750 \$1,025 \$783 \$736 Associate 188 \$315 \$425 \$610 \$473 \$444 Partner 71 \$328 \$421 \$523 \$436 \$433 Associate 41 \$250 \$271 \$342 \$296 \$272 Partner 22 \$280 \$300 \$323 \$404 \$358 \$382 Associate 69 \$55 \$225 \$250 \$171 \$174 Partner 22 \$280

Case 2:19-ml-02905-JAK-MRW Document 815-1 Filed 09/22/23 Page 107 of 302 Page ID

#:25602

Section I: High-Level Data Cuts

. .

_ _ _ _

Cities

By Matter Type

2022 - Real Rate	s for Associat	Trend Analysis - Mean						
City	Role	n	First Quartile	Median	Third Quartile	2022	2021	2020
Las Vegas NV	Associate	15	\$250	\$308	\$361	\$314	\$313	\$283
Little Rock AR	Partner	16	\$215	\$250	\$311	\$271	\$260	\$287
	Associate	17	\$150	\$150	\$185	\$173	\$171	\$188
Los Angeles CA	Partner	743	\$550	\$825	\$1,140	\$863	\$844	\$796
	Associate	1007	\$429	\$610	\$847	\$649	\$676	\$618
Louisville KY	Partner	22	\$265	\$325	\$360	\$326	\$343	\$339
	Associate	20	\$196	\$248	\$271	\$240	\$232	\$232
Madison WI	Partner	11	\$378	\$425	\$535	\$447	\$426	\$437
Memphis TN	Partner	30	\$290	\$359	\$425	\$365	\$349	\$354
Miami FL	Partner	214	\$364	\$528	\$688	\$542	\$535	\$504
	Associate	156	\$271	\$387	\$476	\$393	\$379	\$372
Milwaukee WI	Partner	36	\$290	\$375	\$464	\$448	\$449	\$448
	Associate	23	\$265	\$290	\$361	\$312	\$310	\$300
Minneapolis MN	Partner	168	\$454	\$626	\$728	\$611	\$576	\$543

Case 2:19-ml-02905-JAK-MRW Document 815-1 Filed 09/22/23 Page 108 of 302 Page ID

#:25603

Section I: High-Level Data Cuts

. .

_ _ _ _

Cities

By Matter Type

2022 - Real Rates	for Associat	e and Pai	rtner			Ti	rend Analy	sis - Mean
City	Role	n	First Quartile	Median	Third Quartile	2022	2021	2020
Minneapolis MN	Associate	135	\$344	\$435	\$526	\$433	\$398	\$371
Nashville TN	Partner	101	\$380	\$470	\$558	\$478	\$462	\$454
	Associate	69	\$250	\$323	\$380	\$327	\$299	\$273
New Haven CT	Partner	11	\$308	\$438	\$533	\$431	\$428	\$449
New Orleans LA	Partner	75	\$295	\$334	\$412	\$373	\$351	\$362
	Associate	59	\$237	\$250	\$337	\$277	\$293	\$270
New York NY	Partner	1791	\$625	\$1,050	\$1,538	\$1,076	\$1,043	\$990
	Associate	2292	\$460	\$713	\$980	\$731	\$707	\$664
Oklahoma City OK	Partner	23	\$220	\$313	\$365	\$311	\$309	\$299
	Associate	12	\$200	\$219	\$268	\$242	\$208	\$208
Omaha NE	Partner	40	\$297	\$355	\$411	\$349	\$352	\$344
	Associate	13	\$192	\$215	\$270	\$240	\$237	\$233
Orlando FL	Partner	61	\$400	\$460	\$475	\$455	\$477	\$454
	Associate	44	\$249	\$293	\$390	\$318	\$312	\$290

Case 2:19-ml-02905-JAK-MRW Document 815-1 Filed 09/22/23 Page 109 of 302 Page ID

#:25604

Section I: High-Level Data Cuts

Cities

By Matter Type

2022 - Real Rates	Rates for Associate and Partner				Trend Analysis				
City	Role	n	First Quartile	Median	Third Quartile	2022	2021	2020	
Philadelphia PA	Partner	605	\$509	\$695	\$884	\$716	\$686	\$670	
	Associate	583	\$369	\$433	\$530	\$465	\$429	\$409	
Phoenix AZ	Partner	105	\$330	\$427	\$561	\$466	\$435	\$400	
	Associate	60	\$225	\$280	\$342	\$299	\$273	\$249	
Pittsburgh PA	Partner	167	\$435	\$605	\$804	\$619	\$623	\$567	
	Associate	165	\$320	\$415	\$520	\$423	\$397	\$373	
Portland ME	Partner	43	\$250	\$385	\$450	\$398	\$409	\$386	
	Associate	22	\$180	\$200	\$250	\$219	\$252	\$244	
Portland OR	Partner	73	\$400	\$498	\$640	\$517	\$489	\$457	
	Associate	109	\$362	\$423	\$503	\$430	\$383	\$357	
Raleigh NC	Partner	47	\$275	\$395	\$539	\$431	\$453	\$437	
	Associate	24	\$213	\$275	\$303	\$272	\$329	\$342	
Richmond VA	Partner	81	\$490	\$695	\$810	\$686	\$639	\$634	
	Associate	78	\$355	\$450	\$557	\$474	\$447	\$420	

Case 2:19-ml-02905-JAK-MRW Document 815-1 Filed 09/22/23 Page 110 of 302 Page ID

#:25605

Section I: High-Level Data Cuts

. .

_ _ _ _

Cities

By Matter Type

- -

2022 - Real Rates	for Associat	ociate and Partner				Trend Analysis - Mea					
City	Role	n	First Quartile	Median	Third Quartile	2022	2021	2020			
Rochester NY	Partner	14	\$261	\$360	\$425	\$369	\$325	\$389			
	Associate	18	\$221	\$278	\$365	\$298	\$267	\$274			
Sacramento CA	Partner	17	\$375	\$430	\$659	\$503	\$478	\$436			
	Associate	13	\$263	\$350	\$375	\$320	\$341	\$333			
Salt Lake City UT	Partner	53	\$290	\$370	\$449	\$384	\$355	\$361			
	Associate	24	\$220	\$240	\$270	\$252	\$244	\$227			
San Antonio TX	Partner	12	\$406	\$440	\$450	\$436	\$499	\$422			
San Diego CA	Partner	107	\$316	\$457	\$996	\$643	\$637	\$569			
	Associate	90	\$225	\$300	\$380	\$340	\$342	\$306			
San Francisco CA	Partner	320	\$440	\$718	\$979	\$751	\$732	\$721			
	Associate	239	\$334	\$458	\$706	\$537	\$544	\$494			
San Jose CA	Partner	72	\$658	\$878	\$1,209	\$949	\$956	\$880			
	Associate	61	\$401	\$505	\$749	\$613	\$621	\$544			
Seattle WA	Partner	194	\$443	\$548	\$760	\$592	\$554	\$535			

Case 2:19-ml-02905-JAK-MRW Document 815-1 Filed 09/22/23 Page 111 of 302 Page ID

#:25606

Section I: High-Level Data Cuts

Cities

2022 - Real Rate	s for Associat	e and Par	rtner			Т	rend Analy	sis - Meaı
City	Role	n	First Quartile	Median	Third Quartile	2022	2021	2020
Seattle WA	Associate	158	\$322	\$405	\$530	\$431	\$422	\$384
St. Louis MO	Partner	92	\$337	\$396	\$485	\$421	\$419	\$440
	Associate	22	\$200	\$250	\$280	\$251	\$253	\$251
Tallahassee FL	Partner	11	\$345	\$515	\$678	\$531	\$486	\$487
Tampa FL	Partner	69	\$345	\$411	\$560	\$462	\$475	\$453
	Associate	27	\$250	\$290	\$325	\$302	\$304	\$298
Trenton NJ	Partner	28	\$412	\$543	\$685	\$555	\$599	\$572
	Associate	15	\$393	\$495	\$530	\$445	\$383	\$372
Washington DC	Partner	1316	\$665	\$888	\$1,080	\$905	\$881	\$850
	Associate	1177	\$469	\$630	\$730	\$631	\$604	\$566
Wheeling WV	Partner	37	\$771	\$837	\$917	\$835	\$770	\$778
	Associate	101	\$392	\$518	\$654	\$514	\$487	\$519

Case 2:19-ml-02905-JAK-MRW Document 815-1 Filed 09/22/23 Page 112 of 302 Page ID

#:25607

Section I: High-Level Data Cuts

_ _

Detailed Practice Area

2022 — Real Rates for /	Associate, Pa	ralegal, P	artner				Trend	Analysi	s - Mean
Practice Area	Matter Type	Role	n	First Quartile	Median	Third Quartile	2022	2021	2020
Bankruptcy and Collections	Litigation	Partner	231	\$325	\$425	\$604	\$495	\$489	\$468
		Associate	156	\$255	\$310	\$395	\$352	\$366	\$362
		Paralegal	105	\$160	\$200	\$255	\$212	\$196	\$198
	Non-Litigation	Partner	223	\$340	\$410	\$548	\$484	\$525	\$567
		Associate	122	\$254	\$345	\$420	\$374	\$448	\$457
		Paralegal	99	\$140	\$194	\$235	\$200	\$195	\$216
Commercial	Litigation	Partner	845	\$450	\$649	\$949	\$740	\$686	\$657
		Associate	798	\$328	\$444	\$650	\$520	\$484	\$447
		Paralegal	387	\$186	\$265	\$345	\$274	\$259	\$251
	Non-Litigation	Partner	508	\$513	\$690	\$973	\$776	\$780	\$786
		Associate	349	\$353	\$464	\$629	\$534	\$550	\$555
		Paralegal	110	\$200	\$272	\$356	\$284	\$274	\$282
Corporate: Antitrust and Competition	Litigation	Partner	24	\$887	\$1,068	\$1,321	\$1,060	\$926	\$795

Case 2:19-ml-02905-JAK-MRW Document 815-1 Filed 09/22/23 Page 113 of 302 Page ID

#:25608

Section I: High-Level Data Cuts

Detailed Practice Area

2022 — Real Rates for A	Associate, Pa	aralegal, P	Partner				Trend	Analysi	s - Mean
Practice Area	Matter Type	Role	n	First Quartile	Median	Third Quartile	2022	2021	2020
Corporate: Antitrust and Competition	Litigation	Paralegal	35	\$311	\$360	\$419	\$370	\$317	\$279
	Non-Litigation	Partner	43	\$888	\$1,208	\$1,444	\$1,182	\$1,082	\$1,050
		Associate	62	\$583	\$703	\$912	\$713	\$665	\$651
Corporate: Governance	Non-Litigation	Partner	144	\$858	\$1,062	\$1,462	\$1,128	\$1,075	\$1,066
		Associate	133	\$538	\$710	\$883	\$719	\$690	\$667
		Paralegal	40	\$277	\$325	\$375	\$310	\$307	\$281
Corporate: Information and Technology	Non-Litigation	Partner	31	\$551	\$755	\$965	\$818	\$768	\$771
		Associate	29	\$360	\$462	\$578	\$496	\$452	\$502
Corporate: Mergers, Acquisitions and Divestitures	Non-Litigation	Partner	364	\$651	\$923	\$1,379	\$1,029	\$931	\$948
		Associate	430	\$486	\$695	\$955	\$736	\$630	\$619
		Paralegal	118	\$302	\$390	\$468	\$379	\$331	\$303
Corporate: Other	Litigation	Partner	883	\$520	\$725	\$950	\$774	\$757	\$715
		Associate	743	\$375	\$520	\$687	\$540	\$517	\$487

#:25609

Section I: High-Level Data Cuts

Detailed Practice Area

2022 — Real Rates for A	ssociate, Pa	aralegal, F	Partner				Trend	s - Mear	
Practice Area	Matter Type	Role	n	First Quartile	Median	Third Quartile	2022	2021	2020
Corporate: Other	Litigation	Paralegal	324	\$190	\$265	\$336	\$261	\$263	\$241
	Non-Litigation	Partner	1,641	\$539	\$875	\$1,212	\$916	\$854	\$832
		Associate	1,450	\$430	\$622	\$800	\$649	\$612	\$585
		Paralegal	501	\$200	\$300	\$410	\$307	\$283	\$260
Corporate: Partnerships and Joint Ventures	Non-Litigation	Partner	68	\$986	\$1,424	\$1,740	\$1,277	\$1,207	\$1,175
		Associate	95	\$734	\$977	\$1,180	\$943	\$895	\$778
Corporate: Regulatory and Compliance	Litigation	Partner	233	\$650	\$835	\$1,017	\$869	\$860	\$814
		Associate	219	\$430	\$541	\$723	\$580	\$588	\$558
		Paralegal	88	\$214	\$275	\$353	\$292	\$281	\$270
	Non-Litigation	Partner	794	\$535	\$726	\$965	\$785	\$755	\$745
		Associate	696	\$400	\$533	\$695	\$567	\$534	\$518
		Paralegal	174	\$184	\$221	\$300	\$246	\$241	\$242
Corporate: Tax	Litigation	Paralegal	14	\$153	\$175	\$190	\$192	\$187	\$160

Case 2:19-ml-02905-JAK-MRW Document 815-1 Filed 09/22/23 Page 115 of 302 Page ID

#:25610

Section I: High-Level Data Cuts

Detailed Practice Area

2022 — Real Rates for	Associate, Pa	ralegal, P	artner				Trend	Trend Analysis - Mean		
Practice Area	Matter Type	Role	n	First Quartile	Median	Third Quartile	2022	2021	2020	
Corporate: Tax	Non-Litigation	Partner	266	\$641	\$905	\$1,165	\$943	\$939	\$914	
		Associate	190	\$499	\$659	\$877	\$699	\$660	\$607	
		Paralegal	44	\$210	\$277	\$362	\$292	\$302	\$310	
Corporate: Treasury	Non-Litigation	Partner	35	\$800	\$935	\$1,019	\$968	\$900	\$997	
		Associate	33	\$399	\$502	\$698	\$590	\$515	\$487	
Employment and Labor: ADA	Litigation	Partner	11	\$446	\$502	\$634	\$532	\$513	\$486	
		Associate	21	\$340	\$372	\$415	\$380	\$361	\$347	
Employment and Labor: Agreements	Litigation	Partner	34	\$436	\$711	\$874	\$721	\$677	\$680	
		Associate	18	\$347	\$475	\$654	\$507	\$497	\$530	
	Non-Litigation	Associate	41	\$266	\$350	\$420	\$359	\$352	\$383	
		Paralegal	15	\$158	\$180	\$186	\$179	\$192	\$186	
Employment and Labor: Compensation and Benefits	Litigation	Partner	26	\$427	\$554	\$667	\$612	\$605	\$606	
		Associate	15	\$292	\$385	\$547	\$453	\$427	\$422	

Case 2:19-ml-02905-JAK-MRW Document 815-1 Filed 09/22/23 Page 116 of 302 Page ID

#:25611

Section I: High-Level Data Cuts

Detailed Practice Area

2022 — Real Rates for A	ssociate, Pa	iralegal, P	artner	1			Trend	Analysi	s - Mean
Practice Area	Matter Type	Role	n	First Quartile	Median	Third Quartile	2022	2021	2020
Employment and Labor: Immigration	Non-Litigation	Partner	50	\$496	\$617	\$748	\$638	\$601	\$582
		Associate	45	\$315	\$455	\$567	\$462	\$401	\$382
		Paralegal	25	\$153	\$200	\$218	\$183	\$179	\$197
Employment and Labor: Other	Litigation	Partner	277	\$500	\$685	\$873	\$710	\$681	\$619
		Associate	247	\$334	\$428	\$575	\$461	\$470	\$442
		Paralegal	83	\$180	\$234	\$290	\$229	\$226	\$217
	Non-Litigation	Partner	702	\$425	\$504	\$690	\$592	\$569	\$591
		Associate	483	\$315	\$375	\$473	\$417	\$408	\$408
		Paralegal	158	\$150	\$205	\$277	\$223	\$237	\$236
Employment and Labor: Union Relations and Negotiations / NLRB	Non-Litigation	Partner	111	\$470	\$525	\$653	\$591	\$593	\$550
		Associate	56	\$318	\$350	\$428	\$376	\$416	\$395
Employment and Labor: Wages, Tips and Overtime	Litigation	Partner	44	\$440	\$490	\$668	\$551	\$514	\$505
		Associate	39	\$310	\$363	\$485	\$413	\$383	\$348

Case 2:19-ml-02905-JAK-MRW Document 815-1 Filed 09/22/23 Page 117 of 302 Page ID

#:25612

Section I: High-Level Data Cuts

Detailed Practice Area

2022 — Real Rates for A	ssociate, Pa	iralegal, P	artner				Trend	Analysi	s - Mea
Practice Area	Matter Type	Role	n	First Quartile	Median	Third Quartile	2022	2021	2020
Employment and Labor: Wages, Tips and Overtime	Litigation	Paralegal	14	\$144	\$193	\$300	\$222	\$197	\$174
	Non-Litigation	Associate	15	\$294	\$325	\$350	\$322	\$340	\$359
Employment and Labor: Wrongful Termination	Litigation	Partner	20	\$327	\$603	\$705	\$553	\$518	\$555
		Paralegal	11	\$120	\$150	\$240	\$183	\$216	\$191
	Non-Litigation	Associate	21	\$250	\$285	\$350	\$299	\$332	\$330
Environmental	Litigation	Partner	63	\$415	\$530	\$641	\$575	\$519	\$522
		Associate	56	\$340	\$400	\$558	\$473	\$381	\$372
		Paralegal	11	\$182	\$200	\$300	\$239	\$232	\$237
	Non-Litigation	Partner	88	\$450	\$532	\$751	\$657	\$627	\$588
		Associate	46	\$345	\$444	\$605	\$484	\$511	\$435
inance and Securities: Debt/Equity Offerings	Non-Litigation	Partner	108	\$690	\$973	\$1,600	\$1,105	\$966	\$972
		Associate	92	\$442	\$689	\$1,140	\$754	\$614	\$590
		Paralegal	36	\$258	\$366	\$410	\$349	\$282	\$287

Case 2:19-ml-02905-JAK-MRW Document 815-1 Filed 09/22/23 Page 118 of 302 Page ID

#:25613

Section I: High-Level Data Cuts

Detailed Practice Area

	ralegal, P	aithei				Irena	Anaiysi	s - Mean
Matter Type	Role	n	First Quartile	Median	Third Quartile	2022	2021	2020
Litigation	Associate	22	\$383	\$472	\$565	\$471	\$418	\$384
	Paralegal	14	\$197	\$246	\$295	\$247	\$234	\$207
Non-Litigation	Partner	44	\$454	\$540	\$912	\$694	\$687	\$675
	Associate	21	\$290	\$350	\$390	\$394	\$410	\$391
Litigation	Partner	30	\$787	\$962	\$1,211	\$941	\$881	\$1,002
	Associate	35	\$541	\$640	\$769	\$678	\$559	\$568
	Paralegal	28	\$236	\$253	\$313	\$280	\$269	\$256
Non-Litigation	Partner	688	\$737	\$1,020	\$1,354	\$1,060	\$1,091	\$1,001
	Associate	753	\$501	\$690	\$908	\$725	\$767	\$700
	Paralegal	224	\$218	\$292	\$388	\$309	\$325	\$285
Litigation	Partner	67	\$415	\$541	\$711	\$664	\$633	\$546
	Associate	71	\$265	\$315	\$479	\$411	\$402	\$367
	Paralegal	36	\$170	\$230	\$250	\$223	\$225	\$208
	Litigation Non-Litigation Litigation Non-Litigation	Non-LitigationParalegalNon-LitigationPartnerLitigationPartnerAssociateParalegalNon-LitigationPartnerNon-LitigationPartnerLitigationParalegalNon-LitigationParalegalLitigationParalegalLitigationParalegalLitigationPartnerAssociateParalegalLitigationPartner	LitigationAssociate22Paralegal14Non-LitigationPartner44Associate21LitigationPartner30Associate30Paralegal28Non-LitigationPartner2835Paralegal28Non-LitigationPartner2835Paralegal28LitigationPartner68835Associate753Paralegal224LitigationPartner674ssociate7171	Natter TypeRolenQuartileLitigationAssociate22\$383Paralegal22\$383Paralegal14\$197Non-LitigationPartner44\$454Associate21\$290LitigationPartner30\$787Associate35\$541Paralegal28\$236Non-LitigationPartner688\$737Associate35\$501Paralegal224\$218LitigationPartner67\$415Associate71\$265Paralegal71\$265	Matter TypeKolenQuartileMedianLitigationAssociate22\$383\$472Paralegal14\$197\$246Non-LitigationPartner44\$454\$540Associate21\$290\$350LitigationPartner30\$787\$962Associate35\$541\$640Paralegal28\$236\$253Non-LitigationPartner688\$737\$1,020Associate753\$501\$690Paralegal224\$218\$292LitigationPartner67\$415\$541Associate71\$265\$315Paralegal71\$265\$315	Matter type Kole n Quartile Median Quartile Litigation Associate 22 \$383 \$472 \$565 Paralegal 14 \$197 \$246 \$295 Non-Litigation Partner 44 \$454 \$540 \$912 Associate 21 \$290 \$350 \$390 Litigation Partner 30 \$787 \$962 \$1,211 Associate 35 \$541 \$640 \$769 Paralegal 28 \$236 \$253 \$313 Non-Litigation Partner 688 \$737 \$1,020 \$1,354 Associate 753 \$501 \$690 \$908 Paralegal 224 \$218 \$292 \$388 Litigation Partner 67 \$415 \$541 \$711 Associate 753 \$265 \$315 \$479 Paralegal 224 \$218 \$292 \$388 <td< td=""><td>Matter Type Role n Quartile Median Quartile 2022 Litigation Associate 22 \$383 \$472 \$565 \$471 Paralegal 14 \$197 \$246 \$295 \$247 Non-Litigation Paralegal 14 \$197 \$246 \$912 \$694 Associate 21 \$290 \$350 \$390 \$394 Litigation Partner 30 \$787 \$962 \$1,211 \$941 Associate 35 \$541 \$640 \$769 \$678 Paralegal 28 \$236 \$253 \$313 \$280 Non-Litigation Paralegal 28 \$236 \$253 \$313 \$280 Non-Litigation Paralegal 28 \$236 \$253 \$313 \$280 Itigation Paralegal 28 \$236 \$253 \$313 \$280 Litigation Paralegal 224 \$218 \$292</td><td>Natter type Role n Quartile Median Quartile 2022 2021 Litigation Associate 22 \$383 \$472 \$565 \$471 \$418 Paralegal 14 \$197 \$246 \$295 \$247 \$234 Non-Litigation Paralegal 14 \$197 \$246 \$912 \$694 \$687 Associate 21 \$290 \$350 \$390 \$394 \$410 Litigation Partner 30 \$787 \$962 \$1,211 \$941 \$881 Associate 35 \$541 \$640 \$769 \$678 \$559 Paralegal 28 \$236 \$253 \$313 \$280 \$269 Non-Litigation Partner 688 \$737 \$1,020 \$1,354 \$1,060 \$1,091 Associate 753 \$501 \$690 \$908 \$725 \$767 Paralegal 224 \$218 \$292 \$388</td></td<>	Matter Type Role n Quartile Median Quartile 2022 Litigation Associate 22 \$383 \$472 \$565 \$471 Paralegal 14 \$197 \$246 \$295 \$247 Non-Litigation Paralegal 14 \$197 \$246 \$912 \$694 Associate 21 \$290 \$350 \$390 \$394 Litigation Partner 30 \$787 \$962 \$1,211 \$941 Associate 35 \$541 \$640 \$769 \$678 Paralegal 28 \$236 \$253 \$313 \$280 Non-Litigation Paralegal 28 \$236 \$253 \$313 \$280 Non-Litigation Paralegal 28 \$236 \$253 \$313 \$280 Itigation Paralegal 28 \$236 \$253 \$313 \$280 Litigation Paralegal 224 \$218 \$292	Natter type Role n Quartile Median Quartile 2022 2021 Litigation Associate 22 \$383 \$472 \$565 \$471 \$418 Paralegal 14 \$197 \$246 \$295 \$247 \$234 Non-Litigation Paralegal 14 \$197 \$246 \$912 \$694 \$687 Associate 21 \$290 \$350 \$390 \$394 \$410 Litigation Partner 30 \$787 \$962 \$1,211 \$941 \$881 Associate 35 \$541 \$640 \$769 \$678 \$559 Paralegal 28 \$236 \$253 \$313 \$280 \$269 Non-Litigation Partner 688 \$737 \$1,020 \$1,354 \$1,060 \$1,091 Associate 753 \$501 \$690 \$908 \$725 \$767 Paralegal 224 \$218 \$292 \$388

Case 2:19-ml-02905-JAK-MRW Document 815-1 Filed 09/22/23 Page 119 of 302 Page ID

#:25614

Section I: High-Level Data Cuts

Detailed Practice Area

2022 — Real Rates for A	Associate, Pa	ralegal, F	Partner				Trend	Trend Analysis - 2022 2021 \$961 \$959 \$685 \$693 \$304 \$316		
Practice Area	Matter Type	Role	n	First Quartile	Median	Third Quartile	2022	2021	2020	
Finance and Securities: Loans and Financing	Non-Litigation	Partner	1,006	\$575	\$866	\$1,327	\$961	\$959	\$896	
		Associate	968	\$435	\$640	\$905	\$685	\$693	\$629	
		Paralegal	424	\$207	\$295	\$399	\$304	\$316	\$292	
Finance and Securities: Other	Non-Litigation	Partner	16	\$672	\$909	\$1,513	\$1,028	\$999	\$1,051	
Finance and Securities: SEC Filings and Financial Reporting	Non-Litigation	Partner	65	\$761	\$1,183	\$1,691	\$1,175	\$1,200	\$1,048	
		Associate	55	\$667	\$897	\$1,179	\$901	\$805	\$679	
		Paralegal	21	\$360	\$475	\$475	\$427	\$380	\$333	
Finance and Securities: Securities and Banking Regulations	Non-Litigation	Partner	41	\$850	\$1,229	\$1,425	\$1,124	\$1,009	\$1,036	
		Associate	15	\$535	\$680	\$929	\$689	\$634	\$619	
General Liability: Asbestos/Mesothelioma	Litigation	Partner	98	\$225	\$275	\$321	\$319	\$330	\$362	
		Associate	60	\$195	\$250	\$275	\$253	\$253	\$256	
		Paralegal	84	\$100	\$115	\$127	\$126	\$128	\$129	
	Non-Litigation	Partner	37	\$260	\$325	\$385	\$441	\$397	\$338	

Case 2:19-ml-02905-JAK-MRW Document 815-1 Filed 09/22/23 Page 120 of 302 Page ID

#:25615

Section I: High-Level Data Cuts

Detailed Practice Area

2022 — Real Rates for A	ssociate, Pa	ralegal, I	Partner				Trend	Analysi	s - Mean
Practice Area	Matter Type	Role	n	First Quartile	Median	Third Quartile	2022	2021	2020
General Liability: Asbestos/Mesothelioma	Non-Litigation	Paralegal	25	\$100	\$115	\$146	\$144	\$140	\$117
General Liability: Auto and Transportation	Litigation	Partner	21	\$165	\$315	\$375	\$305	\$234	\$262
		Paralegal	16	\$90	\$148	\$210	\$149	\$117	\$119
General Liability: Consumer Related Claims	Litigation	Partner	61	\$300	\$536	\$702	\$543	\$545	\$468
		Associate	41	\$323	\$392	\$455	\$402	\$424	\$360
		Paralegal	23	\$125	\$140	\$223	\$181	\$189	\$161
General Liability: Crime, Dishonesty and Fraud	Litigation	Partner	18	\$506	\$525	\$599	\$558	\$544	\$509
		Associate	11	\$379	\$463	\$575	\$468	\$424	\$355
		Paralegal	12	\$200	\$220	\$250	\$246	\$248	\$196
General Liability: Other	Litigation	Partner	122	\$275	\$691	\$950	\$687	\$676	\$606
General Liability: Personal Injury/Wrongful Death	Litigation	Partner	225	\$195	\$250	\$415	\$377	\$350	\$330
		Associate	161	\$173	\$200	\$275	\$273	\$276	\$246
		Paralegal	170	\$90	\$108	\$135	\$129	\$130	\$120

Case 2:19-ml-02905-JAK-MRW Document 815-1 Filed 09/22/23 Page 121 of 302 Page ID

#:25616

Section I: High-Level Data Cuts

Detailed Practice Area

2022 — Real Rates for A	Trend Analysis - Mean								
Practice Area	Matter Type	Role	n	First Quartile	Median	Third Quartile	2022	2021	2020
General Liability: Premises	Litigation	Partner	56	\$294	\$404	\$518	\$436	\$424	\$387
		Associate	44	\$233	\$270	\$325	\$299	\$283	\$278
		Paralegal	30	\$125	\$156	\$190	\$162	\$168	\$159
General Liability: Product and Product Liability	Litigation	Partner	246	\$315	\$400	\$580	\$457	\$481	\$463
		Associate	199	\$243	\$305	\$407	\$341	\$336	\$324
		Paralegal	198	\$125	\$135	\$196	\$167	\$169	\$163
General Liability: Property Damage	Litigation	Partner	50	\$371	\$468	\$600	\$496	\$493	\$475
		Associate	44	\$285	\$314	\$388	\$342	\$344	\$335
		Paralegal	15	\$128	\$160	\$193	\$174	\$180	\$193
General Liability: Toxic Tort	Litigation	Partner	25	\$285	\$332	\$553	\$502	\$420	\$439
		Associate	23	\$225	\$225	\$450	\$359	\$324	\$348
		Paralegal	16	\$100	\$108	\$158	\$152	\$162	\$179
Government Relations	Non-Litigation	Partner	53	\$760	\$891	\$1,088	\$951	\$773	\$818
		· · · · · ·							

Case 2:19-ml-02905-JAK-MRW Document 815-1 Filed 09/22/23 Page 122 of 302 Page ID

#:25617

Section I: High-Level Data Cuts

Detailed Practice Area

2022 — Real Rates for A	ssociate, Pa	, Paralegal, Partner					Trend Analysis - Mea			
Practice Area	Matter Type	Role	n	First Quartile	Median	Third Quartile	2022	2021	2020	
Government Relations	Non-Litigation	Associate	68	\$491	\$646	\$755	\$601	\$530	\$579	
Insurance Defense: Asbestos/Mesothelioma	Litigation	Partner	24	\$175	\$175	\$180	\$186	\$194	\$209	
Insurance Defense: Auto and Transportation	Litigation	Partner	1,169	\$165	\$180	\$205	\$223	\$219	\$226	
		Associate	889	\$145	\$162	\$180	\$165	\$164	\$158	
		Paralegal	830	\$85	\$95	\$100	\$92	\$91	\$88	
Insurance Defense: Consumer Related Claims	Litigation	Partner	53	\$177	\$225	\$350	\$312	\$312	\$397	
Insurance Defense: Insurer Work Comp	Litigation	Partner	262	\$155	\$165	\$185	\$182	\$192	\$200	
		Associate	204	\$145	\$154	\$160	\$154	\$153	\$154	
		Paralegal	207	\$80	\$95	\$103	\$97	\$95	\$93	
Insurance Defense: Marine	Litigation	Paralegal	11	\$73	\$75	\$100	\$88	\$83	\$90	
Insurance Defense: Other	Litigation	Partner	1,696	\$175	\$198	\$245	\$241	\$243	\$230	
		Associate	1,080	\$160	\$175	\$200	\$187	\$185	\$183	
		Paralegal	891	\$90	\$95	\$105	\$100	\$97	\$96	

Case 2:19-ml-02905-JAK-MRW Document 815-1 Filed 09/22/23 Page 123 of 302 Page ID

#:25618

Section I: High-Level Data Cuts

Detailed Practice Area

2022 — Real Rates for A	Trend Analysis - Mean								
Practice Area	Matter Type	Role	n	First Quartile	Median	Third Quartile	2022	2021	2020
Insurance Defense: Personal Injury/Wrongful Death	Litigation	Partner	198	\$160	\$180	\$200	\$191	\$186	\$189
		Associate	157	\$145	\$159	\$175	\$163	\$161	\$158
		Paralegal	97	\$80	\$85	\$90	\$84	\$82	\$82
Insurance Defense: Pollution	Litigation	Partner	120	\$190	\$220	\$250	\$255	\$242	\$233
		Associate	53	\$180	\$195	\$215	\$212	\$209	\$205
		Paralegal	45	\$90	\$95	\$100	\$104	\$98	\$103
Insurance Defense: Premises	Litigation	Partner	756	\$170	\$185	\$225	\$216	\$221	\$220
Insurance Defense: Product and Product Liability	Litigation	Partner	106	\$178	\$183	\$200	\$203	\$193	\$196
		Associate	71	\$155	\$170	\$185	\$189	\$172	\$172
		Paralegal	47	\$85	\$95	\$100	\$96	\$92	\$95
Insurance Defense: Professional Liability	Litigation	Partner	111	\$185	\$215	\$292	\$264	\$256	\$243
		Associate	55	\$173	\$190	\$293	\$223	\$226	\$205
		Paralegal	43	\$80	\$95	\$110	\$110	\$103	\$103

Case 2:19-ml-02905-JAK-MRW Document 815-1 Filed 09/22/23 Page 124 of 302 Page ID

#:25619

Section I: High-Level Data Cuts

Detailed Practice Area

2022 — Real Rates for A	ssociate, Pa	ralegal, P	artner		Trend Analysis - Mean				
Practice Area	Matter Type	Role	n	First Quartile	Median	Third Quartile	2022	2021	2020
Insurance Defense: Property Damage	Litigation	Partner	606	\$175	\$210	\$250	\$228	\$227	\$226
		Associate	495	\$160	\$182	\$220	\$194	\$189	\$184
		Paralegal	323	\$85	\$95	\$110	\$98	\$94	\$95
Insurance Policies and Coverage: Policy Coverage Dispute	Litigation	Partner	11	\$304	\$335	\$525	\$479	\$495	\$575
Intellectual Property: Licensing	Non-Litigation	Partner	23	\$893	\$1,026	\$1,272	\$1,083	\$1,111	\$990
Intellectual Property: Other	Non-Litigation	Partner	65	\$410	\$600	\$837	\$656	\$635	\$624
		Associate	41	\$365	\$425	\$600	\$480	\$429	\$397
		Paralegal	22	\$186	\$219	\$290	\$235	\$218	\$215
Intellectual Property: Patents	Litigation	Partner	258	\$631	\$875	\$1,049	\$865	\$801	\$771
		Associate	252	\$495	\$690	\$818	\$665	\$594	\$553
		Paralegal	147	\$245	\$305	\$350	\$304	\$277	\$265
	Non-Litigation	Partner	276	\$385	\$523	\$782	\$616	\$575	\$552
		Associate	295	\$271	\$379	\$614	\$459	\$422	\$404

Case 2:19-ml-02905-JAK-MRW Document 815-1 Filed 09/22/23 Page 125 of 302 Page ID

#:25620

Section I: High-Level Data Cuts

Detailed Practice Area

2022 — Real Rates for A	ssociate, Pa							s - Mear	
Practice Area	Matter Type	Role	n	First Quartile	Median	Third Quartile	2022	2021	2020
Intellectual Property: Patents	Non-Litigation	Paralegal	123	\$213	\$254	\$306	\$262	\$228	\$219
Intellectual Property: Trademarks	Litigation	Partner	19	\$612	\$763	\$965	\$782	\$673	\$610
		Associate	16	\$451	\$589	\$719	\$584	\$488	\$453
	Non-Litigation	Partner	115	\$450	\$573	\$725	\$608	\$620	\$629
		Associate	75	\$325	\$390	\$479	\$423	\$411	\$391
		Paralegal	75	\$210	\$238	\$321	\$258	\$254	\$241
Miscellaneous: Billing or Administrative Matter	Non-Litigation	Partner	76	\$904	\$1,005	\$1,187	\$1,059	\$1,080	\$969
		Associate	51	\$488	\$613	\$790	\$645	\$689	\$642
Miscellaneous: General Advice & Counsel	Non-Litigation	Partner	91	\$718	\$955	\$1,236	\$984	\$972	\$933
		Associate	45	\$401	\$490	\$699	\$590	\$641	\$609
		Paralegal	17	\$285	\$375	\$450	\$362	\$321	\$361
Real Estate: Construction/ Development	Litigation	Partner	21	\$465	\$695	\$760	\$645	\$576	\$509
		Associate	13	\$338	\$360	\$520	\$410	\$357	\$308

Case 2:19-ml-02905-JAK-MRW Document 815-1 Filed 09/22/23 Page 126 of 302 Page ID

#:25621

Section I: High-Level Data Cuts

Detailed Practice Area

2022 — Real Rates for A	22 — Real Rates for Associate, Paralegal, Partner							Trend Analysis - Mean			
Practice Area	Matter Type	Role	n	First Quartile	Median	Third Quartile	2022	2021	2020		
Real Estate: Easement and Right of Way	Non-Litigation	Partner	17	\$350	\$395	\$505	\$449	\$434	\$506		
Real Estate: Land Use/Zoning/Restrictive Covenants	Non-Litigation	Partner	48	\$476	\$565	\$740	\$629	\$628	\$591		
		Associate	20	\$240	\$403	\$565	\$430	\$428	\$389		
Real Estate: Leasing	Litigation	Partner	36	\$250	\$380	\$600	\$446	\$501	\$344		
		Associate	30	\$260	\$383	\$525	\$391	\$390	\$249		
Non-L	Non-Litigation	Partner	106	\$395	\$536	\$726	\$574	\$555	\$537		
		Associate	76	\$291	\$413	\$471	\$406	\$402	\$393		
Real Estate: Other	Litigation	Partner	109	\$440	\$550	\$730	\$614	\$653	\$531		
		Associate	91	\$333	\$401	\$503	\$437	\$443	\$431		
		Paralegal	53	\$190	\$260	\$325	\$252	\$242	\$222		
	Non-Litigation	Partner	139	\$385	\$530	\$729	\$571	\$512	\$532		
		Associate	92	\$295	\$385	\$509	\$417	\$370	\$374		
		Paralegal	42	\$168	\$215	\$254	\$217	\$218	\$200		

Case 2:19-ml-02905-JAK-MRW Document 815-1 Filed 09/22/23 Page 127 of 302 Page ID

#:25622

Section I: High-Level Data Cuts

Detailed Practice Area

2022 — Real Rates for Associate, Paralegal, Partner							Trend Analysis - Mean		
Practice Area	Matter Type	Role	n	First Quartile	Median	Third Quartile	2022	2021	2020
Real Estate: Property/Land Acquisition or Divestiture	Non-Litigation	Partner	118	\$475	\$626	\$915	\$744	\$658	\$614
		Associate	87	\$379	\$520	\$608	\$557	\$514	\$420
		Paralegal	25	\$190	\$250	\$360	\$278	\$252	\$233
Real Estate: Titles	Litigation	Partner	223	\$295	\$325	\$400	\$354	\$344	\$328
		Associate	124	\$224	\$250	\$300	\$269	\$278	\$257
-	Non-Litigation Pa	Partner	758	\$260	\$306	\$400	\$350	\$341	\$324
		Associate	584	\$215	\$250	\$300	\$289	\$281	\$261
		Paralegal	446	\$105	\$135	\$165	\$150	\$144	\$142
Requests for Information: Subpoena	Litigation	Partner	121	\$395	\$645	\$933	\$699	\$703	\$672
		Associate	92	\$310	\$549	\$691	\$536	\$502	\$454
		Paralegal	51	\$195	\$250	\$339	\$268	\$259	\$238

Case 2:19-ml-02905-JAK-MRW Document 815-1 Filed 09/22/23 Page 128 of 302 Page ID

#:25623

Section I: High-Level Data Cuts

Firm Size

2022 — Real Rates	022 — Real Rates for Associate and Partner									
Firm Size	Matter Type	Role	n	First Quartile	Median	Third Quartile	2022	2021	2020	
50 Lawyers or Fewer	Litigation	Partner	664	\$265	\$345	\$450	\$388	\$376	\$356	
		Associate	459	\$195	\$250	\$325	\$275	\$283	\$256	
	Non-Litigation	Partner	952	\$295	\$399	\$525	\$424	\$420	\$405	
		Associate	628	\$219	\$265	\$336	\$285	\$276	\$287	
51-200 Lawyers	Litigation	Partner	756	\$305	\$400	\$586	\$467	\$455	\$435	
		Associate	476	\$225	\$281	\$385	\$323	\$313	\$293	
	Non-Litigation	Partner	1013	\$375	\$480	\$635	\$533	\$542	\$528	
		Associate	611	\$250	\$325	\$425	\$362	\$361	\$342	
201-500 Lawyers	Litigation	Partner	822	\$425	\$555	\$719	\$604	\$573	\$558	
		Associate	708	\$300	\$380	\$465	\$411	\$389	\$381	
	Non-Litigation	Partner	1428	\$422	\$567	\$785	\$644	\$633	\$616	
		Associate	1147	\$315	\$420	\$560	\$461	\$439	\$423	
501-1,000 Lawyers	Litigation	Partner	1012	\$605	\$760	\$995	\$846	\$810	\$765	
		Associate	1135	\$400	\$535	\$695	\$577	\$542	\$509	

Case 2:19-ml-02905-JAK-MRW Document 815-1 Filed 09/22/23 Page 129 of 302 Page ID

#:25624

Section I: High-Level Data Cuts

Firm Size

2022 — Real Rates	022 — Real Rates for Associate and Partner									
Firm Size	Matter Type	Role	n	First Quartile	Median	Third Quartile	2022	2021	2020	
501-1,000 Lawyers	Non-Litigation	Partner	1973	\$625	\$890	\$1,275	\$977	\$943	\$912	
		Associate	2243	\$450	\$627	\$845	\$669	\$660	\$612	
More Than 1,000 Lawyers	Litigation	Partner	707	\$715	\$895	\$1,148	\$955	\$919	\$891	
		Associate	838	\$450	\$570	\$760	\$621	\$600	\$572	
	Non-Litigation	Partner	1741	\$841	\$1,065	\$1,360	\$1,113	\$1,073	\$1,025	
		Associate	2027	\$505	\$685	\$918	\$730	\$722	\$676	

Case 2:19-mI-02905-JAK-MRW Document 815-1 Filed 09/22/23 Page 130 of 302 Page ID

Section II: Industry Analysis

All data and analysis based on data collected thru Q2 2022

Case 2:19-ml-02905-JAK-MRW Document 815-1 Filed 09/22/23 Page 131 of 302 Page ID #:25626

Section II: Industry Analysis

All

2022 — Real Rates	for Associa	te and Pa	rtner			Trend Analysis - Mean			
Industry	Matter Type	Role	n	First Quartile	Median	Third Quartile	2022	2021	2020
Basic Materials and Utilities	Litigation	Partner	323	\$283	\$395	\$590	\$454	\$445	\$439
		Associate	251	\$230	\$300	\$395	\$328	\$302	\$306
	Non-Litigation	Partner	399	\$472	\$658	\$1,089	\$848	\$816	\$753
		Associate	308	\$386	\$595	\$955	\$686	\$696	\$548
Consumer Goods	Litigation	Partner	226	\$305	\$366	\$510	\$466	\$453	\$439
		Associate	151	\$225	\$281	\$390	\$328	\$307	\$305
	Non-Litigation	Partner	316	\$460	\$617	\$814	\$652	\$629	\$616
		Associate	148	\$314	\$385	\$510	\$435	\$446	\$412
Consumer Services	Litigation	Partner	638	\$425	\$605	\$840	\$674	\$612	\$622
		Associate	636	\$335	\$440	\$599	\$506	\$454	\$435
	Non-Litigation	Partner	764	\$472	\$638	\$945	\$780	\$689	\$698
		Associate	757	\$388	\$530	\$734	\$608	\$514	\$495
Financials Excluding Insurance	Litigation	Partner	1,126	\$375	\$561	\$808	\$639	\$621	\$596
		Associate	982	\$272	\$389	\$569	\$442	\$439	\$414
	Non-Litigation	Partner	2,911	\$560	\$875	\$1,270	\$938	\$943	\$901
		Associate	2,764	\$419	\$610	\$875	\$666	\$677	\$638

Case 2:19-ml-02905-JAK-MRW Document 815-1 Filed 09/22/23 Page 132 of 302 Page ID #:25627

Section II: Industry Analysis

All

2022 — Real Rates	for Associa	te and Pa	rtner				Trer	nd Analys	is - Mean
Industry	Matter Type	Role	n	First Quartile	Median	Third Quartile	2022	2021	2020
Health Care	Litigation	Partner	657	\$425	\$680	\$925	\$685	\$713	\$670
		Associate	598	\$373	\$500	\$670	\$506	\$519	\$476
	Non-Litigation	Partner	424	\$471	\$610	\$950	\$694	\$762	\$751
		Associate	360	\$319	\$468	\$676	\$491	\$553	\$527
Industrials	Litigation	Partner	214	\$498	\$700	\$1,095	\$808	\$691	\$595
		Associate	156	\$429	\$540	\$742	\$588	\$495	\$418
	Non-Litigation	Partner	712	\$435	\$628	\$1,031	\$776	\$705	\$670
		Associate	627	\$367	\$494	\$752	\$567	\$517	\$473
Insurance	Litigation	Partner	353	\$300	\$390	\$605	\$533	\$522	\$463
		Associate	242	\$250	\$316	\$665	\$448	\$445	\$394
	Non-Litigation	Partner	1,069	\$290	\$380	\$654	\$536	\$522	\$545
		Associate	807	\$229	\$283	\$475	\$394	\$396	\$392
Technology and Telecommunications	Litigation	Partner	601	\$550	\$704	\$987	\$782	\$735	\$689
		Associate	640	\$361	\$489	\$710	\$544	\$504	\$467
	Non-Litigation	Partner	1,309	\$510	\$710	\$975	\$774	\$743	\$725
		Associate	1,255	\$350	\$495	\$698	\$540	\$510	\$511

Case 2:19-ml-02905-JAK-MRW Document 815-1 Filed 09/22/23 Page 133 of 302 Page ID #:25628

Section II: Industry Analysis

All

By Role

2022 — Real Rates	for Associa	ite, Paral	egal, Partno	er		Т	rend Analy	sis - Mean
Industry	Role	n	First Quartile	Median	Third Quartile	2022	2021	2020
Basic Materials and Utilities	Partner	682	\$365	\$550	\$836	\$678	\$654	\$599
	Associate	540	\$280	\$400	\$680	\$528	\$510	\$415
	Paralegal	299	\$115	\$178	\$300	\$221	\$222	\$183
Consumer Goods	Partner	517	\$361	\$496	\$707	\$574	\$559	\$539
	Associate	286	\$255	\$350	\$450	\$382	\$380	\$363
	Paralegal	197	\$125	\$160	\$225	\$187	\$189	\$186
Consumer Services	Partner	1,291	\$450	\$624	\$880	\$733	\$654	\$663
	Associate	1,312	\$353	\$491	\$700	\$563	\$486	\$469
	Paralegal	478	\$187	\$270	\$350	\$279	\$251	\$242
Financials Excluding Insurance	Partner	3,804	\$491	\$760	\$1,140	\$848	\$855	\$816
	Associate	3,608	\$360	\$541	\$800	\$603	\$618	\$578
	Paralegal	1,488	\$184	\$250	\$349	\$265	\$267	\$253
Health Care	Partner	1,005	\$450	\$665	\$927	\$689	\$733	\$700
	Associate	910	\$340	\$489	\$670	\$500	\$534	\$496
	Paralegal	415	\$154	\$235	\$291	\$235	\$231	\$219
Industrials	Partner	834	\$445	\$650	\$1,051	\$783	\$701	\$646

Case 2:19-ml-02905-JAK-MRW Document 815-1 Filed 09/22/23 Page 134 of 302 Page ID #:25629

Section II: Industry Analysis

All

By Role

2022 — Real Rates	for Associa	te, Paral	egal, Partno	er		Т	rend Analy	sis - Mean
Industry	Role	n	First Quartile	Median	Third Quartile	2022	2021	2020
Industrials	Associate							
		724	\$375	\$500	\$748	\$571	\$511	\$455
	Paralegal							
		340	\$185	\$292	\$400	\$297	\$263	\$245
Insurance	Partner							
		5,555	\$175	\$210	\$275	\$289	\$288	\$291
	Associate							
		4,174	\$160	\$183	\$235	\$235	\$235	\$230
	Paralegal							
		3,144	\$90	\$95	\$111	\$111	\$112	\$111
Technology and	Partner							
Telecommunications		1,753	\$525	\$710	\$979	\$777	\$741	\$714
	Associate							
		1,781	\$350	\$495	\$700	\$541	\$508	\$497
	Paralegal							
		653	\$190	\$245	\$323	\$257	\$252	\$239

Basic Materials and Utilities

By Practice Area and Matter Type

2022 — Real Rates for	Associate a	nd Partne	er				Trend Analysis - Mean			
Practice Area	Matter Type	Role	n	First Quartile	Median	Third Quartile	2022	2021	2020	
Commercial	Litigation	Partner	16	\$448	\$721	\$1,045	\$734	\$617	\$636	
	Non-Litigation	Partner	49	\$582	\$663	\$875	\$758	\$647	\$647	
Corporate: Mergers, Acquisitions and Divestitures	Non-Litigation	Partner	57	\$485	\$1,272	\$1,650	\$1,049	\$997	\$955	
Corporate: Regulatory and Compliance	Non-Litigation	Partner	39	\$449	\$598	\$805	\$636	\$691	\$729	
		Associate	20	\$354	\$445	\$598	\$500	\$440	\$501	
Corporate: Tax	Non-Litigation	Partner	12	\$480	\$778	\$1,283	\$915	\$727	\$583	
Employment and Labor: Other	Non-Litigation	Partner	46	\$414	\$450	\$504	\$466	\$475	\$476	
		Associate	17	\$288	\$340	\$378	\$342	\$337	\$297	
Environmental	Non-Litigation	Partner	49	\$428	\$531	\$779	\$610	\$572	\$561	
		Associate	28	\$330	\$426	\$588	\$475	\$514	\$439	

Consumer Goods

By Practice Area and Matter Type

2022 — Real Rates for	D22 — Real Rates for Associate and Partner								
Practice Area	Matter Type	Role	n	First Quartile	Median	Third Quartile	2022	2021	2020
Commercial	Litigation	Partner	76	\$368	\$479	\$680	\$569	\$633	\$550
		Associate	51	\$365	\$395	\$469	\$416	\$467	\$401
	Non-Litigation	Partner	120	\$448	\$586	\$707	\$615	\$576	\$550
		Associate	65	\$330	\$370	\$485	\$404	\$402	\$393
Corporate: Regulatory and Compliance	Non-Litigation	Partner	30	\$791	\$901	\$1,000	\$888	\$831	\$825
Employment and Labor: Other	Non-Litigation	Partner	52	\$443	\$535	\$688	\$582	\$540	\$584
		Associate	18	\$310	\$368	\$380	\$373	\$385	\$365
Environmental	Litigation	Partner	13	\$350	\$437	\$675	\$676	\$391	\$370
Intellectual Property: Patents	Non-Litigation	Partner	11	\$458	\$500	\$609	\$520	\$617	\$526

Section II: Industry Analysis

Consumer Services

By Practice Area and Matter Type

2022 — Real Rates for A	Associate al		:r	-		-	irenc	l Analysi	s - mea
Practice Area	Matter Type	Role	n	First Quartile	Median	Third Quartile	2022	2021	2020
Bankruptcy and Collections	Litigation	Partner	15	\$273	\$315	\$619	\$454	\$485	\$546
Commercial	Litigation	Partner	237	\$450	\$675	\$893	\$724	\$631	\$657
		Associate	227	\$356	\$445	\$610	\$529	\$447	\$425
	Non-Litigation	Partner	68	\$489	\$626	\$786	\$677	\$641	\$641
		Associate	52	\$353	\$442	\$595	\$493	\$428	\$453
Corporate: Mergers, Acquisitions and Divestitures	Non-Litigation	Partner	45	\$497	\$742	\$1,734	\$1,010	\$804	\$879
Corporate: Other	Non-Litigation	Partner	172	\$593	\$972	\$1,732	\$1,058	\$855	\$806
		Associate	139	\$577	\$734	\$1,178	\$818	\$602	\$543
Corporate: Regulatory and Compliance	Non-Litigation	Partner	217	\$481	\$583	\$788	\$670	\$655	\$659
		Associate	198	\$368	\$490	\$685	\$551	\$508	\$498
Employment and Labor: Discrimination, Retaliation and Harassment / EEO	Litigation	Partner	70	\$300	\$365	\$480	\$398	\$374	\$391
		Associate	56	\$296	\$341	\$423	\$355	\$328	\$301
mployment and Labor: Other	Litigation	Partner	73	\$395	\$540	\$672	\$546	\$494	\$482
-		Associate	56	\$275	\$325	\$426	\$344	\$350	\$339
	Non-Litigation	Partner	47	\$450	\$490	\$588	\$543	\$520	\$529
		Associate	57	\$380	\$450	\$500	\$431	\$453	\$389
mployment and Labor: Jnion Relations and Negotiations / NLRB	Litigation	Partner	18	\$379	\$485	\$669	\$542	\$559	\$622

Consumer Services

By Practice Area and Matter Type

2022 — Real Rates for	Associate a	nd Partne	er				Trend Analysis - Mean			
Practice Area	Matter Type	Role	n	First Quartile	Median	Third Quartile	2022	2021	2020	
Employment and Labor: Union Relations and Negotiations / NLRB	Non-Litigation	Partner	23	\$550	\$653	\$886	\$750	\$673	\$542	
Employment and Labor: Wages, Tips and Overtime	Litigation	Partner	25	\$450	\$485	\$529	\$487	\$430	\$431	
		Associate	25	\$280	\$350	\$475	\$371	\$368	\$341	
Intellectual Property: Patents	Non-Litigation	Partner	63	\$418	\$518	\$651	\$613	\$552	\$623	
Intellectual Property: Trademarks	Non-Litigation	Partner	12	\$466	\$585	\$691	\$604	\$612	\$553	
Real Estate: Leasing	Non-Litigation	Partner	26	\$395	\$453	\$600	\$528	\$491	\$502	
		Associate	28	\$309	\$413	\$472	\$420	\$418	\$384	
Real Estate: Other	Litigation	Partner	29	\$400	\$575	\$700	\$578	\$588	\$510	
		Associate	22	\$291	\$338	\$371	\$354	\$374	\$382	
	Non-Litigation	Partner	58	\$383	\$470	\$782	\$563	\$472	\$493	
		Associate	53	\$290	\$375	\$500	\$383	\$340	\$337	

2022 — Real Rates for	r Associate and Partner							Trend Analysis - Mear			
Practice Area	Matter Type	Role	n	First Quartile	Median	Third Quartile	2022	2021	2020		
Bankruptcy and Collections	Litigation	Partner	153	\$333	\$430	\$586	\$501	\$504	\$474		
		Associate	104	\$270	\$322	\$410	\$366	\$386	\$377		
	Non-Litigation	Partner	195	\$325	\$400	\$495	\$443	\$438	\$411		
		Associate	101	\$248	\$333	\$393	\$340	\$329	\$312		
Commercial	Litigation	Partner	267	\$426	\$585	\$862	\$707	\$630	\$589		
		Associate	204	\$275	\$400	\$590	\$476	\$429	\$392		
	Non-Litigation	Partner	145	\$620	\$905	\$1,264	\$963	\$1,004	\$1,023		
		Associate	112	\$393	\$563	\$806	\$628	\$671	\$697		
Corporate: Corporate Development	Non-Litigation	Partner	28	\$511	\$721	\$1,042	\$856	\$866	\$695		
Corporate: Governance	Non-Litigation	Partner	23	\$724	\$1,000	\$1,560	\$1,042	\$1,031	\$1,014		
		Associate	23	\$514	\$610	\$856	\$702	\$665	\$634		
Corporate: Mergers, Acquisitions and Divestitures	Non-Litigation	Partner	27	\$773	\$975	\$1,155	\$962	\$1,100	\$1,129		
		Associate	17	\$532	\$623	\$888	\$656	\$708	\$704		
Corporate: Other	Litigation	Partner	237	\$395	\$577	\$849	\$690	\$678	\$644		
-		Associate	181	\$289	\$416	\$602	\$471	\$493	\$455		
	Non-Litigation	Partner	463	\$651	\$1,095	\$1,449	\$1,076	\$978	\$940		
		Associate	468	\$500	\$701	\$944	\$738	\$686	\$659		
Corporate: Regulatory and Compliance	Litigation	Partner	85	\$610	\$778	\$1,010	\$854	\$851	\$835		

2022 — Real Rates for	r Associate and Partner						Trend Analysis - Mear			
Practice Area	Matter Type	Role	n	First Quartile	Median	Third Quartile	2022	2021	2020	
Corporate: Regulatory and Compliance	Litigation	Associate	73	\$420	\$535	\$679	\$562	\$568	\$579	
	Non-Litigation	Partner	89	\$927	\$1,130	\$1,424	\$1,176	\$1,075	\$1,119	
		Associate	101	\$558	\$725	\$910	\$767	\$719	\$734	
Corporate: Tax	Non-Litigation	Partner	66	\$766	\$1,061	\$1,423	\$1,112	\$1,124	\$1,106	
		Associate	53	\$419	\$591	\$953	\$754	\$731	\$705	
Corporate: Treasury	Non-Litigation	Partner	31	\$800	\$940	\$1,019	\$961	\$887	\$1,022	
		Associate	23	\$380	\$450	\$648	\$544	\$460	\$443	
Employment and Labor: Compensation and Benefits	Non-Litigation	Partner	59	\$673	\$765	\$904	\$836	\$851	\$705	
		Associate	61	\$336	\$442	\$531	\$484	\$575	\$433	
Employment and Labor: Discrimination, Retaliation and Harassment / EEO	Litigation	Partner	40	\$394	\$490	\$663	\$568	\$651	\$554	
		Associate	23	\$295	\$323	\$380	\$389	\$504	\$360	
Employment and Labor: ERISA	Non-Litigation	Partner	17	\$605	\$795	\$795	\$735	\$726	\$832	
Employment and Labor: Other	Litigation	Partner	135	\$616	\$820	\$968	\$857	\$855	\$758	
		Associate	126	\$382	\$530	\$625	\$527	\$562	\$517	
	Non-Litigation	Partner	196	\$375	\$503	\$806	\$656	\$628	\$620	
		Associate	112	\$295	\$379	\$600	\$498	\$466	\$439	
Employment and Labor: Wrongful Termination	Litigation	Partner	12	\$540	\$624	\$684	\$606	\$492	\$779	
Finance and Securities: Debt/Equity Offerings	Non-Litigation	Partner	60	\$646	\$781	\$1,030	\$876	\$904	\$903	

2022 — Real Rates for	r Associate and Partner							Trend Analysis - Mean			
Practice Area	Matter Type	Role	n	First Quartile	Median	Third Quartile	2022	2021	2020		
Finance and Securities: Debt/Equity Offerings	Non-Litigation	Associate	41	\$381	\$457	\$582	\$513	\$547	\$551		
Finance and Securities: Fiduciary Services	Litigation	Partner	35	\$508	\$604	\$776	\$644	\$694	\$667		
		Associate	22	\$383	\$472	\$565	\$471	\$418	\$384		
	Non-Litigation	Partner	44	\$454	\$540	\$912	\$694	\$687	\$675		
		Associate	21	\$290	\$350	\$390	\$394	\$410	\$391		
Finance and Securities: Investments and Other Financial Instruments	Litigation	Partner	30	\$787	\$962	\$1,211	\$941	\$881	\$1,002		
		Associate	35	\$541	\$640	\$769	\$678	\$559	\$568		
	Non-Litigation	Partner	688	\$737	\$1,020	\$1,354	\$1,060	\$1,091	\$1,001		
		Associate	753	\$501	\$690	\$908	\$725	\$767	\$700		
Finance and Securities: Loans and Financing	Litigation	Partner	67	\$415	\$541	\$711	\$664	\$633	\$546		
		Associate	71	\$265	\$315	\$479	\$411	\$402	\$367		
	Non-Litigation	Partner	973	\$564	\$855	\$1,319	\$950	\$942	\$891		
		Associate	919	\$428	\$635	\$904	\$679	\$680	\$625		
Finance and Securities: Securities and Banking Regulations	Non-Litigation	Partner	41	\$850	\$1,229	\$1,425	\$1,124	\$1,009	\$1,036		
		Associate	15	\$535	\$680	\$929	\$689	\$634	\$619		
General Liability: Consumer Related Claims	Litigation	Partner	11	\$393	\$662	\$753	\$616	\$634	\$532		
Miscellaneous: General Advice & Counsel	Non-Litigation	Partner	37	\$680	\$871	\$1,050	\$871	\$832	\$897		
Real Estate: Other	Litigation	Partner	69	\$453	\$610	\$753	\$641	\$671	\$540		

2022 — Real Rates	for Associate a	nd Partn	er				Tren	d Analysi	s - Mean
Practice Area	Matter Type	Role	n	First Quartile	Median	Third Quartile	2022	2021	2020
Real Estate: Other	Litigation	Associate							
			65	\$350	\$435	\$525	\$465	\$440	\$436
	Non-Litigation	Partner							
			23	\$540	\$765	\$870	\$740	\$593	\$733
		Associate							
			16	\$462	\$630	\$802	\$632	\$488	\$581

Healthcare

By Practice Area and Matter Type

2022 — Real Rates for	Associate a	nd Partne	er				Trend Analysis - Mean			
Practice Area	Matter Type	Role	n	First Quartile	Median	Third Quartile	2022	2021	2020	
Corporate: Regulatory and Compliance	Litigation	Partner	42	\$631	\$844	\$924	\$807	\$807	\$778	
	Non-Litigation	Partner	83	\$445	\$585	\$876	\$657	\$613	\$617	
		Associate	66	\$316	\$383	\$670	\$454	\$438	\$413	
Employment and Labor: Discrimination, Retaliation and Harassment / EEO	Litigation	Partner	11	\$391	\$628	\$711	\$570	\$575	\$552	

Industrials

By Practice Area and Matter Type

2022 — Real Rates for	Associate and Partner							Trend Analysis - Mea			
Practice Area	Matter Type	Role	n	First Quartile	Median	Third Quartile	2022	2021	2020		
Commercial	Litigation	Partner	1.0	+ 4 7 1	÷E 4 5	÷1 441	+027	+710	+700		
			16	\$471	\$545	\$1,441	\$837	\$718	\$720		
		Associate									
			11	\$284	\$349	\$690	\$529	\$652	\$591		
	Non-Litigation	Partner	26	+=<=	+070	+4.060	+0.00	+ 670	+ 6 4 6		
			36	\$565	\$878	\$1,062	\$860	\$679	\$646		
		Associate		+2.42	+ 420	+700	+524	+ 4 6 4	+ 42.4		
			17	\$343	\$428	\$709	\$531	\$461	\$434		
Corporate: Mergers, Acquisitions and	Non-Litigation	Partner									
Divestitures			107	\$758	\$1,115	\$1,650	\$1,190	\$1,050	\$926		
		Associate									
			164	\$529	\$770	\$925	\$762	\$715	\$619		
Corporate: Other	Litigation	Partner	100	1500					1 7 9 9		
-			106	\$586	\$891	\$1,120	\$883	\$846	\$739		
		Associate									
			86	\$459	\$620	\$778	\$622	\$560	\$486		
	Non-Litigation	Partner									
			348	\$436	\$656	\$1,073	\$781	\$743	\$752		
		Associate									
			329	\$365	\$485	\$735	\$547	\$533	\$539		
Corporate: Regulatory and Compliance	Non-Litigation	Partner	10		10.50			1750	1.5.10		
compnance			42	\$625	\$968	\$1,144	\$902	\$753	\$643		
		Associate		1510	1 6 9 5			1510			
			30	\$512	\$635	\$816	\$660	\$548	\$486		
Corporate: Tax	Non-Litigation	Partner									
			28	\$628	\$947	\$1,022	\$894	\$754	\$759		
Employment and Labor:	Non-Litigation	Partner									
Compensation and Benefits			19	\$514	\$623	\$910	\$698	\$786	\$740		
Employment and Labor:	Non-Litigation	Partner									
Other			96	\$418	\$484	\$612	\$544	\$554	\$564		
		Associate									
			53	\$306	\$412	\$450	\$400	\$380	\$401		
Environmental	Litigation	Partner									
			12	\$493	\$568	\$654	\$569	\$550	\$562		

Industrials

2022 — Real Rates fo	r Associate a	nd Partne	er				Trend	Trend Analysis - Mean		
Practice Area	Matter Type	Role	n	First Quartile	Median	Third Quartile	2022	2021	2020	
Environmental	Non-Litigation	Partner	21	\$495	\$685	\$1,150	\$861	\$756	\$634	
Intellectual Property: Oth	1er Non-Litigation	Partner	14	\$405	\$513	\$823	\$646	\$648	\$629	
Intellectual Property: Patents	Non-Litigation	Partner	37	\$306	\$370	\$450	\$444	\$422	\$436	
		Associate	23	\$175	\$239	\$265	\$226	\$275	\$287	

Insurance

By Practice Area and Matter Type

2022 — Real Rates for	Associate a	na Partn	er				Iren	s - Mea	
Practice Area	Matter Type	Role	n	First Quartile	Median	Third Quartile	2022	2021	2020
Corporate: Other	Non-Litigation	Partner	141	\$400	\$685	\$940	\$755	\$707	\$743
		Associate	92	\$386	\$475	\$738	\$580	\$526	\$532
Corporate: Tax	Non-Litigation	Partner	40	\$791	\$960	\$1,155	\$995	\$1,039	\$1,022
Employment and Labor: Other	Non-Litigation	Partner	74	\$415	\$470	\$649	\$595	\$543	\$572
		Associate	40	\$303	\$364	\$500	\$451	\$424	\$390
Insurance Defense: Asbestos/Mesothelioma	Litigation	Partner	24	\$175	\$175	\$180	\$186	\$194	\$209
nsurance Defense: Auto and Transportation	Litigation	Partner	1,169	\$165	\$180	\$205	\$223	\$219	\$226
		Associate	889	\$145	\$162	\$180	\$165	\$164	\$158
Insurance Defense: Consumer Related Claims	Litigation	Partner	53	\$177	\$225	\$350	\$312	\$312	\$397
Insurance Defense: Insurer Work Comp	Litigation	Partner	262	\$155	\$165	\$185	\$182	\$192	\$200
		Associate	204	\$145	\$154	\$160	\$154	\$153	\$154
Insurance Defense: Marine	Litigation	Partner	34	\$164	\$200	\$245	\$207	\$263	\$231
Insurance Defense: Other	Litigation	Partner	1,696	\$175	\$198	\$245	\$241	\$243	\$230
		Associate	1,080	\$160	\$175	\$200	\$187	\$185	\$183
insurance Defense: Personal Injury/Wrongful Death	Litigation	Partner	198	\$160	\$180	\$200	\$191	\$187	\$189
		Associate	156	\$145	\$159	\$175	\$163	\$161	\$158
Insurance Defense: Pollution	Litigation	Partner	120	\$190	\$220	\$250	\$255	\$242	\$233

Insurance

2022 – Real Rates fo	Trend Analysis - Mean								
Practice Area	Matter Type	Role	n	First Quartile	Median	Third Quartile	2022	2021	2020
Insurance Defense: Pollution	Litigation	Associate	53	\$180	\$195	\$215	\$212	\$209	\$205
Insurance Defense: Premises	Litigation	Partner	756	\$170	\$185	\$225	\$216	\$221	\$220
Insurance Defense: Product and Product Liability	Litigation	Partner	106	\$178	\$183	\$200	\$203	\$193	\$196
		Associate	71	\$155	\$170	\$185	\$189	\$172	\$172
Insurance Defense: Professional Liability	Litigation	Partner	111	\$185	\$215	\$292	\$264	\$256	\$243
		Associate	55	\$173	\$190	\$293	\$223	\$226	\$205
Insurance Defense: Property Damage	Litigation	Partner	606	\$175	\$210	\$250	\$228	\$227	\$226
		Associate	495	\$160	\$182	\$220	\$194	\$189	\$184

Section II: Industry Analysis

Technology and Telecommunications

2022 — Real Rates for	Associate a	na Partne	r				Irend	l Analysi	s - Mea
Practice Area	Matter Type	Role	n	First Quartile	Median	Third Quartile	2022	2021	2020
Bankruptcy and Collections	Litigation	Partner	14	\$520	\$570	\$628	\$567	\$578	\$493
Commercial	Litigation	Partner	100	\$606	\$871	\$1,084	\$894	\$845	\$776
		Associate	164	\$350	\$571	\$756	\$567	\$557	\$439
	Non-Litigation	Partner	50	\$400	\$613	\$881	\$649	\$666	\$633
		Associate	32	\$391	\$432	\$721	\$540	\$506	\$473
Corporate: Antitrust and Competition	Litigation	Partner	17	\$837	\$949	\$1,080	\$992	\$810	\$811
		Associate	49	\$55	\$496	\$655	\$454	\$493	\$672
	Non-Litigation	Partner	33	\$949	\$1,210	\$1,453	\$1,227	\$1,141	\$1,069
		Associate	51	\$590	\$720	\$912	\$732	\$694	\$659
Corporate: Governance	Non-Litigation	Partner	63	\$1,000	\$1,238	\$1,553	\$1,269	\$1,270	\$1,172
		Associate	59	\$695	\$780	\$949	\$807	\$781	\$707
Corporate: Mergers, Acquisitions and Divestitures	Non-Litigation	Partner	60	\$749	\$868	\$978	\$899	\$804	\$842
		Associate	76	\$486	\$486	\$668	\$587	\$492	\$559
Corporate: Other	Litigation	Partner	120	\$597	\$803	\$1,022	\$836	\$864	\$771
		Associate	93	\$401	\$488	\$683	\$550	\$514	\$480
	Non-Litigation	Partner	275	\$631	\$864	\$1,065	\$874	\$825	\$810
		Associate	205	\$450	\$578	\$710	\$583	\$565	\$545
Corporate: Regulatory and Compliance	Litigation	Partner	20	\$694	\$830	\$838	\$795	\$779	\$799

Technology and Telecommunications

2022 — Real Rates for	Associate a	na Partne	r				Irenc	l Analysi	s - Mea
Practice Area	Matter Type	Role	n	First Quartile	Median	Third Quartile	2022	2021	2020
Corporate: Regulatory and Compliance	Litigation	Associate	22	\$392	\$481	\$510	\$469	\$458	\$509
	Non-Litigation	Partner	233	\$605	\$760	\$920	\$770	\$726	\$711
		Associate	210	\$396	\$510	\$612	\$519	\$488	\$479
Corporate: Tax	Non-Litigation	Partner	80	\$689	\$919	\$1,132	\$936	\$930	\$878
		Associate	75	\$553	\$732	\$934	\$738	\$613	\$611
Employment and Labor: Agreements	Litigation	Partner	12	\$751	\$843	\$1,171	\$895	\$848	\$827
	Non-Litigation	Partner	27	\$430	\$600	\$698	\$565	\$698	\$668
Employment and Labor: Compensation and Benefits	Non-Litigation	Partner	31	\$540	\$650	\$800	\$708	\$723	\$709
		Associate	11	\$383	\$622	\$745	\$569	\$459	\$452
Employment and Labor: Discrimination, Retaliation and Harassment / EEO	Litigation	Partner	19	\$423	\$532	\$655	\$537	\$559	\$553
		Associate	17	\$347	\$375	\$395	\$377	\$354	\$349
	Non-Litigation	Partner	44	\$475	\$525	\$658	\$566	\$541	\$547
Employment and Labor: Other	Litigation	Partner	25	\$612	\$690	\$810	\$700	\$530	\$570
		Associate	22	\$393	\$466	\$575	\$489	\$376	\$345
	Non-Litigation	Partner	152	\$470	\$475	\$678	\$553	\$569	\$617
		Associate	130	\$325	\$340	\$401	\$366	\$371	\$412
General Liability: Consumer Related Claims	Litigation	Associate	19	\$387	\$428	\$530	\$451	\$447	\$413
Government Relations	Non-Litigation	Partner	26	\$776	\$901	\$1,084	\$938	\$678	\$755

Technology and Telecommunications

By Practice Area and Matter Type

2022 — Real Rates fo	2022 — Real Rates for Associate and Partner								
Practice Area	Matter Type	Role	n	First Quartile	Median	Third Quartile	2022	2021	2020
Government Relations	Non-Litigation	Associate	48	\$414	\$633	\$726	\$543	\$510	\$539
Intellectual Property: Patents	Litigation	Partner	111	\$606	\$832	\$1,077	\$849	\$783	\$755
		Associate	105	\$495	\$670	\$824	\$657	\$607	\$561
	Non-Litigation	Partner	106	\$418	\$755	\$994	\$726	\$602	\$538
		Associate	148	\$325	\$484	\$724	\$543	\$477	\$442
Intellectual Property: Trademarks	Litigation	Partner	11	\$721	\$942	\$1,054	\$870	\$746	\$618
	Non-Litigation	Partner	38	\$443	\$549	\$650	\$568	\$602	\$644
		Associate	39	\$303	\$360	\$410	\$368	\$360	\$366

Case 2:19-mI-02905-JAK-MRW Document 815-1 Filed 09/22/23 Page 151 of 302 Page ID

Section III: Practice Area Analysis

All data and analysis based on data collected thru Q2 2022

Case 2:19-ml-02905-JAK-MRW Document 815-1 Filed 09/22/23 Page 152 of 302 Page ID #:25647

Section III: Practice Area Analysis

Bankruptcy and Collections

...

2022 — Real Rate	s for Associa	te and P	artner			Т	rend Analy	/sis - Mean
City	Role	n	First Quartile	Median	Third Quartile	2022	2021	2020
Atlanta GA	Partner	11	\$525	\$603	\$650	\$607	\$557	\$523
	Associate	13	\$275	\$325	\$390	\$366	\$408	\$380
Baltimore MD	Partner	14	\$321	\$380	\$472	\$395	\$438	\$436
Chicago IL	Partner	16	\$525	\$748	\$1,256	\$893	\$983	\$1,059
	Associate	13	\$260	\$656	\$910	\$619	\$789	\$734
Dallas TX	Partner	13	\$381	\$525	\$666	\$539	\$502	\$635
Houston TX	Associate	16	\$375	\$384	\$473	\$427	\$436	\$425
Los Angeles CA	Associate	15	\$375	\$415	\$835	\$560	\$376	\$337
Miami FL	Partner	11	\$265	\$375	\$418	\$351	\$401	\$486
New York NY	Partner	60	\$400	\$604	\$815	\$638	\$654	\$638
	Associate	36	\$300	\$375	\$429	\$385	\$433	\$453
Philadelphia PA	Partner	46	\$400	\$495	\$619	\$497	\$494	\$481
	Associate	30	\$290	\$350	\$420	\$369	\$340	\$344
Pittsburgh PA	Partner	17	\$338	\$435	\$460	\$409	\$444	\$404
	Associate	13	\$248	\$341	\$354	\$333	\$361	\$307

Case 2:19-ml-02905-JAK-MRW Document 815-1 Filed 09/22/23 Page 153 of 302 Page ID

#:25648

Section III: Practice Area Analysis

Bankruptcy and Collections By Matter Type and YOE

2022 — Real Rates f	or Partner					Tre	end Analys	sis - Mean
Years of Experience	Matter Type	n	First Quartile	Median	Third Quartile	2022	2021	2020
Fewer Than 21 Years	Litigation							
		64	\$325	\$400	\$525	\$455	\$487	\$454
	Non-Litigation							
		76	\$350	\$402	\$496	\$440	\$514	\$538
21 or More Years	Litigation							
		108	\$325	\$445	\$600	\$505	\$493	\$488
	Non-Litigation							
		122	\$325	\$410	\$526	\$462	\$466	\$500

Section III: Practice Area Analysis

Bankruptcy and Collections By Matter Type and YOE

2022 — Real Rates f	or Associate	Trend Analysis - Mea						
Years of Experience	Matter Type	n	First Quartile	Median	Third Quartile	2022	2021	2020
3 to Fewer Than 7 Years	Litigation	18	\$276	\$348	\$446	\$395	\$364	\$380
	Non-Litigation	35	\$289	\$345	\$400	\$349	\$346	\$306

Case 2:19-ml-02905-JAK-MRW Document 815-1 Filed 09/22/23 Page 155 of 302 Page ID

#:25650

Section III: Practice Area Analysis

Bankruptcy and Collections By Firm Size and Matter Type

				First		Third			
Firm Size	Matter Type	Role	n	Quartile	Median	Quartile	2022	2021	2020
50 Lawyers or Fewer	Litigation	Partner	59	\$275	\$325	\$390	\$360	\$363	\$333
		Associate	44	\$225	\$267	\$332	\$284	\$280	\$258
	Non-Litigation	Partner	49	\$270	\$295	\$325	\$301	\$301	\$366
		Associate	25	\$225	\$244	\$258	\$251	\$230	\$241
51-200 Lawyers	Litigation	Partner	47	\$334	\$378	\$489	\$416	\$392	\$392
		Associate	24	\$230	\$280	\$320	\$296	\$259	\$248
	Non-Litigation	Partner	30	\$345	\$400	\$476	\$406	\$404	\$399
201-500 Lawyers	Litigation	Partner	61	\$398	\$468	\$604	\$502	\$493	\$464
		Associate	43	\$294	\$318	\$422	\$365	\$341	\$317
	Non-Litigation	Partner	85	\$385	\$452	\$580	\$493	\$464	\$442
		Associate	44	\$281	\$350	\$393	\$341	\$343	\$306
501-1,000 _awyers	Litigation	Partner	34	\$525	\$618	\$721	\$633	\$701	\$678
		Associate	24	\$313	\$375	\$471	\$385	\$505	\$513
	Non-Litigation	Partner	20	\$506	\$617	\$685	\$613	\$638	\$701
		Associate	15	\$352	\$383	\$446	\$412	\$485	\$480
More Than L,000 Lawyers	Litigation	Partner	13	\$546	\$1,045	\$1,249	\$932	\$711	\$775
		Associate	12	\$340	\$760	\$866	\$632	\$442	\$450

Section III: Practice Area Analysis

Bankruptcy and Collections By Firm Size and Matter Type

2022 — Real R	ates for Asso	ciate and	Partner				Trer	nd Analys	is - Mean
Firm Size	Matter Type	Role	n	First Quartile	Median	Third Quartile	2022	2021	2020
More Than 1,000 Lawyers	Non-Litigation	Partner	32	\$460	\$657	\$990	\$779	\$914	\$1,041

Case 2:19-ml-02905-JAK-MRW Document 815-1 Filed 09/22/23 Page 157 of 302 Page ID #:25652

Section III: Practice Area Analysis

Commercial

2022 — Real Rate	s for Associa	te and P			-	Tr	end Analy	sis - Mea
City	Role	n	First Quartile	Median	Third Quartile	2022	2021	2020
Atlanta GA	Partner							
		39	\$493	\$625	\$853	\$695	\$699	\$736
	Associate							
		39	\$310	\$342	\$440	\$407	\$431	\$406
Austin TX	Partner							
		14	\$378	\$450	\$495	\$514	\$534	\$510
Birmingham AL	Partner							
		16	\$385	\$427	\$461	\$416	\$419	\$397
	Associate							
		12	\$293	\$304	\$334	\$312	\$302	\$296
Boston MA	Partner							
		20	\$690	\$821	\$1,049	\$843	\$696	\$701
	Associate							
		24	\$479	\$638	\$865	\$680	\$588	\$509
Charlotte NC	Associate							
		18	\$325	\$344	\$416	\$404	\$466	\$422
Chicago IL	Partner							
		103	\$593	\$858	\$1,111	\$871	\$794	\$818
	Associate							
		93	\$325	\$515	\$694	\$541	\$555	\$575
Cleveland OH	Partner							
		40	\$397	\$480	\$565	\$534	\$518	\$571
	Associate							
	, 0000late	30	\$255	\$270	\$290	\$281	\$291	\$310
Dallas TX	Partner							
		22	\$547	\$665	\$1,023	\$734	\$781	\$742
	Associate							
	Associate	21	\$370	\$528	\$725	\$561	\$520	\$511
Derwer CO	Doutroor							
Denver CO	Partner	29	\$495	\$555	\$657	\$586	\$565	\$515
		-	1					

Section III: Practice Area Analysis

_ _ _ _

Commercial

2022 — Real Rate	s for Associa	Trend Analysis - Mean						
City	Role	n	First Quartile	Median	Third Quartile	2022	2021	2020
Denver CO	Associate	25	\$298	\$415	\$455	\$395	\$368	\$336
Houston TX	Partner	14	\$469	\$626	\$859	\$644	\$672	\$768
	Associate	13	\$360	\$509	\$590	\$498	\$467	\$502
Indianapolis IN	Partner	12	\$406	\$445	\$556	\$477	\$474	\$440
Kansas City MO	Partner	35	\$410	\$450	\$536	\$484	\$467	\$466
	Associate	25	\$315	\$374	\$387	\$345	\$339	\$329
Los Angeles CA	Partner	78	\$693	\$849	\$1,071	\$878	\$840	\$813
	Associate	111	\$464	\$686	\$876	\$688	\$722	\$674
Miami FL	Partner	52	\$485	\$601	\$688	\$610	\$562	\$504
	Associate	40	\$315	\$449	\$524	\$432	\$390	\$396
Minneapolis MN	Partner	53	\$576	\$655	\$800	\$673	\$657	\$576
	Associate	58	\$399	\$457	\$529	\$465	\$459	\$380
New York NY	Partner	174	\$628	\$1,128	\$1,499	\$1,108	\$1,040	\$1,033
	Associate	174	\$434	\$680	\$990	\$721	\$617	\$685
Philadelphia PA	Partner	116	\$543	\$728	\$903	\$755	\$677	\$652

Case 2:19-ml-02905-JAK-MRW Document 815-1 Filed 09/22/23 Page 159 of 302 Page ID #:25654

Section III: Practice Area Analysis

Commercial

2022 — Real Rates	Trend Analysis - Mean							
City	Role	n	First Quartile	Median	Third Quartile	2022	2021	2020
Philadelphia PA	Associate	106	\$384	\$430	\$538	\$482	\$446	\$420
Pittsburgh PA	Partner	18	\$481	\$661	\$763	\$657	\$635	\$543
	Associate	17	\$280	\$425	\$515	\$414	\$443	\$377
Portland OR	Partner	16	\$500	\$585	\$655	\$576	\$557	\$495
	Associate	31	\$400	\$435	\$501	\$448	\$406	\$370
San Francisco CA	Partner	43	\$420	\$675	\$1,015	\$735	\$696	\$738
	Associate	34	\$330	\$400	\$533	\$479	\$476	\$445
Seattle WA	Partner	30	\$490	\$556	\$713	\$611	\$531	\$476
	Associate	19	\$380	\$440	\$538	\$455	\$357	\$345
St. Louis MO	Partner	16	\$410	\$561	\$700	\$569	\$603	\$643
Washington DC	Partner	162	\$689	\$821	\$1,058	\$910	\$854	\$869
-	Associate	104	\$456	\$584	\$739	\$622	\$589	\$555

Case 2:19-ml-02905-JAK-MRW Document 815-1 Filed 09/22/23 Page 160 of 302 Page ID #:25655

Section III: Practice Area Analysis

Commercial

By Matter Type and YOE

2022 — Real Rates f	or Partner					Tre	nd Analys	sis - Mean
Years of Experience	Matter Type	n	First Quartile	Median	Third Quartile	2022	2021	2020
Fewer Than 21 Years	Litigation	253	\$405	\$589	\$863	\$670	\$633	\$597
	Non-Litigation	146	\$470	\$628	\$869	\$686	\$662	\$697
21 or More Years	Litigation	418	\$495	\$694	\$995	\$774	\$722	\$694
	Non-Litigation	256	\$572	\$740	\$1,031	\$832	\$825	\$834

Case 2:19-ml-02905-JAK-MRW Document 815-1 Filed 09/22/23 Page 161 of 302 Page ID #:25656

Section III: Practice Area Analysis

_ _ _ _

Commercial

By Matter Type and YOE

- -

2022 — Real Rates f	or Associate					Tre	end Analys	sis - Mean
Years of Experience	Matter Type	n	First Quartile	Median	Third Quartile	2022	2021	2020
Fewer Than 3 Years	Litigation	59	\$319	\$420	\$569	\$453	\$398	\$372
	Non-Litigation	23	\$321	\$368	\$401	\$412	\$361	\$428
3 to Fewer Than 7 Years	Litigation	161	\$300	\$418	\$596	\$491	\$441	\$394
	Non-Litigation	56	\$335	\$409	\$510	\$455	\$439	\$475
7 or More Years	Non-Litigation	78	\$382	\$501	\$605	\$554	\$561	\$572

Case 2:19-ml-02905-JAK-MRW Document 815-1 Filed 09/22/23 Page 162 of 302 Page ID #:25657

Section III: Practice Area Analysis

Commercial

By Firm Size and Matter Type

	lates for Asso		artner			Third	Ire	nd Analys	is - Mea
Firm Size	Matter Type	Role	n	First Quartile	Median	Quartile	2022	2021	2020
50 Lawyers or Fewer	Litigation	Partner	103	\$300	\$379	\$511	\$426	\$422	\$401
		Associate	83	\$225	\$275	\$328	\$296	\$334	\$261
	Non-Litigation	Partner	54	\$320	\$400	\$489	\$424	\$437	\$429
		Associate	25	\$292	\$335	\$363	\$338	\$316	\$312
51-200 Lawyers	Litigation	Partner	143	\$350	\$482	\$625	\$533	\$492	\$455
		Associate	89	\$265	\$328	\$396	\$335	\$321	\$288
	Non-Litigation	Partner	73	\$403	\$500	\$582	\$522	\$548	\$535
		Associate	34	\$268	\$321	\$358	\$326	\$335	\$359
201-500 Lawyers	Litigation	Partner	168	\$450	\$561	\$740	\$624	\$592	\$575
		Associate	153	\$330	\$400	\$450	\$411	\$403	\$386
	Non-Litigation	Partner	102	\$561	\$673	\$795	\$706	\$686	\$636
		Associate	82	\$367	\$434	\$530	\$462	\$429	\$436
501-1,000 _awyers	Litigation	Partner	243	\$630	\$769	\$1,022	\$887	\$817	\$834
		Associate	282	\$392	\$500	\$712	\$576	\$501	\$489
	Non-Litigation	Partner	165	\$664	\$805	\$1,147	\$946	\$931	\$913
		Associate	130	\$397	\$533	\$686	\$589	\$600	\$581
More Than L,000 Lawyers	Litigation	Partner	151	\$879	\$1,103	\$1,345	\$1,132	\$1,012	\$995

Section III: Practice Area Analysis

Commercial

By Firm Size and Matter Type

- -

2022 — Real R	lates for Asso	ociate and F	Partner				Trei	nd Analys	is - Mean
Firm Size	Matter Type	Role	n	First Quartile	Median	Third Quartile	2022	2021	2020
More Than 1,000 Lawyers	Litigation	Associate	173	\$591	\$740	\$945	\$752	\$679	\$646
	Non-Litigation	Partner	96	\$872	\$978	\$1,176	\$1,033	\$1,043	\$1,061
		Associate	71	\$520	\$675	\$875	\$717	\$756	\$714

Case 2:19-ml-02905-JAK-MRW Document 815-1 Filed 09/22/23 Page 164 of 302 Page ID

#:25659

Section III: Practice Area Analysis

Corporate: Mergers, Acquisitions, and Divestitures By City

2022 — Real Rates for Associate and Partner **Trend Analysis - Mean** Third First City Role Median 2022 2021 2020 n Ouartile Quartile Chicago IL Partner 30 \$782 \$985 \$1,251 \$1,056 \$907 \$915 Associate 32 \$497 \$602 \$810 \$683 \$570 \$638 Los Angeles CA Partner 18 \$813 \$869 \$1,043 \$981 \$1,002 \$943 Associate 30 \$486 \$500 \$691 \$615 \$627 \$578 **New York NY** Partner 98 \$1,368 \$1,650 \$1,739 \$1,531 \$1,385 \$1,259 Associate 198 \$713 \$925 \$1,160 \$915 \$834 \$749 Philadelphia PA Partner 28 \$598 \$673 \$1,004 \$820 \$691 \$754 Associate 25 \$443 \$460 \$550 \$554 \$432 \$419 **Pittsburgh PA** Partner 16 \$604 \$699 \$837 \$727 \$595 \$665 San Francisco CA Partner 24 \$810 \$868 \$1,061 \$966 \$959 \$879 Washington DC Partner 50 \$698 \$1,013 \$1,315 \$1,006 \$956 \$942 Associate 39 \$607 \$739 \$830 \$722 \$686 \$578

Section III: Practice Area Analysis

Corporate: Mergers, Acquisitions, and Divestitures By Matter Type and YOE

2022 — Real Rates for Partner

2022 — Real Rates f	022 — Real Rates for Partner									
Years of Experience	Matter Type	n	First Quartile	Median	Third Quartile	2022	2021	2020		
Fewer Than 21 Years	Non-Litigation	88	\$649	\$868	\$1,368	\$982	\$845	\$869		
21 or More Years	Non-Litigation	167	\$625	\$870	\$1,368	\$992	\$944	\$962		

Section III: Practice Area Analysis

Corporate: Mergers, Acquisitions, and Divestitures By Matter Type and YOE

Trend Analysis - Mean

2022 — Real Rates for Associate

							·····,·	
Years of Experience	Matter Type	n	First Quartile	Median	Third Quartile	2022	2021	2020
Fewer Than 3 Years	Non-Litigation	27	\$460	\$486	\$702	\$602	\$519	\$450
3 to Fewer Than 7 Years	Non-Litigation	67	\$460	\$529	\$919	\$686	\$545	\$539
7 or More Years	Non-Litigation	82	\$620	\$734	\$979	\$798	\$641	\$655

Section III: Practice Area Analysis

_ _

Corporate: Mergers, Acquisitions, and Divestitures By Firm Size and Matter Type

- -

-

2022 — Real F	Rates for Asso	ciate and P			Trend Analysis - Mean				
Firm Size	Matter Type	Role	n	First Quartile	Median	Third Quartile	2022	2021	2020
51-200 Lawyers	Non-Litigation	Partner	23	\$390	\$485	\$770	\$550	\$561	\$632
201-500 Lawyers	Non-Litigation	Partner	56	\$572	\$704	\$916	\$741	\$653	\$663
		Associate	41	\$443	\$460	\$510	\$476	\$424	\$396
501-1,000 Lawyers	Non-Litigation	Partner	111	\$700	\$1,216	\$1,650	\$1,149	\$1,021	\$1,061
		Associate	155	\$620	\$829	\$1,115	\$820	\$676	\$660
More Than 1,000 Lawyers	Non-Litigation	Partner	151	\$868	\$1,121	\$1,407	\$1,183	\$1,074	\$1,058
		Associate	217	\$536	\$698	\$925	\$749	\$702	\$699

Section III: Practice Area Analysis

Corporate: Other By City

2022 — Real Rate	s for Associa	te and P	Trend Analysis - Mean					
City	Role	n	First Quartile	Median	Third Quartile	2022	2021	2020
Atlanta GA	Partner	70	\$442	\$613	\$971	\$703	\$736	\$678
	Associate	60	\$385	\$450	\$588	\$479	\$481	\$470
Austin TX	Partner	17	\$387	\$450	\$538	\$502	\$460	\$482
Baltimore MD	Partner	19	\$426	\$614	\$767	\$606	\$664	\$672
	Associate	25	\$311	\$374	\$546	\$452	\$500	\$482
Birmingham AL	Partner	16	\$375	\$423	\$471	\$437	\$419	\$444
	Associate	15	\$294	\$303	\$341	\$314	\$315	\$334
Boston MA	Partner	47	\$513	\$735	\$903	\$733	\$743	\$672
	Associate	45	\$395	\$475	\$610	\$510	\$491	\$460
Charlotte NC	Partner	12	\$539	\$652	\$837	\$751	\$573	\$657
Chicago IL	Partner	192	\$740	\$918	\$1,199	\$962	\$938	\$880
	Associate	179	\$495	\$600	\$730	\$616	\$564	\$576
Cleveland OH	Partner	39	\$485	\$525	\$760	\$616	\$607	\$630
	Associate	17	\$287	\$313	\$399	\$332	\$375	\$342
Dallas TX	Partner	34	\$506	\$739	\$1,038	\$774	\$654	\$719

Section III: Practice Area Analysis

Corporate: Other By City

			First		Third	Trend Analysis - Mea				
City	Role	n	Quartile	Median	Quartile	2022	2021	2020		
Dallas TX	Associate									
		35	\$495	\$596	\$775	\$622	\$527	\$521		
Denver CO	Partner									
		11	\$505	\$565	\$586	\$613	\$634	\$508		
Houston TX	Partner									
		29	\$544	\$905	\$1,123	\$855	\$782	\$782		
	Associate									
	, loboelate	34	\$445	\$595	\$706	\$592	\$580	\$512		
Indiananalia TN	Dartaar									
Indianapolis IN	Partner	11	\$423	\$500	\$668	\$561	\$495	\$432		
			+	+	+		+	+		
Kansas City MO	Partner	34	\$441	\$490	\$589	\$530	\$544	\$532		
		54	344T	\$ 490	\$J05	\$ 3 30	Ъ 244	φJJ2		
	Associate									
		16	\$337	\$384	\$426	\$378	\$367	\$314		
Los Angeles CA	Partner									
		194	\$600	\$875	\$1,185	\$908	\$894	\$874		
	Associate									
		188	\$484	\$645	\$840	\$665	\$655	\$639		
Miami FL	Partner									
		31	\$475	\$525	\$646	\$574	\$501	\$579		
	Associate									
	Associate	19	\$290	\$411	\$450	\$370	\$428	\$427		
								-		
Minneapolis MN	Partner	26	\$510	\$624	\$714	\$619	\$625	\$590		
		20	4510	ΨΟΖΗ	ΨΊΤΤ	ΨΟΙΟ	Ψ023	4550		
	Associate	45	+242	+205	+==4	+ 4 4 0	+ 4 6 0	+ 4 4 0		
		15	\$312	\$395	\$551	\$419	\$468	\$410		
Nashville TN	Partner									
		12	\$431	\$498	\$601	\$521	\$496	\$407		
New Orleans LA	Partner									
		20	\$337	\$368	\$428	\$382	\$376	\$374		

Case 2:19-ml-02905-JAK-MRW Document 815-1 Filed 09/22/23 Page 170 of 302 Page ID #:25665

Section III: Practice Area Analysis

Corporate: Other

2022 — Real Rate	Trend Analysis - Mean							
City	Role	n	First Quartile	Median	Third Quartile	2022	2021	2020
New York NY	Partner	405	#700	¢1 220		¢1 210	¢1 102	¢1 070
		485	\$793	\$1,326	\$1,665	\$1,219	\$1,103	\$1,079
	Associate	538	\$590	\$789	\$1,065	\$806	\$746	\$709
		550	4550	<i>4705</i>	\$1,005	4000	φ/ 1 0	<i>\$705</i>
Orlando FL	Partner	22	\$415	\$474	\$544	\$484	\$507	\$481
	A				1 -	1 -	1	
	Associate	13	\$230	\$325	\$400	\$314	\$267	\$274
Philadelphia PA	Partner							
	Faithei	145	\$625	\$818	\$958	\$800	\$774	\$763
	Associate							
		135	\$415	\$450	\$535	\$484	\$450	\$439
Phoenix AZ	Partner							
		24	\$330	\$510	\$688	\$557	\$471	\$413
	Associate							
		24	\$252	\$303	\$355	\$337	\$286	\$269
Pittsburgh PA	Partner							
		21	\$420	\$585	\$819	\$601	\$676	\$528
	Associate	10	+200	+ 4 4 5	+ 500	+	+ 4 4 2	+201
		18	\$286	\$415	\$580	\$441	\$412	\$381
Portland OR	Partner	13	\$465	\$495	\$528	\$508	\$542	\$624
		15	5405	\$495	\$JZ0	\$308	\$J4Z	\$024
	Associate	17	\$360	\$416	\$449	\$413	\$392	\$382
			4000	ψTIO	ψιισ	φ110	φσσε	ŶŨŨĹ
Raleigh NC	Partner	11	\$253	\$400	\$497	\$387	\$402	\$462
San Diego CA	Dartaar							•
San Diego CA	Partner	37	\$375	\$467	\$1,161	\$673	\$684	\$605
	Associate							
	Associate	37	\$211	\$285	\$380	\$315	\$329	\$383
	<u>.</u>							

Case 2:19-ml-02905-JAK-MRW Document 815-1 Filed 09/22/23 Page 171 of 302 Page ID #:25666

Section III: Practice Area Analysis

Corporate: Other By City

2022 — Real Rates	for Associa	te and P	artner			Trend Analysis - Mean			
City	Role	n	First Quartile	Median	Third Quartile	2022	2021	2020	
San Francisco CA	Partner								
		50	\$595	\$910	\$1,080	\$852	\$789	\$789	
	Associate								
		28	\$338	\$620	\$778	\$623	\$609	\$549	
San Jose CA	Partner								
		23	\$690	\$933	\$1,114	\$943	\$968	\$810	
	Associate								
		15	\$469	\$590	\$746	\$615	\$626	\$598	
Seattle WA	Partner								
		41	\$575	\$716	\$776	\$699	\$614	\$614	
	Associate								
		33	\$395	\$472	\$535	\$478	\$475	\$417	
Tampa FL	Partner								
		14	\$379	\$430	\$574	\$485	\$505	\$484	
Washington DC	Partner								
_		432	\$770	\$950	\$1,098	\$956	\$913	\$877	
	Associate								
		395	\$550	\$670	\$705	\$665	\$642	\$585	

Case 2:19-ml-02905-JAK-MRW Document 815-1 Filed 09/22/23 Page 172 of 302 Page ID #:25667

Section III: Practice Area Analysis

_ _

Corporate: Other By Matter Type and YOE

2022 — Real Rates f	or Partner					Tre	end Analys	sis - Mean
Years of Experience	Matter Type	n	First Quartile	Median	Third Quartile	2022	2021	2020
Fewer Than 21 Years	Litigation	238	\$494	\$698	\$940	\$737	\$702	\$661
	Non-Litigation	418	\$473	\$777	\$1,100	\$837	\$790	\$757
21 or More Years	Litigation	425	\$545	\$756	\$995	\$814	\$805	\$746
	Non-Litigation	826	\$580	\$900	\$1,248	\$951	\$886	\$859

Case 2:19-ml-02905-JAK-MRW Document 815-1 Filed 09/22/23 Page 173 of 302 Page ID #:25668

Section III: Practice Area Analysis

Corporate: Other By Matter Type and YOE

2022 – Real Rates f	022 — Real Rates for Associate							
Years of Experience	Matter Type	n	First Quartile	Median	Third Quartile	2022	2021	2020
Fewer Than 3 Years	Litigation	31	\$344	\$440	\$593	\$463	\$418	\$358
	Non-Litigation	59	\$366	\$535	\$739	\$568	\$507	\$424
3 to Fewer Than 7 Years	Litigation	81	\$356	\$472	\$695	\$528	\$500	\$452
	Non-Litigation	177	\$378	\$498	\$718	\$582	\$541	\$511
7 or More Years	Litigation	146	\$385	\$525	\$656	\$534	\$511	\$493
	Non-Litigation	270	\$419	\$635	\$824	\$676	\$635	\$619

Case 2:19-ml-02905-JAK-MRW Document 815-1 Filed 09/22/23 Page 174 of 302 Page ID #:25669

Section III: Practice Area Analysis

Corporate: Other By Firm Size and Matter Type

2022 — Real Ra				Einet		Third			
irm Size	Matter Type	Role	n	First Quartile	Median	Quartile	2022	2021	2020
50 Lawyers or ⁻ ewer	Litigation	Partner	97	\$350	\$450	\$575	\$461	\$458	\$440
		Associate	50	\$216	\$299	\$354	\$301	\$283	\$323
	Non-Litigation	Partner	155	\$333	\$426	\$534	\$446	\$430	\$426
		Associate	91	\$221	\$290	\$369	\$307	\$279	\$313
51-200 Lawyers	Litigation	Partner	138	\$371	\$579	\$757	\$594	\$555	\$533
		Associate	84	\$280	\$377	\$451	\$395	\$383	\$378
	Non-Litigation	Partner	141	\$399	\$495	\$700	\$561	\$604	\$594
		Associate	84	\$275	\$350	\$485	\$391	\$415	\$389
201-500 awyers	Litigation	Partner	182	\$516	\$675	\$951	\$731	\$664	\$662
		Associate	139	\$341	\$448	\$590	\$495	\$443	\$451
	Non-Litigation	Partner	341	\$482	\$625	\$890	\$696	\$655	\$663
		Associate	267	\$385	\$460	\$631	\$506	\$476	\$447
01-1,000 awyers	Litigation	Partner	242	\$657	\$935	\$1,075	\$919	\$915	\$846
		Associate	254	\$459	\$648	\$695	\$615	\$609	\$551
-	Non-Litigation	Partner	439	\$760	\$997	\$1,423	\$1,100	\$1,005	\$959
		Associate	462	\$557	\$695	\$855	\$726	\$670	\$619
lore Than .,000 Lawyers	Litigation	Partner	197	\$711	\$880	\$1,154	\$955	\$944	\$870

Section III: Practice Area Analysis

Corporate: Other By Firm Size and Matter Type

2022 — Real R	ates for Asso	ciate and P	artner				Trer	nd Analys	is - Mean
Firm Size	Matter Type	Role	n	First Quartile	Median	Third Quartile	2022	2021	2020
More Than 1,000 Lawyers	Litigation	Associate	198	\$467	\$565	\$710	\$615	\$594	\$527
	Non-Litigation	Partner	461	\$950	\$1,170	\$1,450	\$1,212	\$1,102	\$1,055
		Associate	471	\$590	\$738	\$985	\$792	\$730	\$706

Case 2:19-ml-02905-JAK-MRW Document 815-1 Filed 09/22/23 Page 176 of 302 Page ID

#:25671

Section III: Practice Area Analysis

Corporate: Regulatory and Compliance

2022 — Real Rate	s for Associa	te and P				Tr	end Analy	sis - Mea
City	Role	n	First Quartile	Median	Third Quartile	2022	2021	2020
Atlanta GA	Partner							
		20	\$731	\$797	\$884	\$820	\$774	\$590
	Associate							
		13	\$531	\$592	\$805	\$653	\$608	\$451
Baltimore MD	Partner							
		14	\$625	\$773	\$842	\$738	\$680	\$666
	Associate							
		16	\$332	\$460	\$644	\$472	\$507	\$427
Birmingham AL	Associate		1075	+007	1005	100.	+00-	10.5
		12	\$273	\$292	\$332	\$304	\$295	\$317
Boston MA	Partner	10	4747	+700	+022	+070	+705	+700
		16	\$717	\$796	\$920	\$870	\$785	\$728
	Associate							
		11	\$445	\$625	\$714	\$612	\$471	\$446
Chicago IL	Partner					1007		
		60	\$564	\$879	\$1,062	\$837	\$788	\$818
	Associate			1 5 9 9				
		46	\$404	\$582	\$745	\$590	\$589	\$595
Denver CO	Partner							
		15	\$419	\$538	\$622	\$561	\$534	\$552
Kansas City MO	Partner							. – . –
		18	\$442	\$501	\$605	\$539	\$500	\$503
	Associate							
		11	\$280	\$320	\$329	\$310	\$331	\$294
Los Angeles CA	Partner							
		55	\$801	\$938	\$1,140	\$968	\$875	\$884
	Associate							
		72	\$495	\$666	\$855	\$675	\$647	\$675
Miami FL	Partner							
		30	\$492	\$600	\$833	\$680	\$746	\$717

Section III: Practice Area Analysis

Corporate: Regulatory and Compliance

2022 — Real Rates	for Associa	te and P				Tr	rend Analy	sis - Mear
City	Role	n	First Quartile	Median	Third Quartile	2022	2021	2020
Miami FL	Associate							
		16	\$360	\$450	\$571	\$473	\$518	\$542
Nashville TN	Partner							
		33	\$450	\$558	\$635	\$539	\$503	\$485
	Associate							
		21	\$248	\$375	\$473	\$367	\$334	\$280
New York NY	Partner							
		121	\$697	\$980	\$1,381	\$1,066	\$1,010	\$1,003
	Associate							
		137	\$490	\$682	\$835	\$710	\$684	\$648
Philadelphia PA	Partner							
-		50	\$598	\$800	\$898	\$764	\$775	\$709
	Associate							
		35	\$325	\$430	\$519	\$497	\$474	\$406
Pittsburgh PA	Partner							
-		12	\$444	\$737	\$827	\$659	\$665	\$664
	Associate							
		24	\$359	\$465	\$503	\$435	\$408	\$423
Portland OR	Associate							
		36	\$429	\$474	\$527	\$476	\$435	\$373
Richmond VA	Partner							
		11	\$397	\$595	\$690	\$544	\$523	\$452
San Francisco CA	Partner							
		32	\$556	\$740	\$830	\$772	\$703	\$749
	Associate							
		16	\$440	\$551	\$763	\$571	\$549	\$516
Seattle WA	Partner							
-34113 114		27	\$555	\$760	\$806	\$705	\$729	\$673
	Associate							
	ASSOCIALE	22	\$395	\$505	\$572	\$482	\$433	\$390

Section III: Practice Area Analysis

Corporate: Regulatory and Compliance

...

2022 — Real Rates	s for Associa	ite and Pa			Trend Analysis - Mea			
City	Role	n	First Quartile	Median	Third Quartile	2022	2021	2020
Washington DC	Partner	333	\$625	\$859	\$1,052	\$863	\$862	\$841
	Associate	315	\$464	\$582	\$715	\$606	\$579	\$564

Case 2:19-ml-02905-JAK-MRW Document 815-1 Filed 09/22/23 Page 179 of 302 Page ID #:25674

Section III: Practice Area Analysis

Corporate: Regulatory and Compliance

By Matter Type and YOE

2022 — Real Rates f	or Partner	Trend Analysis - Mean						
Years of Experience	Matter Type	n	First Quartile	Median	Third Quartile	2022	2021	2020
Fewer Than 21 Years	Litigation							
		59	\$551	\$705	\$903	\$755	\$804	\$760
	Non-Litigation							
		217	\$495	\$725	\$935	\$747	\$700	\$679
21 or More Years	Litigation							
		118	\$678	\$852	\$1,103	\$906	\$856	\$818
	Non-Litigation							
		383	\$563	\$725	\$1,000	\$804	\$773	\$764

Case 2:19-ml-02905-JAK-MRW Document 815-1 Filed 09/22/23 Page 180 of 302 Page ID #:25675

Section III: Practice Area Analysis

Corporate: Regulatory and Compliance

By Matter Type and YOE

2022 — Real Rates f	or Associate					Tre	end Analys	sis - Mean
Years of Experience	Matter Type	n	First Quartile	Median	Third Quartile	2022	2021	2020
Fewer Than 3 Years	Litigation	15	\$370	\$450	\$589	\$475	\$499	
	Non-Litigation	64	\$395	\$482	\$588	\$492	\$513	\$501
3 to Fewer Than 7 Years	Litigation	33	\$460	\$639	\$739	\$614	\$587	\$536
	Non-Litigation	136	\$390	\$519	\$670	\$548	\$507	\$482
7 or More Years	Litigation	53	\$488	\$581	\$798	\$631	\$615	\$580
	Non-Litigation	156	\$416	\$575	\$800	\$625	\$573	\$566

#:25676

Section III: Practice Area Analysis

Corporate: Regulatory and Compliance

By Firm Size and Matter Type

022 — Real F	ates for Asso	clate and P	arther					nd Analys	
irm Size	Matter Type	Role	n	First Quartile	Median	Third Quartile	2022	2021	2020
0 Lawyers or ewer	Litigation	Partner	14	\$463	\$629	\$1,085	\$751	\$707	\$557
	Non-Litigation	Partner	115	\$450	\$544	\$617	\$526	\$544	\$525
		Associate	61	\$250	\$306	\$364	\$290	\$305	\$341
1-200 awyers	Litigation	Partner	17	\$600	\$700	\$798	\$734	\$685	\$609
	Non-Litigation	Partner	98	\$407	\$492	\$642	\$568	\$553	\$562
		Associate	63	\$325	\$404	\$586	\$469	\$409	\$392
201-500 Lawyers	Litigation	Partner	59	\$528	\$675	\$899	\$706	\$663	\$672
		Associate	43	\$381	\$554	\$673	\$517	\$458	\$469
	Non-Litigation	Partner	111	\$533	\$649	\$777	\$664	\$623	\$616
		Associate	91	\$387	\$474	\$565	\$502	\$439	\$397
01-1,000 awyers	Litigation	Partner	74	\$720	\$884	\$1,108	\$940	\$947	\$935
		Associate	84	\$474	\$609	\$807	\$624	\$623	\$596
	Non-Litigation	Partner	247	\$713	\$910	\$1,085	\$948	\$914	\$871
		Associate	269	\$485	\$578	\$695	\$618	\$592	\$557
lore Than ,000 Lawyers	Litigation	Partner	65	\$830	\$895	\$1,246	\$1,010	\$972	\$939
		Associate	76	\$460	\$535	\$745	\$583	\$613	\$602
	Non-Litigation	Partner	190	\$830	\$1,008	\$1,175	\$1,001	\$911	\$918

#:25677

First

Quartile

\$500

n

192

Section III: Practice Area Analysis

Corporate: Regulatory and Compliance

By Firm Size and Matter Type

2022

\$671

Third Quartile

\$809

Median

\$661

Matter Type

Non-Litigation

Firm Size

More Than

1,000 Lawyers

Role

Associate

Trend	Analy	ysis -	Mean
-------	-------	--------	------

2020

\$604

2021

\$631

Case 2:19-ml-02905-JAK-MRW Document 815-1 Filed 09/22/23 Page 183 of 302 Page ID #:25678

Section III: Practice Area Analysis

Employment and Labor

2022 — Real Rate	es for Associa	te and P	artner			Tr	end Analy	sis - Mear
City	Role	n	First Quartile	Median	Third Quartile	2022	2021	2020
Atlanta GA	Partner							
		52	\$390	\$466	\$566	\$476	\$498	\$489
	Associate							
		42	\$297	\$348	\$390	\$342	\$328	\$317
Baltimore MD	Partner							
		24	\$597	\$627	\$813	\$697	\$623	\$592
	Associate							
		19	\$412	\$500	\$581	\$541	\$457	\$436
Boston MA	Partner							
		27	\$450	\$578	\$707	\$587	\$549	\$569
	Associate							
		23	\$367	\$421	\$496	\$430	\$474	\$489
Chicago IL	Partner							
		108	\$490	\$655	\$768	\$685	\$713	\$652
	Associate							
		86	\$310	\$395	\$501	\$426	\$452	\$427
Cincinnati OH	Partner							
		11	\$419	\$488	\$590	\$502	\$439	\$420
Cleveland OH	Partner							
		36	\$375	\$424	\$510	\$471	\$466	\$467
	Associate							
		34	\$266	\$295	\$342	\$326	\$312	\$307
Dallas TX	Partner							
		41	\$379	\$449	\$583	\$496	\$536	\$515
	Associate							
		20	\$312	\$342	\$383	\$360	\$401	\$358
Denver CO	Partner							
		28	\$455	\$528	\$664	\$574	\$538	\$530
	Associate							
		18	\$296	\$329	\$351	\$349	\$313	\$316

Employment and Labor

2022 — Real Rate	s for Associa	te and P	artner			Tr	end Analy	sis - Mear
City	Role	n	First Quartile	Median	Third Quartile	2022	2021	2020
Houston TX	Partner	21	\$456	\$540	\$667	\$562	\$568	\$591
Kansas City MO	Partner							
	Accesiete	19	\$383	\$410	\$434	\$417	\$421	\$407
	Associate	14	\$250	\$270	\$321	\$284	\$295	\$294
Los Angeles CA	Partner	115	\$525	\$666	\$935	\$743	\$694	\$640
	Associate	98	\$325	\$390	\$495	\$446	\$494	\$467
Memphis TN	Partner	12	\$350	\$415	\$468	\$406	\$378	\$381
Miami FL	Partner	14	\$438	\$486	\$673	\$592	\$615	\$553
	Associate	14	\$278	\$415	\$652	\$476	\$424	\$386
Minneapolis MN	Partner	30	\$454	\$600	\$686	\$572	\$694 \$494 \$378 \$615	\$550
	Associate	19	\$342	\$410	\$475	\$395	\$417	\$428
Nashville TN	Partner	26	\$392	\$458	\$488	\$448	\$429	\$434
	Associate	16	\$251	\$270	\$321	\$279	\$282	\$278
New York NY	Partner	222	\$470	\$605	\$850	\$701	\$680	\$674
	Associate	182	\$325	\$413	\$553	\$488	\$485	\$455
Orlando FL	Partner	11	\$470	\$475	\$475	\$485	\$462	\$466

Case 2:19-ml-02905-JAK-MRW Document 815-1 Filed 09/22/23 Page 185 of 302 Page ID #:25680

Section III: Practice Area Analysis

Employment and Labor

2022 — Real Rates	for Associa	te and P	artner			T	end Analy	sis - Mean
City	Role	n	First Quartile	Median	Third Quartile	2022	2021	2020
Philadelphia PA	Partner	99	\$525	\$659	\$810	\$678	\$665	\$655
	Associate	104	\$375	\$442	\$500	\$448	\$428	\$405
Phoenix AZ	Partner	14	\$437	\$536	\$563	\$506	\$514	\$454
Pittsburgh PA	Partner	26	\$519	\$630	\$756	\$644	\$592	\$576
	Associate	26	\$318	\$350	\$392	\$388	\$389	\$367
Portland OR	Associate	26	\$320	\$376	\$428	\$390	\$344	\$344
San Diego CA	Partner	18	\$407	\$456	\$553	\$528	\$564	\$491
	Associate	25	\$300	\$325	\$380	\$351	\$373	\$361
San Francisco CA	Partner	54	\$404	\$576	\$728	\$597	\$566	\$549
	Associate	40	\$303	\$336	\$422	\$368	\$370	\$368
San Jose CA	Partner	15	\$632	\$730	\$856	\$779	\$704	\$722
Seattle WA	Partner	39	\$421	\$500	\$650	\$549	\$498	\$541
	Associate	33	\$307	\$354	\$466	\$411	\$427	\$377
St. Louis MO	Partner	12	\$396	\$435	\$548	\$495	\$485	\$519
Tampa FL	Partner	16	\$370	\$375	\$483	\$440	\$445	\$492
-								

Employment and Labor

2022 — Real Rates	s for Associa	te and P	artner			Tr	Trend Analysis - Me			
City	Role	n	First Quartile	Median	Third Quartile	2022	2021	2020		
Washington DC	Partner									
		147	\$619	\$730	\$860	\$759	\$736	\$740		
	Associate									
		90	\$420	\$510	\$625	\$521	\$503	\$499		

Case 2:19-ml-02905-JAK-MRW Document 815-1 Filed 09/22/23 Page 187 of 302 Page ID #:25682

Section III: Practice Area Analysis

_ _ _ _

Employment and Labor By Matter Type and YOE

. .

2022 — Real Rates f	for Partner					Tre	end Analys	sis - Mean
Years of Experience	Matter Type	n	First Quartile	Median	Third Quartile	2022	2021	2020
Fewer Than 21 Years	Litigation	148	\$372	\$475	\$666	\$535	\$513	\$484
	Non-Litigation					·		·
		303	\$395	\$476	\$634	\$541	\$538	\$522
21 or More Years	Litigation	298	\$443	\$585	\$801	\$648	\$595	\$592
	Non-Litigation	591	\$470	\$580	\$743	\$634	\$620	\$612

Case 2:19-ml-02905-JAK-MRW Document 815-1 Filed 09/22/23 Page 188 of 302 Page ID #:25683

Section III: Practice Area Analysis

Employment and Labor By Matter Type and YOE

2022 — Real Rates f	for Associate					Tre	end Analys	sis - Mean
Years of Experience	Matter Type	n	First Quartile	Median	Third Quartile	2022	2021	2020
Fewer Than 3 Years	Litigation	37	\$329	\$350	\$420	\$391	\$362	\$316
	Non-Litigation	43	\$298	\$325	\$369	\$343	\$322	\$445
3 to Fewer Than 7 Years	Litigation	89	\$290	\$355	\$455	\$384	\$346	\$331
7 or More Years	Litigation	166	\$322	\$396	\$517	\$435	\$408	\$396
	Non-Litigation	242	\$315	\$380	\$495	\$418	\$416	\$406

Case 2:19-ml-02905-JAK-MRW Document 815-1 Filed 09/22/23 Page 189 of 302 Page ID #:25684

Section III: Practice Area Analysis

Employment and Labor By Firm Size and Matter Type

2022 — Real R	ates for Asso	ciate and P	artner				Trend Analysis -				
Firm Size	Matter Type	Role	n	First Quartile	Median	Third Quartile	2022	2021	2020		
50 Lawyers or Fewer	Litigation	Partner	58	\$313	\$398	\$496	\$421	\$402	\$411		
		Associate	37	\$250	\$280	\$342	\$297	\$311	\$295		
	Non-Litigation	Partner	47	\$375	\$450	\$550	\$471	\$452	\$435		
		Associate	19	\$265	\$285	\$350	\$297	\$254	\$300		
51-200 Lawyers	Litigation	Partner	48	\$300	\$370	\$485	\$405	\$429	\$431		
		Associate	24	\$250	\$290	\$345	\$310	\$306	\$318		
	Non-Litigation	Partner	126	\$406	\$525	\$723	\$581	\$574	\$550		
		Associate	80	\$244	\$289	\$365	\$328	\$358	\$351		
201-500 Lawyers	Litigation	Partner	132	\$404	\$476	\$595	\$532	\$505	\$517		
		Associate	117	\$304	\$350	\$411	\$385	\$390	\$378		
	Non-Litigation	Partner	238	\$375	\$445	\$545	\$491	\$485	\$494		
		Associate	135	\$295	\$340	\$413	\$362	\$348	\$351		
501-1,000 Lawyers	Litigation	Partner	167	\$475	\$634	\$765	\$682	\$645	\$589		
		Associate	140	\$310	\$387	\$475	\$425	\$432	\$392		
	Non-Litigation	Partner	403	\$470	\$528	\$665	\$601	\$575	\$574		
		Associate	293	\$306	\$335	\$425	\$394	\$400	\$384		
More Than 1,000 Lawyers	Litigation	Partner	126	\$628	\$795	\$918	\$791	\$793	\$789		

Employment and Labor By Firm Size and Matter Type

2022 — Real R	ates for Asso	ciate and P	artner				Trer	nd Analys	is - Mean
Firm Size	Matter Type	Role	n	First Quartile	Median	Third Quartile	2022	2021	2020
More Than 1,000 Lawyers	Litigation	Associate	146	\$415	\$495	\$575	\$509	\$510	\$502
	Non-Litigation	Partner	202	\$655	\$750	\$876	\$808	\$796	\$780
		Associate	211	\$380	\$450	\$546	\$494	\$492	\$471

Case 2:19-ml-02905-JAK-MRW Document 815-1 Filed 09/22/23 Page 191 of 302 Page ID #:25686

Section III: Practice Area Analysis

Environmental

2022 — Real Rate	s for Associat	T	end Analy	sis - Mean				
City	Role	n	First Quartile	Median	Third Quartile	2022	2021	2020
Los Angeles CA	Partner							
		11	\$515	\$550	\$663	\$753	\$568	\$557
New York NY	Partner							
		27	\$414	\$525	\$616	\$616	\$656	\$590
	Associate							
		26	\$298	\$340	\$400	\$382	\$502	\$432
Washington DC	Partner							
		14	\$660	\$803	\$957	\$812	\$745	\$744
	Associate							
		18	\$400	\$565	\$695	\$567	\$543	\$475

Case 2:19-ml-02905-JAK-MRW Document 815-1 Filed 09/22/23 Page 192 of 302 Page ID #:25687

Section III: Practice Area Analysis

Environmental

By Matter Type and YOE

2022 — Real Rates f	for Partner	Tre	end Analys	sis - Mean				
Years of Experience	Matter Type	n	First Quartile	Median	Third Quartile	2022	2021	2020
Fewer Than 21 Years	Litigation							
		12	\$348	\$404	\$446	\$428	\$466	\$455
	Non-Litigation							
		12	\$456	\$515	\$644	\$586	\$475	\$427
21 or More Years	Litigation							
		33	\$483	\$590	\$662	\$650	\$560	\$548
	Non-Litigation							
		57	\$448	\$542	\$840	\$681	\$644	\$614

Environmental

By Matter Type and YOE

2022 — Real Rates fo	022 — Real Rates for Associate									
Years of Experience	Matter Type	n	First Quartile	Median	Third Quartile	2022	2021	2020		
7 or More Years	Litigation									
		13	\$370	\$425	\$500	\$441	\$368	\$377		

Case 2:19-ml-02905-JAK-MRW Document 815-1 Filed 09/22/23 Page 194 of 302 Page ID #:25689

Section III: Practice Area Analysis

Environmental

By Firm Size and Matter Type

ates for Asso		Trei	nd Analys	is - Mean				
Matter Type	Role	n	First Quartile	Median	Third Quartile	2022	2021	2020
Litigation	Partner	16	\$350	\$415	\$535	\$444	\$464	\$456
Non-Litigation	Partner	38	\$401	\$474	\$552	\$487	\$506	\$490
	Associate	14	\$294	\$325	\$383	\$361	\$360	\$304
Litigation	Partner	15	\$550	\$617	\$654	\$598	\$557	\$528
Non-Litigation	Partner	13	\$530	\$701	\$743	\$695	\$645	\$614
Litigation	Partner	14	\$517	\$583	\$625	\$594	\$593	\$608
	Associate	22	\$400	\$530	\$670	\$525	\$394	\$406
Non-Litigation	Partner	11	\$809	\$938	\$972	\$871	\$716	\$715
	Associate	12	\$426	\$575	\$642	\$546	\$481	\$473
Non-Litigation	Partner	14	\$678	\$948	\$1,440	\$1,085	\$1,002	\$944
	Matter Type Litigation Non-Litigation Litigation Litigation Non-Litigation	Matter TypeRolea LitigationPartnerNon-LitigationPartnerAssociateLitigationPartnerNon-LitigationPartnerLitigationPartnerNon-LitigationPartnerAssociateAssociateNon-LitigationPartnerAssociateAssociateNon-LitigationPartnerAssociateAssociate	Litigation Partner 16 Non-Litigation Partner 38 Associate 14 Litigation Partner 15 Non-Litigation Partner 13 Litigation Partner 14 Associate 22 Non-Litigation Partner 11 Associate 12 Non-Litigation Partner 11	Matter TypeRolenFirst QuartileS LitigationPartner16\$350Non-LitigationPartner38\$401Associate14\$294LitigationPartner15\$550Non-LitigationPartner13\$530LitigationPartner13\$530LitigationPartner14\$517Associate22\$400Non-LitigationPartner11\$809Associate12\$426Non-LitigationPartner12\$426	Matter TypeRolenFirst QuartileMedianLitigationPartner16\$350\$415Non-LitigationPartner38\$401\$474Associate14\$294\$325LitigationPartner15\$550\$617Non-LitigationPartner13\$530\$701LitigationPartner14\$517\$583Non-LitigationPartner14\$517\$530Non-LitigationPartner11\$809\$938Associate12\$426\$575Non-LitigationPartner12\$426\$575	Matter TypeRolenFirst QuartileMedianThird Quartilea LitigationPartner16\$350\$415\$535Non-LitigationPartner38\$401\$474\$552Associate14\$294\$325\$383LitigationPartner15\$550\$617\$654Non-LitigationPartner13\$530\$701\$743LitigationPartner14\$517\$583\$625Non-LitigationPartner14\$517\$583\$670Non-LitigationPartner11\$809\$938\$972Associate12\$426\$575\$642Non-LitigationPartner12\$426\$575\$642	Matter TypeRolenFirst QuartileMedianThird Quartile2022a LitigationPartner16\$350\$415\$535\$444Non-LitigationPartner38\$401\$474\$552\$487Associate14\$294\$325\$383\$361LitigationPartner15\$550\$617\$654\$598Non-LitigationPartner13\$530\$701\$743\$695LitigationPartner14\$517\$583\$625\$594Non-LitigationPartner14\$517\$583\$625\$594Associate22\$400\$530\$670\$525Non-LitigationPartner11\$809\$938\$972\$871Associate12\$426\$575\$642\$546Non-LitigationPartner12\$426\$575\$642	Matter Type Role n $\frac{First}{Quartile}$ Median $\frac{Third}{Quartile}$ 2022 2021 S Litigation Partner 16 \$350 \$415 \$535 \$444 \$464 Non-Litigation Partner 38 \$401 \$474 \$552 \$487 \$506 Associate 14 \$294 \$325 \$383 \$361 \$360 Litigation Partner 15 \$550 \$617 \$654 \$598 \$557 Non-Litigation Partner 13 \$530 \$701 \$743 \$695 \$645 Litigation Partner 14 \$517 \$583 \$625 \$594 \$593 Non-Litigation Partner 14 \$517 \$583 \$625 \$594 \$593 Non-Litigation Partner 14 \$517 \$583 \$625 \$394 Non-Litigation Partner 14 \$517 \$583 \$625 \$394 Non-Litigation

Case 2:19-ml-02905-JAK-MRW Document 815-1 Filed 09/22/23 Page 195 of 302 Page ID #:25690

Section III: Practice Area Analysis

Finance and Securities

2022 — Real Rate	es for Associa	Trend Analysis - Mea						
City	Role	n	First Quartile	Median	Third Quartile	2022	2021	2020
Atlanta GA	Partner	50	\$751	\$871	\$1,045	\$897	\$789	\$839
	Associate	55	\$448	\$599	\$743	\$619	\$539	\$548
Baltimore MD	Partner	34	\$566	\$650	\$1,108	\$806	\$649	\$631
	Associate	13	\$360	\$482	\$680	\$526	\$453	\$492
Boston MA	Partner	59	\$735	\$1,016	\$1,340	\$1,062	\$1,076	\$964
	Associate	84	\$518	\$678	\$874	\$701	\$703	\$629
Charlotte NC	Partner	45	\$580	\$692	\$798	\$743	\$779	\$696
	Associate	40	\$355	\$440	\$640	\$529	\$532	\$465
Chicago IL	Partner	172	\$751	\$1,000	\$1,324	\$1,066	\$1,034	\$1,001
	Associate	152	\$523	\$630	\$851	\$682	\$677	\$598
Cincinnati OH	Associate	14	\$250	\$278	\$317	\$278	\$266	\$254
Cleveland OH	Partner	54	\$450	\$495	\$627	\$578	\$552	\$568
Dallas TX	Partner	46	\$572	\$925	\$1,072	\$897	\$925	\$847
	Associate	52	\$484	\$625	\$751	\$628	\$606	\$597
Denver CO	Partner	20	\$473	\$510	\$584	\$549	\$529	\$513

Finance and Securities

2022 — Real Rate	s for Associa	te and P	artner			Trend Analysis - Mean				
City	Role	n	First Quartile	Median	Third Quartile	2022	2021	2020		
Denver CO	Associate	21	\$303	\$335	\$379	\$353	\$336	\$315		
Houston TX	Partner	32	\$855	\$1,345	\$1,526	\$1,212	\$1,229	\$1,075		
	Associate	40	\$530	\$691	\$836	\$669	\$663	\$614		
Kansas City MO	Partner	28	\$500	\$570	\$665	\$589	\$520	\$469		
	Associate	14	\$356	\$395	\$436	\$388	\$349	\$322		
Los Angeles CA	Partner	148	\$795	\$1,166	\$1,372	\$1,109	\$1,096	\$1,072		
	Associate	217	\$517	\$759	\$993	\$760	\$844	\$756		
Miami FL	Partner	23	\$492	\$591	\$779	\$661	\$683	\$687		
	Associate	16	\$385	\$467	\$604	\$524	\$428	\$457		
Minneapolis MN	Partner	20	\$626	\$841	\$876	\$782	\$717	\$693		
New York NY	Partner	629	\$973	\$1,330	\$1,650	\$1,302	\$1,264	\$1,182		
	Associate	829	\$587	\$813	\$1,067	\$827	\$809	\$750		
Philadelphia PA	Partner	75	\$700	\$875	\$989	\$891	\$876	\$823		
	Associate	69	\$410	\$459	\$575	\$525	\$476	\$476		
Phoenix AZ	Partner	26	\$384	\$425	\$480	\$459	\$468	\$472		

Case 2:19-ml-02905-JAK-MRW Document 815-1 Filed 09/22/23 Page 197 of 302 Page ID #:25692

Section III: Practice Area Analysis

Finance and Securities

2022 — Real Rates	for Associa	Trend Analysis - Mean						
City	Role	n	First Quartile	Median	Third Quartile	2022	2021	2020
Phoenix AZ	Associate	12	\$184	\$215	\$271	\$250	\$254	\$239
Pittsburgh PA	Partner	48	\$491	\$668	\$872	\$695	\$757	\$657
	Associate	35	\$425	\$503	\$559	\$508	\$466	\$396
Portland OR	Associate	15	\$369	\$409	\$515	\$425	\$394	\$350
Richmond VA	Partner	28	\$766	\$878	\$1,029	\$907	\$797	\$780
San Diego CA	Partner	16	\$355	\$565	\$783	\$680	\$831	\$819
San Francisco CA	Partner	31	\$798	\$969	\$1,054	\$954	\$1,051	\$1,052
	Associate	29	\$580	\$702	\$890	\$723	\$722	\$697
San Jose CA	Partner	11	\$1,120	\$1,473	\$1,669	\$1,359	\$1,343	\$1,197
Seattle WA	Partner	32	\$480	\$518	\$668	\$580	\$591	\$561
	Associate	24	\$299	\$355	\$522	\$404	\$472	\$472
Washington DC	Partner	162	\$795	\$1,000	\$1,330	\$1,064	\$1,038	\$971
	Associate	86	\$510	\$670	\$905	\$715	\$703	\$646

Case 2:19-ml-02905-JAK-MRW Document 815-1 Filed 09/22/23 Page 198 of 302 Page ID #:25693

Section III: Practice Area Analysis

Finance and Securities

By Matter Type and YOE

2022 — Real Rates f	for Partner		Tre	end Analys	sis - Mean			
Years of Experience	Matter Type	n	First Quartile	Median	Third Quartile	2022	2021	2020
Fewer Than 21 Years	Litigation	52	\$471	\$574	\$780	\$672	\$626	\$564
	Non-Litigation	510	\$550	\$792	\$1,230	\$901	\$931	\$864
21 or More Years	Litigation	83	\$542	\$683	\$1,005	\$801	\$788	\$809
	Non-Litigation	851	\$675	\$995	\$1,450	\$1,057	\$1,058	\$987

Case 2:19-ml-02905-JAK-MRW Document 815-1 Filed 09/22/23 Page 199 of 302 Page ID #:25694

Section III: Practice Area Analysis

Finance and Securities

By Matter Type and YOE

2022 – Real Rates f	for Associate	Trend Analysis - Mean						
Years of Experience	Matter Type	n	First Quartile	Median	Third Quartile	2022	2021	2020
Fewer Than 3 Years	Non-Litigation	124	\$343	\$485	\$675	\$520	\$571	\$578
3 to Fewer Than 7 Years	Litigation	19	\$288	\$360	\$456	\$375	\$340	\$376
	Non-Litigation	232	\$361	\$526	\$800	\$601	\$608	\$518
7 or More Years	Litigation	28	\$304	\$515	\$730	\$548	\$511	\$491
-	Non-Litigation	312	\$445	\$663	\$1,000	\$743	\$749	\$717

Finance and Securities

By Firm Size and Matter Type

2022 — Real R	022 — Real Rates for Associate and Partner								
Firm Size	Matter Type	Role	n	First Quartile	Median	Third Quartile	2022	2021	2020
50 Lawyers or Fewer	Non-Litigation	Partner	117	\$381	\$487	\$624	\$535	\$524	\$493
		Associate	68	\$275	\$340	\$432	\$378	\$370	\$339
51-200 Lawyers	Litigation	Partner	24	\$358	\$460	\$690	\$533	\$510	\$560
		Associate	12	\$257	\$363	\$577	\$412	\$407	\$391
	Non-Litigation	Partner	229	\$416	\$500	\$716	\$584	\$604	\$577
		Associate	146	\$271	\$380	\$479	\$412	\$404	\$377
201-500 Lawyers	Litigation	Partner	32	\$447	\$540	\$631	\$573	\$608	\$595
N		Associate	50	\$276	\$302	\$392	\$348	\$347	\$361
	Non-Litigation	Partner	325	\$545	\$740	\$1,111	\$840	\$848	\$797
		Associate	290	\$369	\$535	\$721	\$569	\$551	\$540
501-1,000 Lawyers	Litigation	Partner	47	\$676	\$886	\$1,090	\$933	\$907	\$903
		Associate	50	\$485	\$547	\$636	\$590	\$523	\$495
	Non-Litigation	Partner	564	\$871	\$1,100	\$1,565	\$1,198	\$1,182	\$1,092
		Associate	662	\$565	\$733	\$965	\$783	\$787	\$712
More Than 1,000 Lawyers	Litigation	Partner	54	\$645	\$838	\$1,113	\$905	\$859	\$917
		Associate	41	\$438	\$577	\$828	\$655	\$572	\$556
	Non-Litigation	Partner	566	\$950	\$1,250	\$1,525	\$1,243	\$1,197	\$1,127

#:25696

Section III: Practice Area Analysis

Finance and Securities

By Firm Size and Matter Type

2022 — Real R	022 — Real Rates for Associate and Partner							Trend Analysis - Mean		
Firm Size	Matter Type	Role	n	First Quartile	Median	Third Quartile	2022	2021	2020	
More Than 1,000 Lawyers	Non-Litigation	Associate	633	\$595	\$820	\$1,053	\$827	\$812	\$746	

Case 2:19-ml-02905-JAK-MRW Document 815-1 Filed 09/22/23 Page 202 of 302 Page ID #:25697

Section III: Practice Area Analysis

General Liability -Litigation only

2022 — Real Rate	s for Associa	te and P				Trend Analysis - Mean				
City	Role	n	First Quartile	Median	Third Quartile	2022	2021	2020		
Atlanta GA	Partner	16	\$238	\$300	\$550	\$427	\$407	\$426		
	Associate	13	\$210	\$270	\$598	\$386	\$276	\$269		
Baltimore MD	Partner	16	\$488	\$600	\$625	\$536	\$624	\$619		
	Associate	24	\$400	\$448	\$513	\$445	\$484	\$445		
Birmingham AL	Partner	12	\$400	\$480	\$564	\$457	\$360	\$345		
Boston MA	Partner	14	\$185	\$225	\$331	\$345	\$381	\$374		
	Associate	11	\$170	\$180	\$275	\$220	\$357	\$290		
Charleston WV	Partner	11	\$200	\$268	\$310	\$261	\$265	\$268		
Chicago IL	Partner	41	\$215	\$320	\$895	\$538	\$539	\$497		
	Associate	31	\$225	\$235	\$353	\$373	\$409	\$296		
Dallas TX	Partner	11	\$190	\$250	\$434	\$316	\$335	\$295		
Indianapolis IN	Partner	14	\$220	\$250	\$472	\$365	\$318	\$348		
Jackson MS	Partner	54	\$283	\$319	\$375	\$337	\$383	\$373		
	Associate	34	\$225	\$240	\$251	\$240	\$245	\$250		
Kansas City MO	Partner	14	\$304	\$398	\$549	\$406	\$432	\$478		

Case 2:19-ml-02905-JAK-MRW Document 815-1 Filed 09/22/23 Page 203 of 302 Page ID #:25698

Section III: Practice Area Analysis

General Liability -Litigation only

2022 — Real Rate	s for Associat	te and P	artner	Tr	end Analy	sis - Mean		
City	Role	n	First Quartile	Median	Third Quartile	2022	2021	2020
Kansas City MO	Associate	14	\$250	\$325	\$368	\$297	\$305	\$315
Los Angeles CA	Partner	40	\$410	\$835	\$995	\$744	\$604	\$515
	Associate	38	\$361	\$475	\$735	\$533	\$514	\$390
Miami FL	Partner	15	\$162	\$165	\$278	\$249	\$257	\$267
Minneapolis MN	Partner	14	\$339	\$340	\$675	\$449	\$371	\$355
Nashville TN	Partner	13	\$275	\$295	\$300	\$308	\$330	\$333
New Orleans LA	Partner	31	\$285	\$315	\$335	\$311	\$301	\$308
	Associate	27	\$212	\$238	\$242	\$230	\$221	\$225
New York NY	Partner	81	\$295	\$530	\$662	\$572	\$597	\$518
	Associate	80	\$175	\$300	\$400	\$332	\$384	\$367
Philadelphia PA	Partner	41	\$475	\$625	\$715	\$604	\$530	\$484
	Associate	53	\$412	\$430	\$565	\$444	\$414	\$381
Phoenix AZ	Partner	12	\$236	\$275	\$401	\$315	\$353	\$281
	Associate	11	\$183	\$215	\$247	\$240	\$210	\$179
Pittsburgh PA	Associate	11	\$245	\$334	\$435	\$356	\$319	\$334

Case 2:19-ml-02905-JAK-MRW Document 815-1 Filed 09/22/23 Page 204 of 302 Page ID #:25699

Section III: Practice Area Analysis

General Liability -Litigation only By City

2022 — Real Rates	2022 — Real Rates for Associate and Partner									
City	Role	n	First Quartile	Median	Third Quartile	2022	2021	2020		
Portland OR	Partner									
		11	\$288	\$305	\$333	\$318	\$291	\$276		
San Francisco CA	Partner									
		14	\$284	\$430	\$525	\$484	\$458	\$400		
	Associate									
		13	\$288	\$430	\$430	\$375	\$404	\$346		
St. Louis MO	Partner									
		17	\$200	\$300	\$357	\$303	\$360	\$353		
Washington DC	Partner									
		49	\$895	\$950	\$950	\$953	\$870	\$817		
	Associate									
		37	\$486	\$670	\$695	\$575	\$558	\$559		

#:25700

Section III: Practice Area Analysis

General Liability -Litigation only By Matter Type and YOE

2022 — Real Rates fo	022 — Real Rates for Partner							
Years of Experience	Matter Type	n	First Quartile	Median	Third Quartile	2022	2021	2020
Fewer Than 21 Years	Litigation	185	\$250	\$370	\$675	\$496	\$465	\$415
21 or More Years	Litigation	388	\$270	\$387	\$614	\$472	\$481	\$455

#:25701

Section III: Practice Area Analysis

General Liability -Litigation only By Matter Type and YOE

- -

-

2022 — Real Rates fo	22 — Real Rates for Associate									
Years of Experience	Matter Type	n	First Quartile	Median	Third Quartile	2022	2021	2020		
Fewer Than 3 Years	Litigation	12	\$195	\$228	\$276	\$236	\$275			
3 to Fewer Than 7 Years	Litigation	74	\$240	\$333	\$435	\$374	\$359	\$320		
7 or More Years	Litigation	133	\$250	\$375	\$470	\$393	\$394	\$350		

Case 2:19-ml-02905-JAK-MRW Document 815-1 Filed 09/22/23 Page 207 of 302 Page ID

#:25702

Section III: Practice Area Analysis

General Liability -**Litigation only** By Firm Size and Matter Type

2022 — Real Ra	ates for As	Tre	end Analys	sis - Mean					
Firm Size	Matter Type	Role	n	First Quartile	Median	Third Quartile	2022	2021	2020
50 Lawyers or Fewer	Litigation	Partner	206	\$210	\$275	\$340	\$293	\$273	\$257
		Associate	131	\$165	\$210	\$250	\$223	\$213	\$201
51-200 Lawyers	Litigation	Partner	207	\$225	\$319	\$384	\$330	\$322	\$314
		Associate	156	\$200	\$225	\$263	\$236	\$227	\$222
201-500 Lawyers	Litigation	Associate	93	\$280	\$330	\$400	\$344	\$328	\$312
501-1,000 Lawyers	Litigation	Partner	107	\$575	\$700	\$950	\$752	\$710	\$651
		Associate	99	\$392	\$464	\$599	\$492	\$489	\$432
More Than 1,000 Lawyers	Litigation	Partner	85	\$715	\$895	\$1,060	\$912	\$890	\$834
		Associate	97	\$430	\$525	\$616	\$547	\$577	\$577

Insurance Defense -Litigation only

2022 — Real Rate	s for Associa	te and P			Trend Analysis - Mean			
City	Role	n	First Quartile	Median	Third Quartile	2022	2021	2020
Albany NY	Partner							
		13	\$150	\$150	\$195	\$168	\$181	\$182
Atlanta GA	Partner							
		112	\$180	\$190	\$235	\$244	\$227	\$256
	Associate							
		127	\$165	\$187	\$240	\$208	\$195	\$202
Baltimore MD	Partner							
		40	\$175	\$184	\$195	\$213	\$210	\$262
	Associate							
		49	\$150	\$160	\$180	\$180	\$180	\$183
Baton Rouge LA	Partner							
		13	\$170	\$171	\$243	\$192	\$182	\$174
Birmingham AL	Partner							
		38	\$154	\$180	\$194	\$328	\$297	\$222
	Associate							
		26	\$155	\$155	\$190	\$177	\$170	\$168
Boston MA	Partner							
		48	\$180	\$213	\$220	\$262	\$235	\$235
	Associate							
		34	\$155	\$175	\$185	\$234	\$264	\$230
Buffalo NY	Partner				1000			
		71	\$160	\$175	\$200	\$181	\$177	\$182
	Associate	6.5				1450		
		62	\$140	\$147	\$160	\$150	\$151	\$148
Charleston SC	Partner							
		15	\$170	\$175	\$200	\$191	\$199	\$197
	Associate	4.5	± / /=	+4.55	+ 4 6 -	1150	+450	14.10
		16	\$145	\$165	\$165	\$156	\$153	\$148
Charleston WV	Partner							
		53	\$169	\$175	\$191	\$196	\$195	\$194

Case 2:19-ml-02905-JAK-MRW Document 815-1 Filed 09/22/23 Page 209 of 302 Page ID

#:25704

Section III: Practice Area Analysis

Insurance Defense -Litigation only

2022 — Real Rate	es for Associa	te and P	Tr	end Analy	sis - Mean			
City	Role	n	First Quartile	Median	Third Quartile	2022	2021	2020
Charleston WV	Associate	17	\$150	\$160	\$165	\$164	\$182	\$190
Charlotte NC	Partner	22	\$180	\$185	\$195	\$202	\$218	\$187
	Associate	13	\$158	\$168	\$205	\$199	\$191	\$162
Chicago IL	Partner	191	\$180	\$215	\$276	\$262	\$270	\$265
	Associate	159	\$159	\$178	\$220	\$202	\$203	\$224
Cincinnati OH	Partner	20	\$155	\$165	\$180	\$182	\$181	\$180
	Associate	15	\$140	\$155	\$205	\$170	\$170	\$160
Cleveland OH	Partner	40	\$174	\$180	\$184	\$186	\$186	\$182
	Associate	34	\$160	\$160	\$160	\$161	\$165	\$159
Columbia SC	Partner	46	\$180	\$180	\$190	\$183	\$182	\$172
	Associate	41	\$160	\$165	\$170	\$163	\$163	\$156
Columbus OH	Partner	19	\$170	\$173	\$177	\$178	\$170	\$175
	Associate	11	\$146	\$155	\$162	\$166	\$151	\$150
Dallas TX	Partner	60	\$182	\$225	\$275	\$265	\$246	\$242
	Associate	44	\$165	\$193	\$220	\$216	\$192	\$189

Case 2:19-ml-02905-JAK-MRW Document 815-1 Filed 09/22/23 Page 210 of 302 Page ID

#:25705

Section III: Practice Area Analysis

Insurance Defense -Litigation only

2022 — Real Rate	s for Associa	te and P	artner		Tr	end Analy	sis - Mean	
City	Role	n	First Quartile	Median	Third Quartile	2022	2021	2020
Denver CO	Partner							
		42	\$161	\$180	\$226	\$198	\$190	\$185
	Associate	46	¢140	¢150	¢170	¢160	¢162	¢160
		40	\$140	\$150	\$170	\$160	\$163	\$162
Des Moines IA	Partner	13	\$169	\$190	\$200	\$183	\$179	\$176
		15	ψιου	Ψ190	4200	\$105	ΨΤΥΥ	\$170
Detroit MI	Partner	123	\$160	\$173	\$175	\$182	\$194	\$175
	A					+		+
	Associate	116	\$153	\$162	\$162	\$159	\$164	\$154
Greenville SC	Associate							
dieenvine Sc	Associate	15	\$140	\$165	\$165	\$167	\$160	\$160
Harrisburg PA	Partner							
		21	\$162	\$167	\$200	\$178	\$179	\$176
Hartford CT	Partner							
		19	\$190	\$223	\$460	\$331	\$326	\$272
	Associate							
		14	\$174	\$181	\$211	\$214	\$210	\$211
Honolulu HI	Partner							
		11	\$152	\$195	\$219	\$186	\$190	\$180
Houston TX	Partner							
		52	\$193	\$225	\$270	\$307	\$323	\$298
	Associate	20	¢100	¢200	#22F	+	¢222	¢220
		38	\$180	\$200	\$225	\$232	\$232	\$238
Indianapolis IN	Partner	27	\$155	\$176	\$185	\$175	\$164	\$176
		21	201¢	φ170	φ10 0	ζιτφ	φ10 4	φ170
Jackson MS	Partner	19	\$135	\$155	\$200	\$178	\$194	\$194
			4 100	4 100	4200	<i>\</i>	φ±9 ,	φ±91
Jacksonville FL	Partner	17	\$180	\$180	\$183	\$181	\$181	\$178
							·	

Case 2:19-ml-02905-JAK-MRW Document 815-1 Filed 09/22/23 Page 211 of 302 Page ID

#:25706

Section III: Practice Area Analysis

Insurance Defense -Litigation only

2022 — Real Rates	s for Associa	te and P	Trend Analysis - Mea					
City	Role	n	First Quartile	Median	Third Quartile	2022	2021	2020
Kansas City MO	Partner	49	\$185	\$232	\$278	\$249	\$238	\$198
	Associate	44	\$170	\$185	\$204	\$190	\$179	\$184
Las Vegas NV	Partner	33	\$185	\$215	\$230	\$209	\$204	\$206
Lexington KY	Partner	14	\$160	\$161	\$164	\$162	\$164	\$165
	Associate	27	\$140	\$140	\$143	\$142	\$140	\$138
Little Rock AR	Partner	14	\$165	\$190	\$205	\$316	\$321	\$230
.os Angeles CA	Partner	306	\$225	\$240	\$266	\$291	\$306	\$332
	Associate	225	\$185	\$200	\$225	\$227	\$224	\$219
Louisville KY	Partner	15	\$133	\$154	\$167	\$176	\$162	\$153
Miami FL	Partner	98	\$180	\$185	\$220	\$228	\$239	\$232
	Associate	69	\$168	\$174	\$199	\$196	\$178	\$165
Milwaukee WI	Partner	27	\$175	\$185	\$185	\$191	\$192	\$192
Minneapolis MN	Partner	70	\$175	\$180	\$224	\$208	\$205	\$211
	Associate	40	\$160	\$165	\$185	\$171	\$175	\$183
Morgantown WV	Partner	12	\$160	\$169	\$181	\$171	\$168	\$167

Case 2:19-ml-02905-JAK-MRW Document 815-1 Filed 09/22/23 Page 212 of 302 Page ID

#:25707

Section III: Practice Area Analysis

Insurance Defense -Litigation only

2022 — Real Rate	s for Associa	te and P	Trend Analysis - Mea					
City	Role	n	First Quartile	Median	Third Quartile	2022	2021	2020
Nashville TN	Partner	22	\$165	\$175	\$185	\$188	\$183	\$170
	Associate	15	\$146	\$150	\$169	\$165	\$144	\$132
New Orleans LA	Partner	45	\$175	\$195	\$225	\$256	\$197	\$242
New York NY	Associate	18	\$149	\$171	\$177	\$169	\$147	\$157
New York NY	Partner	299	\$175	\$200	\$230	\$265	\$261	\$259
	Associate	256	\$159	\$175	\$200	\$244	\$242	\$210
Oklahoma City Ol	K Partner	14	\$150	\$155	\$225	\$196	\$275	\$210
Orlando FL	Partner	33	\$166	\$180	\$180	\$186	\$178	\$168
	Associate	25	\$150	\$155	\$170	\$159	\$161	\$152
Philadelphia PA	Partner	219	\$175	\$185	\$215	\$207	\$225	\$230
	Associate	201	\$160	\$170	\$196	\$192	\$191	\$189
Phoenix AZ	Partner	74	\$175	\$190	\$220	\$215	\$237	\$211
	Associate	54	\$175	\$191	\$210	\$198	\$194	\$188
Pittsburgh PA	Partner	60	\$170	\$175	\$175	\$176	\$170	\$172
	Associate	53	\$155	\$160	\$160	\$160	\$158	\$158

Case 2:19-ml-02905-JAK-MRW Document 815-1 Filed 09/22/23 Page 213 of 302 Page ID #:25708

Section III: Practice Area Analysis

Insurance Defense -Litigation only

2022 – Real Rates	s for Associate and Partner						Trend Analysis - Mea			
City	Role	n	First Quartile	Median	Third Quartile	2022	2021	2020		
Portland OR	Partner	28	\$190	\$230	\$255	\$245	\$243	\$238		
	Associate	25	\$171	\$187	\$200	\$196	\$198	\$191		
Providence RI	Partner	15	\$174	\$175	\$223	\$203	\$196	\$193		
Raleigh NC	Partner	15	\$183	\$190	\$195	\$196	\$200	\$226		
	Associate	14	\$140	\$158	\$165	\$176	\$191	\$179		
Richmond VA	Partner	34	\$178	\$195	\$200	\$330	\$317	\$311		
	Associate	20	\$166	\$175	\$200	\$180	\$181	\$178		
Salt Lake City UT	Partner	27	\$171	\$199	\$249	\$223	\$205	\$214		
San Diego CA	Partner	52	\$215	\$253	\$346	\$438	\$454	\$449		
San Francisco CA	Partner	165	\$217	\$250	\$280	\$305	\$314	\$344		
	Associate	65	\$180	\$195	\$240	\$226	\$237	\$210		
Seattle WA	Partner	55	\$197	\$250	\$375	\$344	\$339	\$306		
	Associate	28	\$177	\$190	\$240	\$213	\$208	\$208		
Springfield IL	Partner	12	\$165	\$166	\$166	\$165	\$165	\$171		
St. Louis MO	Partner	39	\$166	\$180	\$210	\$202	\$186	\$196		

Case 2:19-ml-02905-JAK-MRW Document 815-1 Filed 09/22/23 Page 214 of 302 Page ID #:25709

Section III: Practice Area Analysis

Insurance Defense -Litigation only

2022 — Real Rate	2022 — Real Rates for Associate and Partner								
City	Role	n	First Quartile	Median	Third Quartile	2022	2021	2020	
Tampa FL	Partner								
		36	\$176	\$184	\$220	\$202	\$201	\$202	
	Associate								
		38	\$180	\$205	\$235	\$205	\$198	\$181	
Tulsa OK	Partner								
		15	\$150	\$150	\$225	\$195	\$190	\$193	
	Associate								
		19	\$225	\$235	\$242	\$229	\$218	\$212	
Washington DC	Partner								
		62	\$250	\$510	\$883	\$633	\$598	\$599	
	Associate								
		36	\$351	\$565	\$832	\$573	\$528	\$511	

Insurance Defense -Litigation only By Matter Type and YOE

. .

2022 — Real Rates for Partner							Trend Analysis - Mean			
Years of Experience	Matter Type	n	First Quartile	Median	Third Quartile	2022	2021	2020		
Fewer Than 21 Years	Litigation									
		773	\$175	\$187	\$225	\$221	\$217	\$219		
21 or More Years	Litigation									
		1,599	\$170	\$190	\$230	\$224	\$219	\$217		

Insurance Defense -Litigation only By Matter Type and YOE

2022 — Real Rates for Associate						Trend Analysis - Mean		
Years of Experience	Matter Type	n	First Quartile	Median	Third Quartile	2022	2021	2020
Fewer Than 3 Years	Litigation	124	\$160	\$175	\$200	\$192	\$179	\$194
3 to Fewer Than 7 Years	Litigation	330	\$160	\$180	\$215	\$226	\$216	\$207
7 or More Years	Litigation	503	\$155	\$175	\$200	\$208	\$207	\$203

Case 2:19-ml-02905-JAK-MRW Document 815-1 Filed 09/22/23 Page 217 of 302 Page ID

#:25712

Section III: Practice Area Analysis

Insurance Defense -Litigation only

By Firm Size and Matter Type

2022 — Real Ra	ates for As	Tre	nd Analys	sis - Mean					
Firm Size	Matter Type	Role	n	First Quartile	Median	Third Quartile	2022	2021	2020
50 Lawyers or Fewer	Litigation	Partner	1,480	\$165	\$180	\$215	\$217	\$210	\$209
		Associate	1,072	\$145	\$161	\$185	\$172	\$170	\$165
51-200 Lawyers	Litigation	Partner	870	\$175	\$190	\$224	\$213	\$216	\$207
		Associate	668	\$160	\$170	\$188	\$178	\$181	\$175
201-500 Lawyers	Litigation	Partner	435	\$225	\$245	\$280	\$310	\$325	\$308
		Associate	274	\$185	\$200	\$240	\$240	\$231	\$224
501-1,000 Lawyers	Litigation	Partner	106	\$230	\$275	\$475	\$410	\$423	\$476
		Associate	100	\$200	\$270	\$514	\$376	\$340	\$357
More Than 1,000 Lawyers	Litigation	Partner	36	\$800	\$1,038	\$1,233	\$1,012	\$967	\$903
		Associate	62	\$489	\$624	\$863	\$654	\$615	\$607

Section III: Practice Area Analysis

Intellectual Property: Other By City

2022 – Real Rate	Tr	Trend Analysis - Mean						
City	Role	n	First Quartile	Median	Third Quartile	2022	2021	2020
New York NY	Partner							
		13	\$575	\$700	\$875	\$734	\$729	\$885

Section III: Practice Area Analysis

Intellectual Property: Other By Matter Type and YOE

2022 — Real Rates	22 — Real Rates for Partner							
Years of Experience	Matter Type	n	First Quartile	Median	Third Quartile	2022	2021	2020
Fewer Than 21 Years	Non-Litigation	12	\$300	\$559	\$724	\$600	\$583	\$571
21 or More Years	Litigation	11	\$587	\$625	\$702	\$672	\$751	\$774
	Non-Litigation	29	\$510	\$700	\$875	\$711	\$699	\$713

Case 2:19-ml-02905-JAK-MRW Document 815-1 Filed 09/22/23 Page 220 of 302 Page ID

#:25715

Section III: Practice Area Analysis

Intellectual Property: Other By Firm Size and Matter Type

2022 — Real R	ates for Asso	ciate and Pa	artner				Trend Analysis - Mean		
Firm Size	Matter Type	Role	n	First Quartile	Median	Third Quartile	2022	2021	2020
50 Lawyers or Fewer	Non-Litigation	Partner	12	\$299	\$368	\$507	\$420	\$448	\$499
201-500 Lawyers	Non-Litigation	Partner	16	\$416	\$524	\$587	\$538	\$510	\$501
More Than 1,000 Lawyers	Non-Litigation	Partner	15	\$824	\$965	\$1,105	\$968	\$926	\$967
		Associate	14	\$453	\$595	\$650	\$585	\$562	\$497

Case 2:19-ml-02905-JAK-MRW Document 815-1 Filed 09/22/23 Page 221 of 302 Page ID #:25716

Section III: Practice Area Analysis

Intellectual Property: Patents By City

2022 — Real Rates for Associate and Partner								
Role	n	First Quartile	Median	Third Quartile	2022	2021	2020	
Partner	15	\$621	\$692	\$782	\$699	\$618	\$587	
Associate	16	\$451	\$502	\$608	\$520	\$494	\$457	
Partner	21	\$535	\$743	\$858	\$680	\$660	\$598	
Associate	24	\$401	\$569	\$683	\$530	\$506	\$516	
Partner	31	\$550	\$693	\$836	\$675	\$682	\$654	
Associate	14	\$351	\$483	\$747	\$527	\$480	\$487	
Partner	30	\$447	\$573	\$849	\$693	\$629	\$644	
Associate	22	\$395	\$495	\$595	\$504	\$499	\$474	
Associate	22	\$150	\$200	\$211	\$239	\$240	\$264	
Partner	11	\$728	\$924	\$995	\$886	\$748	\$685	
Associate	13	\$608	\$690	\$758	\$667	\$568	\$574	
Partner	23	\$325	\$492	\$876	\$632	\$564	\$566	
Associate	45	\$200	\$245	\$335	\$297	\$257	\$237	
Partner	28	\$708	\$950	\$1,100	\$943	\$873	\$852	
Associate	83	\$575	\$765	\$890	\$736	\$698	\$660	
	RolePartnerAssociatePartnerAssociatePartnerAssociatePartnerAssociatePartnerAssociatePartnerAssociatePartnerAssociatePartnerAssociatePartnerAssociatePartnerAssociatePartnerAssociatePartnerAssociatePartnerAssociatePartnerAssociate	RolenPartner15Associate16Partner21Associate24Partner31Associate14Partner30Associate22Partner30Associate22Partner11Associate22Partner13Partner21Associate22Partner22Partner21Associate22Partner13Partner23Associate45Partner28Associate28	RolenFirst QuartilePartner15\$621Associate16\$451Partner21\$535Associate24\$401Partner31\$550Associate14\$351Partner30\$447Associate22\$395Associate22\$150Partner11\$728Associate13\$608Partner23\$325Associate45\$200Partner28\$708Associate28\$708	RolenFirst QuartileMedianPartner15\$621\$692Associate16\$451\$502Partner21\$535\$743Associate24\$401\$569Partner31\$550\$693Associate14\$351\$483Partner30\$447\$573Associate22\$395\$495Associate22\$150\$200Partner11\$728\$924Associate23\$325\$492Associate23\$325\$492Associate45\$200\$245Partner23\$200\$245Partner28\$708\$950	RolenFirst QuartileMedianThird QuartilePartner15\$621\$692\$782Associate16\$451\$502\$608Partner21\$535\$743\$858Associate24\$401\$569\$683Partner31\$550\$693\$836Associate14\$351\$483\$747Partner30\$447\$573\$849Associate22\$395\$495\$595Associate22\$150\$200\$211Partner11\$728\$924\$995Associate13\$608\$690\$758Partner23\$325\$492\$876Associate45\$200\$245\$335Partner28\$708\$950\$1,100Associate45\$200\$245\$335	RolenFirst QuartileMedianThird Quartile2022Partner15 $\$621$ $\$692$ $\$782$ $\$699$ Associate16 $\$451$ $\$502$ $\$608$ $\$520$ Partner21 $\$535$ $\$743$ $\$858$ $\$680$ Associate24 $\$401$ $\$569$ $\$683$ $\$530$ Partner31 $\$550$ $\$693$ $\$836$ $\$675$ Associate14 $\$351$ $\$483$ $\$747$ $\$527$ Partner30 $\$447$ $\$573$ $\$849$ $\$693$ Associate22 $\$395$ $\$495$ $\$595$ $\$504$ Associate22 $\$395$ $\$495$ $\$595$ $\$504$ Associate23 $\$325$ $\$495$ $\$595$ $\$667$ Partner11 $\$728$ $\$924$ $\$995$ $\$886$ Associate13 $\$608$ $\$690$ $\$758$ $\$667$ Partner23 $\$325$ $\$492$ $\$335$ $\$297$ Partner23 $\$325$ $\$492$ $\$335$ $\$667$ Partner23 $\$325$ $\$492$ $\$335$ $\$667$ Partner23 $\$325$ $\$492$ $\$935$ $\$632$ Partner23 $\$325$ $\$492$ $\$935$ $\$667$ Partner23 $\$325$ $\$492$ $\$935$ $\$535$ Partner23 $\$325$ $\$492$ $\$376$ $\$335$ Partner23 $\$326$ $\$492$ $\$335$ $\$297$	Role n First Quartile Median Third Quartile 2022 2021 Partner 15 \$621 \$692 \$782 \$699 \$618 Associate 16 \$451 \$502 \$608 \$520 \$494 Partner 21 \$535 \$743 \$858 \$680 \$660 Associate 24 \$401 \$569 \$683 \$530 \$506 Partner 31 \$550 \$693 \$836 \$675 \$682 Associate 14 \$351 \$483 \$747 \$527 \$480 Partner 30 \$447 \$573 \$849 \$693 \$629 Associate 22 \$395 \$495 \$595 \$504 \$499 Associate 22 \$150 \$200 \$211 \$239 \$240 Partner 11 \$728 \$995 \$886 \$748 Associate 13 \$608 \$690 \$758	

Section III: Practice Area Analysis

Intellectual Property: Patents By City

2022 — Real Rates	for Associa		Trend Analysis - Mean					
City	Role	n	First Quartile	Median	Third Quartile	2022	2021	2020
New York NY	Partner							
		45	\$618	\$895	\$1,089	\$866	\$817	\$772
	Associate							
		57	\$519	\$625	\$859	\$662	\$601	\$561
Philadelphia PA	Partner							
		31	\$603	\$746	\$840	\$758	\$670	\$686
	Associate							
		26	\$391	\$423	\$475	\$432	\$384	\$392
Salt Lake City UT	Partner							
		12	\$350	\$371	\$413	\$381	\$285	\$334
San Francisco CA	Partner							
		28	\$767	\$1,085	\$1,307	\$1,038	\$939	\$904
	Associate							
		27	\$464	\$690	\$897	\$684	\$637	\$634
San Jose CA	Partner							
		14	\$527	\$784	\$1,079	\$791	\$752	\$748
	Associate							
		14	\$451	\$632	\$832	\$704	\$610	\$418
Washington DC	Partner							
		103	\$589	\$900	\$1,035	\$853	\$806	\$738
	Associate							
		91	\$386	\$695	\$823	\$648	\$545	\$528
	· · · ·							

Case 2:19-ml-02905-JAK-MRW Document 815-1 Filed 09/22/23 Page 223 of 302 Page ID #:25718

Section III: Practice Area Analysis

Intellectual Property: Patents By Matter Type and YOE

. .

2022 — Real Rates f	22 — Real Rates for Partner								
Years of Experience	Matter Type	n	First Quartile	Median	Third Quartile	2022	2021	2020	
Fewer Than 21 Years	Litigation	91	\$694	\$893	\$996	\$856	\$746	\$710	
	Non-Litigation	91	\$408	\$525	\$755	\$603	\$526	\$521	
21 or More Years	Litigation	109	\$623	\$895	\$1,105	\$878	\$847	\$817	
	Non-Litigation	111	\$422	\$623	\$871	\$692	\$619	\$582	

Section III: Practice Area Analysis

Intellectual Property: Patents By Matter Type and YOE

2022 — Real Rates f	for Associate	Trend Analysis - Mean						
Years of Experience	Matter Type	n	First Quartile	Median	Third Quartile	2022	2021	2020
Fewer Than 3 Years	Non-Litigation	18	\$326	\$403	\$512	\$427	\$341	
3 to Fewer Than 7 Years	Litigation	51	\$485	\$670	\$852	\$652	\$545	\$503
	Non-Litigation	27	\$386	\$690	\$874	\$651	\$490	\$388
7 or More Years	Litigation	56	\$555	\$695	\$886	\$706	\$628	\$575

Case 2:19-ml-02905-JAK-MRW Document 815-1 Filed 09/22/23 Page 225 of 302 Page ID #:25720

Section III: Practice Area Analysis

Intellectual Property: Patents By Firm Size and Matter Type

				First		Third			
irm Size	Matter Type	Role	n	Quartile	Median	Quartile	2022	2021	2020
0 Lawyers or ewer	Litigation	Partner	34	\$409	\$539	\$629	\$562	\$551	\$556
		Associate	14	\$311	\$499	\$625	\$488	\$410	\$390
	Non-Litigation	Partner	40	\$295	\$335	\$395	\$365	\$391	\$384
		Associate	56	\$202	\$248	\$312	\$282	\$301	\$305
Lawyers	Litigation	Partner	28	\$612	\$745	\$838	\$766	\$629	\$596
		Associate	18	\$298	\$453	\$730	\$511	\$426	\$394
	Non-Litigation	Partner	65	\$434	\$520	\$620	\$549	\$520	\$523
		Associate	26	\$312	\$367	\$445	\$387	\$335	\$336
01-500 awyers	Litigation	Partner	39	\$608	\$764	\$989	\$802	\$766	\$705
		Associate	29	\$425	\$505	\$664	\$561	\$475	\$436
	Non-Litigation	Partner	50	\$427	\$542	\$723	\$588	\$603	\$588
		Associate	35	\$331	\$391	\$465	\$410	\$415	\$398
01-1,000 awyers	Litigation	Partner	88	\$760	\$950	\$1,155	\$988	\$905	\$884
		Associate	108	\$532	\$695	\$886	\$708	\$648	\$644
ī	Non-Litigation	Partner	48	\$763	\$862	\$1,057	\$937	\$870	\$807
		Associate	80	\$420	\$581	\$698	\$592	\$563	\$546

#:25721

Section III: Practice Area Analysis

Intellectual Property: Patents By Firm Size and Matter Type

2022 — Real I	Rates for Asso	ociate and Pa	artner				Trend Analysis - Mean			
Firm Size	Matter Type	Role	n	First Quartile	Median	Third Quartile	2022	2021	2020	
More Than 1,000 Lawyers	Litigation	Partner	63	\$873	\$946	\$1,073	\$985	\$973	\$922	
		Associate	83	\$555	\$742	\$796	\$707	\$668	\$612	
	Non-Litigation	Partner	28	\$772	\$1,095	\$1,197	\$982	\$875	\$884	
		Associate	48	\$589	\$803	\$899	\$723	\$657	\$613	

Case 2:19-ml-02905-JAK-MRW Document 815-1 Filed 09/22/23 Page 227 of 302 Page ID #:25722

//··

Section III: Practice Area Analysis

_ _

Intellectual Property: Trademarks

2022 — Real Rate	s for Associa	Tr	end Analy	sis - Mean				
City	Role	n	First Quartile	Median	Third Quartile	2022	2021	2020
Chicago IL	Partner							
		22	\$420	\$723	\$808	\$638	\$609	\$653
New York NY	Partner							
		15	\$458	\$593	\$941	\$678	\$659	\$637
	Associate							
		13	\$300	\$395	\$635	\$458	\$408	\$401
Washington DC	Partner							
		22	\$520	\$660	\$936	\$711	\$702	\$715
	Associate							
		17	\$390	\$542	\$695	\$532	\$542	\$475

#:25723

Section III: Practice Area Analysis

Intellectual Property: Trademarks

By Matter Type and YOE

2022 — Real Rates f	22 — Real Rates for Partner								
Years of Experience	Matter Type	n	First Quartile	Median	Third Quartile	2022	2021	2020	
Fewer Than 21 Years	Non-Litigation								
		21	\$454	\$489	\$734	\$598	\$595	\$586	
21 or More Years	Litigation								
	-	12	\$693	\$886	\$1,035	\$848	\$708	\$639	
	Non-Litigation								
		54	\$500	\$589	\$699	\$614	\$627	\$643	

#:25724

Section III: Practice Area Analysis

Intellectual Property: Trademarks

Trend Analysis - Mean

By Matter Type and YOE

2022 — Real Rates for Associate

Years of Experience	Matter Type	n	First Quartile	Median	Third Quartile	2022	2021	2020
3 to Fewer Than 7 Years	Non-Litigation	13	\$357	\$383	\$410	\$402	\$353	\$360

Case 2:19-ml-02905-JAK-MRW Document 815-1 Filed 09/22/23 Page 230 of 302 Page ID

#:25725

Section III: Practice Area Analysis

Intellectual Property: Trademarks

By Firm Size and Matter Type

2022 — Real R	ates for Asso	ciate and P	artner				Trend Analysis - Mea			
Firm Size	Matter Type	Role	n	First Quartile	Median	Third Quartile	2022	2021	2020	
50 Lawyers or Fewer	Non-Litigation	Partner	25	\$383	\$420	\$495	\$448	\$468	\$511	
		Associate	17	\$260	\$300	\$319	\$293	\$294	\$312	
201-500 Lawyers	Non-Litigation	Partner	24	\$500	\$589	\$660	\$582	\$606	\$585	
		Associate	22	\$346	\$400	\$435	\$395	\$377	\$374	
501-1,000 Lawyers	Non-Litigation	Partner	22	\$523	\$702	\$928	\$692	\$701	\$693	
		Associate	12	\$394	\$574	\$670	\$536	\$505	\$485	
More Than 1,000 Lawyers	Non-Litigation	Partner	23	\$698	\$820	\$1,014	\$850	\$836	\$818	
		Associate	17	\$410	\$492	\$700	\$546	\$529	\$480	

Case 2:19-ml-02905-JAK-MRW Document 815-1 Filed 09/22/23 Page 231 of 302 Page ID #:25726

Section III: Practice Area Analysis

Real Estate

Trend A	Analysis - Meai
22 20	2020
52 \$3	888 \$379
29 \$3	\$17 \$290
38 \$3	331 \$382
82 \$2	263 \$340
21 \$3	318 \$319
54 \$2	255 \$268
53 \$4	49 \$366
42 \$3	316 \$269
33 \$4	\$401
.52 \$2	246 \$258
18 \$5	548 \$456
10 \$3	392 \$341
93 \$4	45 \$416
08 \$3	806 \$277
91 \$4	103 \$386
	433 \$4 252 \$2 518 \$5 410 \$3 493 \$4 308 \$3

Section III: Practice Area Analysis

Real Estate

2022 — Real Rate	s for Associa	te and P	artner			Tr	end Analy	sis - Mear
City	Role	n	First Quartile	Median	Third Quartile	2022	2021	2020
Cleveland OH	Associate	23	\$180	\$250	\$299	\$255	\$241	\$237
Dallas TX	Partner	32	\$373	\$488	\$525	\$471	\$462	\$371
	Associate	30	\$210	\$295	\$300	\$292	\$284	\$285
Denver CO	Partner	31	\$360	\$498	\$644	\$519	\$504	\$453
	Associate	24	\$270	\$275	\$398	\$342	\$289	\$271
Hartford CT	Partner	12	\$273	\$365	\$730	\$503	\$436	\$381
Honolulu HI	Partner	13	\$245	\$276	\$300	\$280	\$305	\$276
Houston TX	Associate	22	\$269	\$324	\$350	\$311	\$330	\$329
Indianapolis IN	Partner	17	\$253	\$400	\$405	\$373	\$379	\$375
	Associate	16	\$237	\$260	\$260	\$258	\$257	\$238
Jacksonville FL	Partner	11	\$299	\$313	\$348	\$390	\$443	\$379
Kansas City MO	Partner	23	\$344	\$385	\$483	\$439	\$337	\$327
	Associate	24	\$240	\$250	\$315	\$281	\$239	\$232
Los Angeles CA	Partner	106	\$342	\$400	\$722	\$510	\$510	\$487
	Associate	112	\$298	\$395	\$592	\$438	\$409	\$358

Case 2:19-ml-02905-JAK-MRW Document 815-1 Filed 09/22/23 Page 233 of 302 Page ID #:25728

Section III: Practice Area Analysis

Real Estate

2022 — Real Rates	s for Associa	te and P	artner			Tr	end Analy	sis - Mean
City	Role	n	First Quartile	Median	Third Quartile	2022	2021	2020
Miami FL	Partner	69	\$300	\$488	\$695	\$505	\$453	\$396
	Associate	59	\$221	\$290	\$461	\$344	\$331	\$286
Minneapolis MN	Partner	14	\$250	\$260	\$400	\$364	\$326	\$257
New York NY	Partner	155	\$350	\$480	\$714	\$586	\$559	\$545
	Associate	134	\$290	\$325	\$548	\$445	\$413	\$363
Orlando FL	Partner	12	\$313	\$400	\$400	\$403	\$396	\$394
	Associate	13	\$220	\$248	\$260	\$258	\$280	\$255
Philadelphia PA	Partner	70	\$347	\$447	\$712	\$522	\$475	\$450
	Associate	58	\$325	\$435	\$550	\$425	\$370	\$328
Phoenix AZ	Partner	24	\$300	\$330	\$375	\$364	\$297	\$306
Pittsburgh PA	Partner	16	\$295	\$380	\$425	\$361	\$360	\$294
	Associate	11	\$175	\$186	\$320	\$256	\$214	\$212
Portland ME	Partner	15	\$250	\$385	\$410	\$337	\$381	\$253
San Diego CA	Partner	30	\$250	\$306	\$489	\$457	\$439	\$400
	Associate	16	\$225	\$225	\$255	\$260	\$266	\$255

Case 2:19-ml-02905-JAK-MRW Document 815-1 Filed 09/22/23 Page 234 of 302 Page ID #:25729

Section III: Practice Area Analysis

Real Estate

2022 — Real Rates	for Associat	te and P	artner			Tr	end Analy	sis - Mean
City	Role	n	First Quartile	Median	Third Quartile	2022	2021	2020
San Francisco CA	Partner							
		42	\$338	\$390	\$675	\$524	\$496	\$486
	Associate							
		21	\$265	\$586	\$948	\$613	\$534	\$435
Seattle WA	Partner							
		26	\$331	\$472	\$695	\$535	\$536	\$489
	Associate							
		14	\$270	\$319	\$530	\$387	\$361	\$368
St. Louis MO	Partner							
		24	\$350	\$353	\$399	\$390	\$366	\$375
Tampa FL	Partner							
		25	\$310	\$345	\$540	\$417	\$436	\$367
	Associate							
		11	\$280	\$288	\$297	\$287	\$277	\$278
Washington DC	Partner							
		41	\$391	\$540	\$795	\$625	\$575	\$460
	Associate							
		17	\$233	\$275	\$488	\$387	\$452	\$385

Case 2:19-ml-02905-JAK-MRW Document 815-1 Filed 09/22/23 Page 235 of 302 Page ID #:25730

Section III: Practice Area Analysis

Real Estate

By Matter Type and YOE

2022 — Real Rates f	for Partner					Tre	nd Analys	sis - Mean
Years of Experience	Matter Type	n	First Quartile	Median	Third Quartile	2022	2021	2020
Fewer Than 21 Years	Litigation							
		102	\$307	\$400	\$525	\$429	\$423	\$387
	Non-Litigation							
		246	\$275	\$330	\$430	\$393	\$385	\$384
21 or More Years	Litigation							
		218	\$295	\$375	\$601	\$461	\$496	\$381
	Non-Litigation							
		578	\$295	\$388	\$578	\$484	\$450	\$429

Case 2:19-ml-02905-JAK-MRW Document 815-1 Filed 09/22/23 Page 236 of 302 Page ID #:25731

Section III: Practice Area Analysis

Real Estate

By Matter Type and YOE

2022 — Real Rates f	for Associate					Tre	nd Analys	sis - Mean
Years of Experience	Matter Type	n	First Quartile	Median	Third Quartile	2022	2021	2020
Fewer Than 3 Years	Litigation	11	\$255	\$293	\$330	\$295	\$280	
	Non-Litigation	44	\$245	\$325	\$467	\$361	\$301	\$430
3 to Fewer Than 7 Years	Litigation	28	\$202	\$273	\$348	\$299	\$315	\$250
7 or More Years	Litigation	51	\$249	\$295	\$427	\$336	\$314	\$283
	Non-Litigation	193	\$227	\$285	\$468	\$354	\$327	\$305

Case 2:19-ml-02905-JAK-MRW Document 815-1 Filed 09/22/23 Page 237 of 302 Page ID #:25732

Section III: Practice Area Analysis

_ _ _ _

Real Estate

By Firm Size and Matter Type

...

2022 — Real R	Real Rates for Associate and Partner						Trend Analysis - Mean			
Firm Size	Matter Type	Role	n	First Quartile	Median	Third Quartile	2022	2021	2020	
50 Lawyers or Fewer	Litigation	Partner	137	\$252	\$310	\$400	\$347	\$312	\$302	
		Associate	95	\$206	\$250	\$315	\$262	\$246	\$228	
	Non-Litigation	Partner	376	\$250	\$300	\$386	\$328	\$315	\$312	
		Associate	260	\$200	\$225	\$275	\$240	\$229	\$235	
51-200 Lawyers	Litigation	Partner	113	\$295	\$400	\$545	\$431	\$439	\$344	
		Associate	66	\$196	\$315	\$425	\$324	\$298	\$238	
	Non-Litigation	Partner	231	\$295	\$353	\$480	\$397	\$405	\$377	
		Associate	140	\$225	\$260	\$321	\$285	\$269	\$265	
201-500 Lawyers	Litigation	Partner	83	\$341	\$430	\$601	\$493	\$467	\$441	
		Associate	66	\$280	\$299	\$350	\$337	\$331	\$311	
	Non-Litigation	Partner	208	\$325	\$400	\$505	\$458	\$436	\$434	
		Associate	193	\$253	\$288	\$326	\$321	\$308	\$305	
501-1,000 Lawyers	Non-Litigation	Partner	99	\$525	\$648	\$785	\$681	\$635	\$640	

Case 2:19-ml-02905-JAK-MRW Document 815-1 Filed 09/22/23 Page 238 of 302 Page ID #:25733

Section III: Practice Area Analysis

Real Estate

By Firm Size and Matter Type

2022 — Real R	ates for Asso	ciate and Pa	artner				Trer	nd Analysi	is - Mean
Firm Size	Matter Type	Role	n	First Quartile	Median	Third Quartile	2022	2021	2020
501-1,000 Lawyers	Non-Litigation	Associate	108	\$340	\$475	\$585	\$497	\$448	\$421
More Than 1,000 Lawyers	Non-Litigation	Partner	66	\$726	\$875	\$1,108	\$986	\$877	\$837
		Associate	83	\$470	\$595	\$641	\$623	\$600	\$541

Case 2:19-mI-02905-JAK-MRW Document 815-1 Filed 09/22/23 Page 239 of 302 Page ID

Section IV: In-Depth Analysis for Select US Cities

All data and analysis based on data collected thru Q2 2022

Boston MA

sociate and P	artner					Trend	Analysis	s - Mean
Firm Size	Role	n	First Quartile	Median	Third Quartile	2022	2021	2020
More Than 1,000 Lawyers	Associate	14	\$695	\$818	\$977	\$831	\$787	\$767
51-200 Lawyers	Associate	16	\$301	\$450	\$586	\$447	\$455	\$455
More Than 1,000 Lawyers	Partner	15	\$818	\$902	\$1,033	\$961	\$1,035	\$831
501-1,000 Lawyers	Partner	15	\$1,016	\$1,230	\$1,506	\$1,226	\$1,134	\$998
	Associate	13	\$526	\$645	\$698	\$680	\$654	\$635
More Than 1,000 Lawyers	Partner	13	\$1,118	\$1,300	\$1,498	\$1,313	\$1,189	\$1,085
	Associate	32	\$650	\$775	\$1,000	\$817	\$799	\$725
51-200 Lawyers	Partner	14	\$220	\$278	\$400	\$470	\$484	\$521
51-200 Lawyers	Partner	12	\$219	\$220	\$325	\$266	\$270	\$251
201-500 Lawyers	Partner	13	\$550	\$737	\$861	\$709	\$725	\$687
	Firm Size More Than 1,000 Lawyers 51-200 Lawyers More Than 1,000 Lawyers 501-1,000 Lawyers More Than 1,000 Lawyers 51-200 Lawyers 51-200 Lawyers 201-500	More Than 1,000 LawyersAssociate51-200 LawyersAssociateMore Than 1,000 LawyersPartner501-1,000 LawyersPartner501-1,000 LawyersPartner501-1,000 LawyersPartner501-1,000 LawyersPartner501-1,000 LawyersPartner501-1,000 LawyersPartner501-1,000 LawyersPartner51-200 LawyersPartner51-200 LawyersPartner51-200 LawyersPartner	Firm SizeRolenMore Than 1,000 LawyersAssociate 141451-200 LawyersAssociate 1616More Than 1,000 LawyersPartner 1515501-1,000 LawyersPartner 1515501-1,000 LawyersPartner 1513More Than 1,000 LawyersPartner 1313More Than 1,000 LawyersPartner 1313More Than 1,000 LawyersPartner 1313Sociate Lawyers1313Associate Lawyers1451-200 LawyersPartner 1212201-500 201-500Partner12	Firm SizeRolenFirst QuartileMore Than 1,000 LawyersAssociate 14\$69551-200 LawyersAssociate 16\$301More Than 1,000 LawyersPartner 15\$818501-1,000 LawyersPartner 15\$1,016More Than 1,000 LawyersPartner 13\$1,016More Than 1,000 LawyersPartner 13\$526More Than 1,000 LawyersPartner 13\$1,118Sociate 13\$26032\$65051-200 LawyersPartner 14\$22051-200 LawyersPartner 12\$219201-500 201-500Partner12\$219	Firm SizeRolenCuartileMedianMore Than 1,000 LawyersAssociate14\$695\$81851-200 LawyersAssociate16\$301\$450More Than 1,000 LawyersPartner15\$818\$902501-1,000 LawyersPartner15\$1,016\$1,230More Than 1,000 LawyersPartner13\$526\$645More Than 1,000 LawyersPartner13\$1,118\$1,300More Than 1,000 LawyersPartner13\$1,118\$1,300More Than 1,000 LawyersPartner13\$1,118\$1,300Si Sociate Lawyers32\$650\$775Si Si Sociate Lawyers14\$220\$278Si Si Sociate Lawyers14\$220\$278Si Si Sociate Lawyers14\$219\$220Si Si Sociate Lawyers12\$219\$220Si Si Sociate Lawyers12<	Firm SizeRolenFirst QuartileMedianThird QuartileMore Than 1,000 LawyersAssociate14\$695\$818\$97751-200 LawyersAssociate16\$301\$450\$586More Than 1,000 LawyersPartner15\$818\$902\$1,033501-1,000 LawyersPartner15\$1,016\$1,230\$1,506More Than 1,000 LawyersPartner13\$526\$645\$698More Than 1,000 LawyersPartner13\$1,118\$1,300\$1,498More Than 1,000 LawyersPartner13\$650\$775\$1,000Sociate Lawyers32\$650\$775\$1,00051-200 LawyersPartner14\$220\$278\$40051-200 LawyersPartner12\$219\$220\$325201-500Partner12\$219\$220\$325	Firm Size Role n Quartile Quartile Median Third Quartile 2022 More Than 1,000 Lawyers Associate 14 \$695 \$818 \$977 \$831 51-200 Lawyers Associate 16 \$301 \$450 \$586 \$447 More Than 1,000 Lawyers Partner 15 \$818 \$902 \$1,033 \$961 501-1,000 Lawyers Partner 15 \$1,016 \$1,230 \$1,506 \$1,226 501-1,000 Lawyers Partner 15 \$1,016 \$1,230 \$1,506 \$1,226 More Than 1,000 Lawyers Partner 13 \$526 \$645 \$698 \$680 More Than 1,000 Lawyers Partner 13 \$1,118 \$1,300 \$1,498 \$1,313 More Than 1,000 Lawyers Partner 14 \$220 \$278 \$400 \$470 51-200 Lawyers Partner 14 \$220 \$325 \$266 201-500 Partner 12 \$219 \$220	Firm Size Role n Variable V

Chicago IL By Practice Area and Firm Size

2022 — Real Rates for A	ssociate and	Partner					Trend Analysis - Mear			
Practice Area	Firm Size	Role	n	First Quartile	Median	Third Quartile	2022	2021	2020	
Commercial	201-500 Lawyers	Partner	20	\$453	\$706	\$1,025	\$766	\$707	\$692	
	501-1,000 Lawyers	Partner	24	\$703	\$772	\$978	\$839	\$771	\$736	
		Associate	30	\$330	\$462	\$578	\$497	\$458	\$470	
	More Than 1,000 Lawyers	Partner	42	\$904	\$1,096	\$1,390	\$1,141	2021 \$707 \$771	\$1,082	
		Associate	36	\$585	\$705	\$871	\$721		\$698	
Corporate: Mergers, Acquisitions and Divestitures	More Than 1,000 Lawyers	Partner	12	\$1,157	\$1,306	\$1,522	\$1,307	\$942	\$1,032	
		Associate	18	\$601	\$782	\$955	\$790	\$553	\$748	
Corporate: Other	201-500 Lawyers	Partner	54	\$712	\$902	\$1,023	\$884	\$847	\$833	
		Associate	77	\$487	\$573	\$732	\$592	\$545	\$567	
	501-1,000 Lawyers	Partner	22	\$765	\$970	\$1,135	\$979	\$890	\$785	
		Associate	13	\$503	\$535	\$669	\$606	2021 \$707 \$771 \$458 \$1,028 \$942 \$942 \$942 \$553 \$847 \$\$545 \$847 \$\$545 \$\$890 \$525 \$\$25 \$\$25 \$\$25 \$\$25 \$\$25 \$\$25 \$\$2	\$525	
	More Than 1,000 Lawyers	Partner	103	\$760	\$925	\$1,280	\$1,035	\$1,021	\$983	
		Associate	87	\$520	\$648	\$728	\$648	\$589	\$602	
Corporate: Regulatory and Compliance	201-500 Lawyers	Partner	15	\$584	\$835	\$953	\$792	\$747	\$771	
	More Than 1,000 Lawyers	Partner	30	\$823	\$1,027	\$1,124	\$999	\$884	\$898	
		Associate	26	\$404	\$651	\$758	\$616	\$884	\$657	
Corporate: Tax	More Than 1,000 Lawyers	Partner	30	\$920	\$1,030	\$1,225	\$1,050	\$1,036	\$1,021	

Chicago IL By Practice Area and Firm Size

2022 — Real Rates for As	ssociate and	Partner					Trend	Analysis	s - Mean
Practice Area	Firm Size	Role	n	First Quartile	Median	Third Quartile	2022	2021	2020
Corporate: Tax	More Than 1,000 Lawyers	Associate	13	\$601	\$692	\$856	\$708	\$716	\$644
Employment and Labor: Compensation and Benefits	More Than 1,000 Lawyers	Partner	11	\$733	\$870	\$1,213	\$988	\$1,012	\$813
Employment and Labor: Discrimination, Retaliation and Harassment / EEO	501-1,000 Lawyers	Associate	12	\$310	\$333	\$384	\$344	\$379	\$338
Employment and Labor: Other	201-500 Lawyers	Partner	12	\$376	\$520	\$971	\$662	\$596	\$665
	501-1,000 Lawyers	Partner	29	\$475	\$561	\$725	\$596	\$555	\$553
		Associate	24	\$339	\$387	\$465	\$422	\$372	\$391
	More Than 1,000 Lawyers	Partner	20	\$627	\$720	\$953	\$866	\$892	\$808
		Associate	20	\$413	\$530	\$617	\$552	\$594	\$555
Finance and Securities: Investments and Other Financial Instruments	501-1,000 Lawyers	Associate	16	\$548	\$592	\$740	\$636	\$598	\$548
Finance and Securities: Loans and Financing	201-500 Lawyers	Associate	11	\$512	\$560	\$627	\$574	\$553	\$459
	501-1,000 Lawyers	Partner	14	\$825	\$945	\$1,079	\$977	\$963	\$916
		Associate	11	\$552	\$600	\$762	\$666	\$678	\$599
	More Than 1,000 Lawyers	Partner	73	\$1,173	\$1,295	\$1,544	\$1,348	\$1,273	\$1,220
		Associate	69	\$715	\$851	\$995	\$854	\$819	\$730
Insurance Defense: Other	50 Lawyers or Fewer	Partner	42	\$245	\$300	\$335	\$291	\$282	\$268
	51-200 Lawyers	Partner	14	\$193	\$195	\$228	\$209	\$229	\$231
Insurance Defense: Property Damage	50 Lawyers or Fewer	Partner	38	\$265	\$290	\$327	\$284	\$274	\$269

#:25738

Section IV: In-Depth Analysis for Select

US Cities

Chicago IL

By Practice Area and Firm Size

2022 — Real Rates for Associate and Partner **Trend Analysis - Mean** Third Quartile First **Practice Area Firm Size** Role Median 2022 2021 2020 n Quartile 50 Lawyers or **Insurance Defense:** Associate **Property Damage** Fewer 32 \$215 \$248 \$268 \$229 \$205 \$215 **Intellectual Property:** 51-200 Partner Patents Lawyers 14 \$428 \$493 \$548 \$480 \$485 \$473

Los Angeles CA By Practice Area and Firm Size

2022 — Real Rates for A				Trend Analysis - Mean					
Practice Area	Firm Size	Role	n	First Quartile	Median	Third Quartile	2022	2021	2020
Commercial	501-1,000 Lawyers	Partner	22	\$729	\$866	\$992	\$889	\$801	\$777
		Associate	34	\$619	\$740	\$842	\$727	\$648	\$568
	More Than 1,000 Lawyers	Partner	32	\$881	\$1,058	\$1,199	\$1,054	\$1,073	\$1,110
		Associate	49	\$611	\$845	\$1,030	\$828	\$796	\$787
Corporate: Mergers, Acquisitions and Divestitures	More Than 1,000 Lawyers	Associate	22	\$486	\$486	\$643	\$587	\$588	\$540
Corporate: Other	50 Lawyers or Fewer	Partner	13	\$396	\$428	\$574	\$478	\$424	\$442
	51-200 Lawyers	Partner	25	\$525	\$645	\$743	\$676	\$711	\$728
	201-500 Lawyers	Partner	29	\$582	\$747	\$912	\$757	\$731	\$715
		Associate	24	\$412	\$500	\$660	\$538	\$489	\$474
	501-1,000 Lawyers	Partner	35	\$659	\$830	\$1,139	\$929	\$870	\$870
		Associate	35	\$550	\$743	\$856	\$729	\$676	\$652
	More Than 1,000 Lawyers	Partner	74	\$965	\$1,220	\$1,370	\$1,183	\$1,120	\$1,051
		Associate	91	\$615	\$745	\$944	\$781	\$783	\$745
Corporate: Regulatory and Compliance	501-1,000 Lawyers	Partner	13	\$795	\$910	\$1,103	\$965	\$881	\$875
		Associate	15	\$468	\$550	\$715	\$600	\$608	\$634
	More Than 1,000 Lawyers	Partner	28	\$877	\$1,080	\$1,224	\$1,083	\$993	\$1,003
		Associate	41	\$610	\$775	\$945	\$763	\$719	\$732

Los Angeles CA By Practice Area and Firm Size

2022 — Real Rates for A	ates for Associate and Partner Trend A							Analysis	s - Mean
Practice Area	Firm Size	Role	n	First Quartile	Median	Third Quartile	2022	2021	2020
Employment and Labor: Other	501-1,000 Lawyers	Partner	33	\$567	\$677	\$870	\$748	\$653	\$612
		Associate	32	\$325	\$380	\$525	\$459	\$479	\$471
	More Than 1,000 Lawyers	Partner	25	\$705	\$935	\$1,068	\$928	\$838	\$827
		Associate	12	\$398	\$426	\$537	\$501	\$561	\$608
Finance and Securities: Investments and Other Financial Instruments	501-1,000 Lawyers	Partner	13	\$676	\$950	\$1,037	\$999	\$842	\$798
	More Than 1,000 Lawyers	Partner	40	\$1,210	\$1,309	\$1,434	\$1,332	\$1,283	\$1,236
		Associate	76	\$845	\$1,017	\$1,135	\$992	\$958	\$882
Finance and Securities: Loans and Financing	50 Lawyers or Fewer	Associate	15	\$265	\$285	\$434	\$344	\$394	\$367
	201-500 Lawyers	Associate	11	\$500	\$540	\$638	\$563	\$417	\$344
	501-1,000 Lawyers	Associate	13	\$550	\$645	\$930	\$689	\$683	\$614
Insurance Defense: Auto and Transportation	50 Lawyers or Fewer	Partner	22	\$250	\$250	\$265	\$280	\$238	\$239
Insurance Defense: Other	50 Lawyers or Fewer	Partner	30	\$249	\$252	\$265	\$274	\$317	\$431
		Associate	46	\$215	\$225	\$235	\$220	\$211	\$204
	51-200 Lawyers	Partner	17	\$230	\$250	\$265	\$283	\$247	\$266
		Associate	20	\$170	\$170	\$200	\$190	\$195	\$196
Intellectual Property: Patents	More Than 1,000 Lawyers	Partner	11	\$982	\$1,046	\$1,209	\$1,128	\$1,077	\$1,025
		Associate	38	\$670	\$765	\$891	\$771	\$722	\$638

New York NY

2022 — Real Rates for As	ssociate and	Partner					Trend	Analysis	s - Mean
Practice Area	Firm Size	Role	n	First Quartile	Median	Third Quartile	2022	2021	2020
Bankruptcy and Collections	50 Lawyers or Fewer	Partner	11	\$333	\$390	\$450	\$411	\$402	\$394
	201-500 Lawyers	Partner	15	\$414	\$604	\$668	\$589	\$555	\$519
		Associate	15	\$300	\$334	\$412	\$365	\$350	\$338
Commercial	50 Lawyers or Fewer	Partner	17	\$330	\$458	\$535	\$486	\$449	\$515
	201-500 Lawyers	Partner	28	\$525	\$609	\$790	\$680	\$773	\$764
		Associate	21	\$378	\$428	\$486	\$438	\$494	\$522
	501-1,000 Lawyers	Partner	72	\$993	\$1,414	\$1,725	\$1,347	\$1,240	\$1,320
		Associate	96	\$565	\$870	\$1,086	\$819	\$613	\$760
	More Than 1,000 Lawyers	Partner	45	\$1,149	\$1,331	\$1,558	\$1,346	\$1,266	\$1,209
		Associate	39	\$646	\$826	\$1,023	\$827	\$799	\$777
Corporate: Antitrust and Competition	501-1,000 Lawyers	Associate	37	\$597	\$721	\$968	\$783	\$791	\$727
Corporate: Governance	501-1,000 Lawyers	Partner	37	\$1,457	\$1,560	\$1,731	\$1,560	\$1,482	\$1,380
		Associate	53	\$623	\$868	\$1,046	\$840	\$749	\$725
	More Than 1,000 Lawyers	Associate	12	\$564	\$640	\$787	\$686	\$650	\$654
Corporate: Mergers, Acquisitions and Divestitures	501-1,000 Lawyers	Partner	52	\$1,410	\$1,650	\$1,698	\$1,556	\$1,393	\$1,309
	Associate 116	\$723	\$955	\$1,160	\$929	\$799	\$736		
	More Than 1,000 Lawyers	Partner	43	\$1,350	\$1,650	\$1,757	\$1,521	\$1,499	\$1,290

New York NY

sociate and Partner							Trend Analysis - Mear				
Firm Size	Role	n	First Quartile	Median	Third Quartile	2022	2021	2020			
More Than 1,000 Lawyers	Associate	80	\$649	\$917	\$1,130	\$899	\$926	\$834			
50 Lawyers or Fewer	Partner	40	\$368	\$515	\$611	\$490	\$528	\$499			
	Associate	29	\$235	\$350	\$375	\$317	\$360	\$344			
51-200 Lawyers	Partner	36	\$450	\$583	\$705	\$617	\$642	\$597			
201-500 Lawyers	Partner	64	\$560	\$894	\$1,147	\$919	\$795	\$853			
	Associate	52	\$355	\$522	\$694	\$574	\$498	\$517			
501-1,000 Lawyers	Partner	183	\$1,271	\$1,515	\$1,744	\$1,436	\$1,286	\$1,230			
	Associate	226	\$701	\$855	\$1,100	\$875	\$776	\$727			
More Than 1,000 Lawyers	Partner	140	\$1,210	\$1,550	\$1,720	\$1,454	\$1,302	\$1,252			
	Associate	198	\$667	\$875	\$1,105	\$882	\$837	\$808			
501-1,000 Lawyers	Partner	41	\$1,341	\$1,564	\$1,760	\$1,516	\$1,267	\$1,300			
	Associate	71	\$713	\$970	\$1,182	\$927	\$821	\$788			
51-200 Lawyers	Partner	11	\$474	\$604	\$720	\$593	\$558	\$660			
	Associate	15	\$454	\$640	\$684	\$678	\$443	\$464			
201-500 Lawyers	Partner	19	\$638	\$694	\$880	\$777	\$712	\$812			
	Associate	15	\$396	\$513	\$638	\$616	\$483	\$426			
501-1,000 Lawyers	Partner	48	\$928	\$1,335	\$1,560	\$1,294	\$1,204	\$1,185			
	Firm Size More Than 1,000 Lawyers 50 Lawyers or Fewer 51-200 Lawyers 201-500 Lawyers 501-1,000 Sol-1,000 Lawyers 501-1,000 Sol-1,000 Sol-1,000	Firm SizeRoleMore Than 1,000 LawyersAssociate50 Lawyers or FewerPartner51-200 LawyersPartner201-500 LawyersPartner501-1,000 LawyersPartner501-1,000 LawyersPartner501-1,000 LawyersPartner501-1,000 LawyersPartner501-1,000 LawyersPartner501-1,000 LawyersPartner501-1,000 LawyersPartner501-1,000 LawyersPartner501-1,000 LawyersPartner51-200 LawyersPartner51-200 LawyersPartner51-200 LawyersPartner51-200 LawyersPartner51-200 LawyersPartner51-200 LawyersPartner51-200 LawyersPartner51-200 LawyersPartner51-200 LawyersPartner51-200 LawyersPartner51-200 LawyersPartner	Firm SizeRolenMore Than 1,000 Lawyers or FewerAssociate Partner8050 Lawyers or FewerPartner40Associate2951-200 LawyersPartner36201-500 LawyersPartner64Associate52501-1,000 LawyersPartner183501-1,000 LawyersPartner183501-1,000 LawyersPartner140Associate226198501-1,000 LawyersPartner140Associate198198501-1,000 LawyersPartner1151-200 LawyersPartner1151-200 LawyersPartner1151-200 LawyersPartner11Associate Lawyers1115501-500 LawyersPartner11Associate Lawyers1515501-1,000Partner19501-1,000Partner15501-1,000Partner15501-1,000Partner15501-1,000Partner15501-1,000Partner15501-1,000Partner15501-1,000Partner15501-1,000Partner15501-1,000Partner15501-1,000Partner15501-1,000Partner15501-1,000Partner15501-1,000Partner15501-1,000Partner15 </td <td>Firm SizeRolenFirst QuartileMore Than 1,000 LawyersAssociate80\$64950 Lawyers or FewerPartner40\$36851 Lawyers or FewerPartner29\$23551-200 LawyersPartner36\$450201-500 LawyersPartner64\$560201-500 LawyersPartner64\$560201-500 LawyersPartner183\$1,271Associate Dawyers183\$1,271More Than 1,000 LawyersPartner140\$1,210More Than 1,000 LawyersPartner140\$1,210Associate LawyersPartner140\$1,210More Than 1,000 LawyersPartner140\$1,210More Than 1,000 LawyersPartner140\$1,210Associate LawyersPartner11\$474Associate Lawyers71\$71351-200 LawyersPartner11\$474Associate Lawyers15\$454201-500 LawyersPartner19\$638Associate Lawyers15\$396</td> <td>Firm Size Role n First Quartile Median More Than 1,000 Lawyers Associate 80 \$649 \$917 50 Lawyers or Fewer Partner 40 \$368 \$515 50 Lawyers or Fewer Partner 40 \$368 \$515 51-200 Partner 29 \$235 \$350 51-200 Partner 36 \$450 \$583 201-500 Partner 64 \$560 \$894 Associate 52 \$355 \$522 501-1,000 Partner 183 \$1,271 \$1,515 Associate 226 \$701 \$855 More Than 1,000 Lawyers Partner 140 \$1,210 \$1,550 Associate 198 \$667 \$875 501-1,000 Partner 140 \$1,341 \$1,564 Associate 198 \$667 \$875 501-1,000 Partner 11 \$474 \$604 Lawyers Part</td> <td>Firm Size Role n Quartile Quartile Median Third Quartile More Than 1,000 Lawyers Associate 80 \$649 \$917 \$1,130 50 Lawyers or Fewer Partner 40 \$368 \$515 \$611 Associate 29 \$235 \$350 \$375 51-200 Lawyers Partner 36 \$450 \$583 \$705 201-500 Lawyers Partner 64 \$560 \$894 \$1,147 Associate 52 \$355 \$522 \$694 501-1,000 Lawyers Partner 183 \$1,271 \$1,515 \$1,744 Associate 226 \$701 \$855 \$1,100 More Than 1,000 Lawyers Partner 140 \$1,210 \$1,550 \$1,720 Associate 198 \$667 \$875 \$1,105 501-1,000 Lawyers Partner 11 \$474 \$604 \$720 Lawyers 11 \$474 \$604 \$720</td> <td>Firm Size Role n $\frac{\text{First}}{\text{Quartile}}$ Median $\frac{\text{Third}}{\text{Quartile}}$ 2022 More Than 1,000 Lawyers Associate 80 \$649 \$917 \$1,130 \$899 50 Lawyers or Fewer Partner 40 \$368 \$515 \$611 \$490 $\overline{4}$ ssociate 29 \$235 \$350 \$375 \$317 $51-200$ Partner 36 \$450 \$583 \$705 \$617 $201-500$ Partner 64 \$560 \$894 \$1,147 \$919 $Associate$ 52 \$355 \$522 \$694 \$574 $501-1,000$ Partner 183 \$1,271 \$1,515 \$1,744 \$1,436 $Associate$ 226 \$701 \$855 \$1,100 \$875 More Than 1,000 Lawyers Partner 140 \$1,210 \$1,550 \$1,720 \$1,454 Associate 198 \$667 \$875 \$1,105 \$1,856 501-1,000 P</td> <td>Firm Size Role n Quartile Quartile Median Third Quartile 2022 2021 More Than 1,000 Lawyers Associate 80 \$649 \$917 \$1,130 \$899 \$926 S0 Lawyers or Fewer Partner 40 \$368 \$515 \$611 \$490 \$528 Associate 29 \$235 \$350 \$375 \$317 \$360 51-200 Lawyers Partner 36 \$450 \$583 \$705 \$617 \$642 201-500 Lawyers Partner 64 \$560 \$894 \$1,147 \$919 \$795 Associate 52 \$355 \$522 \$694 \$574 \$498 501-1,000 Lawyers Partner 183 \$1,271 \$1,515 \$1,100 \$875 \$776 More Than 1,000 Lawyers Partner 140 \$1,210 \$1,550 \$1,100 \$875 \$776 More Than 1,000 Lawyers Partner 140 \$1,210 \$1,550 \$1,105 \$882<!--</td--></td>	Firm SizeRolenFirst QuartileMore Than 1,000 LawyersAssociate80\$64950 Lawyers or FewerPartner40\$36851 Lawyers or FewerPartner29\$23551-200 LawyersPartner36\$450201-500 LawyersPartner64\$560201-500 LawyersPartner64\$560201-500 LawyersPartner183\$1,271Associate Dawyers183\$1,271More Than 1,000 LawyersPartner140\$1,210More Than 1,000 LawyersPartner140\$1,210Associate LawyersPartner140\$1,210More Than 1,000 LawyersPartner140\$1,210More Than 1,000 LawyersPartner140\$1,210Associate LawyersPartner11\$474Associate Lawyers71\$71351-200 LawyersPartner11\$474Associate Lawyers15\$454201-500 LawyersPartner19\$638Associate Lawyers15\$396	Firm Size Role n First Quartile Median More Than 1,000 Lawyers Associate 80 \$649 \$917 50 Lawyers or Fewer Partner 40 \$368 \$515 50 Lawyers or Fewer Partner 40 \$368 \$515 51-200 Partner 29 \$235 \$350 51-200 Partner 36 \$450 \$583 201-500 Partner 64 \$560 \$894 Associate 52 \$355 \$522 501-1,000 Partner 183 \$1,271 \$1,515 Associate 226 \$701 \$855 More Than 1,000 Lawyers Partner 140 \$1,210 \$1,550 Associate 198 \$667 \$875 501-1,000 Partner 140 \$1,341 \$1,564 Associate 198 \$667 \$875 501-1,000 Partner 11 \$474 \$604 Lawyers Part	Firm Size Role n Quartile Quartile Median Third Quartile More Than 1,000 Lawyers Associate 80 \$649 \$917 \$1,130 50 Lawyers or Fewer Partner 40 \$368 \$515 \$611 Associate 29 \$235 \$350 \$375 51-200 Lawyers Partner 36 \$450 \$583 \$705 201-500 Lawyers Partner 64 \$560 \$894 \$1,147 Associate 52 \$355 \$522 \$694 501-1,000 Lawyers Partner 183 \$1,271 \$1,515 \$1,744 Associate 226 \$701 \$855 \$1,100 More Than 1,000 Lawyers Partner 140 \$1,210 \$1,550 \$1,720 Associate 198 \$667 \$875 \$1,105 501-1,000 Lawyers Partner 11 \$474 \$604 \$720 Lawyers 11 \$474 \$604 \$720	Firm Size Role n $\frac{\text{First}}{\text{Quartile}}$ Median $\frac{\text{Third}}{\text{Quartile}}$ 2022 More Than 1,000 Lawyers Associate 80 \$649 \$917 \$1,130 \$899 50 Lawyers or Fewer Partner 40 \$368 \$515 \$611 \$490 $\overline{4}$ ssociate 29 \$235 \$350 \$375 \$317 $51-200$ Partner 36 \$450 \$583 \$705 \$617 $201-500$ Partner 64 \$560 \$894 \$1,147 \$919 $Associate$ 52 \$355 \$522 \$694 \$574 $501-1,000$ Partner 183 \$1,271 \$1,515 \$1,744 \$1,436 $Associate$ 226 \$701 \$855 \$1,100 \$875 More Than 1,000 Lawyers Partner 140 \$1,210 \$1,550 \$1,720 \$1,454 Associate 198 \$667 \$875 \$1,105 \$1,856 501-1,000 P	Firm Size Role n Quartile Quartile Median Third Quartile 2022 2021 More Than 1,000 Lawyers Associate 80 \$649 \$917 \$1,130 \$899 \$926 S0 Lawyers or Fewer Partner 40 \$368 \$515 \$611 \$490 \$528 Associate 29 \$235 \$350 \$375 \$317 \$360 51-200 Lawyers Partner 36 \$450 \$583 \$705 \$617 \$642 201-500 Lawyers Partner 64 \$560 \$894 \$1,147 \$919 \$795 Associate 52 \$355 \$522 \$694 \$574 \$498 501-1,000 Lawyers Partner 183 \$1,271 \$1,515 \$1,100 \$875 \$776 More Than 1,000 Lawyers Partner 140 \$1,210 \$1,550 \$1,100 \$875 \$776 More Than 1,000 Lawyers Partner 140 \$1,210 \$1,550 \$1,105 \$882 </td			

New York NY

By Practice Area and Firm Size

2022 — Real Rates for Associate and Partner						Trend Analysis - Mean		
Firm Size	Role	n	First Quartile	Median	Third Quartile	2022	2021	2020
501-1,000 Lawyers	Associate	59	\$500	\$747	\$926	\$768	22 2021 58 \$784 65 \$1,064 01 \$704 235 \$1,106 243 \$1,220 45 \$857 30 \$444 21 \$585 51 \$688 38 \$542 75 \$920 29 \$531	\$721
More Than 1,000 Lawyers	Partner	28	\$884	\$1,170	\$1,386	\$1,165	\$1,064	\$1,034
	Associate	36	\$570	\$725	\$760	\$701	\$704	\$681
501-1,000 Lawyers	Partner	16	\$927	\$1,225	\$1,568	\$1,235	\$1,106	\$1,146
More Than 1,000 Lawyers	Partner	30	\$1,000	\$1,210	\$1,553	\$1,243	\$1,220	\$1,179
	Associate	28	\$690	\$879	\$1,003	\$945	\$857	\$797
More Than 1,000 Lawyers	Associate	11	\$385	\$390	\$487	\$430	\$444	\$416
201-500 Lawyers	Partner	33	\$450	\$493	\$689	\$621	\$585	\$651
501-1,000 Lawyers	Partner	81	\$472	\$573	\$891	\$751	\$688	\$663
	Associate	54	\$325	\$440	\$635	\$538	\$542	\$469
More Than 1,000 Lawyers	Partner	23	\$700	\$918	\$1,090	\$975	\$920	\$951
	Associate	28	\$450	\$498	\$685	\$629	\$531	\$634
51-200 Lawyers	Partner	12	\$348	\$455	\$519	\$443	\$450	\$444
501-1,000 Lawyers	Partner	31	\$1,269	\$1,650	\$1,734	\$1,448	\$1,220	\$1,159
	Associate	30	\$713	\$955	\$1,178	\$927	\$685	\$674
More Than 1,000 Lawyers	Partner	15	\$1,067	\$1,332	\$1,810	\$1,368	\$883	\$1,072
	Associate	29	\$438	\$621	\$1,108	\$754	\$597	\$662
	Firm Size 501-1,000 Lawyers More Than 1,000 Lawyers 501-1,000 Lawyers More Than 1,000 Lawyers More Than 1,000 Lawyers 201-500 Lawyers 501-1,000 More Than 1,000 Lawyers	Firm SizeRole501-1,000 LawyersAssociateMore Than 1,000 LawyersPartner501-1,000 LawyersPartner501-1,000 LawyersPartnerMore Than 1,000 LawyersPartnerMore Than 1,000 LawyersAssociateMore Than 1,000 LawyersPartner201-500 LawyersPartner501-1,000 LawyersPartner501-1,000 LawyersPartner501-1,000 LawyersPartner501-1,000 LawyersPartner501-1,000 LawyersPartner501-1,000 LawyersPartner501-1,000 LawyersPartner501-1,000 LawyersPartner501-1,000 LawyersPartner501-1,000 LawyersPartner501-1,000 LawyersPartnerMore Than 1,000 LawyersPartner501-1,000 LawyersPartner	Firm SizeRolen501-1,000 LawyersAssociate Partner 1,000 Lawyers59More Than 1,000 LawyersPartner Partner 1636501-1,000 LawyersPartner Partner 1,000 Lawyers30More Than 1,000 LawyersPartner Partner 3030More Than 1,000 LawyersAssociate Partner 3331501-1,000 LawyersPartner Partner 3333501-1,000 LawyersPartner Partner 3333501-1,000 LawyersPartner Partner 2331More Than 1,000 LawyersPartner Partner 3123501-1,000 LawyersPartner S1-200 Lawyers31More Than 1,000 LawyersPartner S1-200 S01-1,000 Lawyers31More Than 1,000 LawyersPartner S1-200 S01-1,000 Lawyers31More Than 1,000 LawyersPartner S1-200 S01-1,000 S01-1,000 S01-1,000 S01-1,000 S01-1,000 S01-1,000 Lawyers31	Firm SizeRolenCuartile Quartile501-1,000 LawyersAssociate59\$500More Than 1,000 LawyersPartner28\$884Associate36\$570501-1,000 LawyersPartner16\$927More Than 1,000 LawyersPartner30\$1,000More Than 1,000 LawyersPartner30\$1,000More Than 1,000 LawyersPartner30\$450More Than 1,000 LawyersPartner33\$450More Than 1,000 LawyersPartner33\$450S01-1,000 LawyersPartner81\$472More Than 1,000 LawyersPartner23\$700S01-1,000 LawyersPartner23\$700S1-200 LawyersPartner23\$450S01-1,000 LawyersPartner31\$1,269More Than 1,000 LawyersPartner30\$713More Than 1,000 LawyersPartner31\$1,067More Than 1,000 LawyersPartner30\$713	Firm Size Role n First Quartile Median 501-1,000 Lawyers Associate 59 \$500 \$747 More Than 1,000 Lawyers Partner 28 \$884 \$1,170 Associate 36 \$570 \$725 501-1,000 Lawyers Partner 36 \$570 \$725 More Than 1,000 Lawyers Partner 30 \$1,000 \$1,210 Associate 28 \$690 \$879 More Than 1,000 Lawyers Partner 30 \$1,000 \$1,210 Associate 28 \$690 \$879 More Than 1,000 Lawyers Associate 11 \$385 \$390 201-500 Lawyers Partner 33 \$450 \$493 501-1,000 Lawyers Partner 31 \$472 \$573 Associate 54 \$325 \$440 More Than 1,000 Lawyers Partner 23 \$700 \$918 51-200 Lawyers Partner 23 \$450 \$498	Firm Size Role n Quartile Quartile Median Third Quartile 501-1,000 Lawyers Associate 59 \$500 \$747 \$926 More Than 1,000 Lawyers Partner 28 \$884 \$1,170 \$1,386 Associate 36 \$570 \$725 \$760 501-1,000 Lawyers Partner 16 \$927 \$1,225 \$1,568 More Than 1,000 Lawyers Partner 30 \$1,000 \$1,210 \$1,553 Associate 28 \$690 \$879 \$1,003 More Than 1,000 Lawyers Associate 11 \$385 \$390 \$487 201-500 Lawyers Partner 33 \$450 \$493 \$689 501-1,000 Lawyers Partner 31 \$472 \$573 \$891 Associate 54 \$325 \$440 \$635 More Than 1,000 Lawyers Partner 23 \$700 \$918 \$1,090 Associate 28 \$450 \$498	Firm Size Role n Quartile Quartile Median Third Quartile 2022 501-1,000 Lawyers Associate 59 \$500 \$747 \$926 \$768 More Than 1,000 Lawyers Partner 28 \$884 \$1,170 \$1,386 \$1,165 Associate 36 \$570 \$725 \$760 \$701 501-1,000 Lawyers Partner 16 \$927 \$1,225 \$1,568 \$1,235 More Than 1,000 Lawyers Partner 30 \$1,000 \$1,210 \$1,553 \$1,243 More Than 1,000 Lawyers Partner 30 \$1,000 \$1,210 \$1,553 \$1,243 More Than 1,000 Lawyers Partner 33 \$450 \$493 \$689 \$621 501-1,000 Lawyers Partner 33 \$450 \$493 \$689 \$621 501-1,000 Lawyers Partner 23 \$700 \$918 \$1,090 \$975 501-200 Lawyers Partner 23 \$700 \$918	Firm Size Role n Quartile Quartile Median Third Quartile 2022 2021 S01-1,000 Associate 59 \$500 \$747 \$926 \$768 \$784 More Than 1,000 Lawyers Partner 28 \$884 \$1,170 \$1,386 \$1,165 \$1,064 Associate 36 \$570 \$725 \$760 \$701 \$704 S01-1,000 Partner 16 \$927 \$1,225 \$1,568 \$1,235 \$1,106 More Than 1,000 Lawyers Partner 30 \$1,000 \$1,210 \$1,553 \$1,243 \$1,220 Associate 28 \$690 \$879 \$1,003 \$945 \$857 More Than 1,000 Lawyers Partner 33 \$450 \$493 \$689 \$621 \$585 501-1,000 Lawyers Partner 33 \$450 \$493 \$689 \$621 \$585 501-1,000 Lawyers Partner 23 \$700 \$918 \$1,090 \$975

New York NY

2022 — Real Rates for As	sociate and	Partner					Trend Analysis - Mean			
Practice Area	Firm Size	Role	n	First Quartile	Median	Third Quartile	2022	2021	2020	
Finance and Securities: Investments and Other Financial Instruments	51-200 Lawyers	Partner	13	\$650	\$749	\$894	\$799	\$844	\$848	
		Associate	20	\$500	\$614	\$736	\$620	\$558	\$582	
	201-500 Lawyers	Partner	36	\$1,109	\$1,111	\$1,111	\$1,090	\$1,034	\$963	
	501-1,000 Lawyers	Partner	127	\$1,070	\$1,405	\$1,766	\$1,413	\$1,396	\$1,282	
		Associate	227	\$685	\$835	\$1,095	\$881	\$894	\$793	
	More Than 1,000 Lawyers	Partner	73	\$950	\$1,229	\$1,605	\$1,269	\$1,266	\$1,155	
		Associate	68	\$531	\$782	\$972	\$769	\$748	\$679	
Finance and Securities: Loans and Financing	50 Lawyers or Fewer	Partner	14	\$627	\$806	\$890	\$798	\$686	\$592	
	201-500 Lawyers	Partner	58	\$1,200	\$1,475	\$1,620	\$1,342	\$1,309	\$1,222	
		Associate	90	\$633	\$760	\$950	\$748	\$745	\$750	
	501-1,000 Lawyers	Partner	83	\$1,170	\$1,520	\$1,759	\$1,462	\$1,362	\$1,277	
		Associate	104	\$735	\$955	\$1,119	\$917	\$864	\$776	
	More Than 1,000 Lawyers	Partner	100	\$1,268	\$1,479	\$1,675	\$1,441	\$1,398	\$1,352	
		Associate	129	\$750	\$940	\$1,108	\$934	\$922	\$873	
	501-1,000 Lawyers	Partner	15	\$1,692	\$1,737	\$1,786	\$1,648	\$1,491	\$1,378	
Finance and Securities: Securities and Banking Regulations	201-500 Lawyers	Partner	15	\$1,078	\$1,365	\$1,505	\$1,245	\$999	\$1,184	
		Associate	17	\$323	\$531	\$650	\$556	\$492	\$626	

New York NY

2022 — Real Rates for A	ssociate and	Partner					Trend	Analysis	s - Mean
Practice Area	Firm Size	Role	n	First Quartile	Median	Third Quartile	2022	2021	2020
Finance and Securities: Securities and Banking Regulations	501-1,000 Lawyers	Partner	14	\$1,125	\$1,330	\$1,397	\$1,270	\$1,286	\$1,201
Insurance Defense: Auto and Transportation	51-200 Lawyers	Partner	15	\$178	\$185	\$220	\$195	\$187	\$176
		Associate	11	\$160	\$165	\$180	\$169	\$163	\$154
Insurance Defense: Other	50 Lawyers or Fewer	Partner	30	\$217	\$250	\$285	\$277	\$273	\$262
		Associate	22	\$185	\$195	\$230	\$235	\$214	\$183
	51-200 Lawyers	Partner	38	\$198	\$225	\$281	\$249	\$244	\$247
		Associate	25	\$175	\$180	\$209	\$197	\$202	\$182
	201-500 Lawyers	Partner	22	\$208	\$240	\$356	\$330	\$268	\$295
		Associate	13	\$195	\$270	\$526	\$370	\$294	\$299
Insurance Defense: Personal Injury/Wrongful Death	50 Lawyers or Fewer	Associate	36	\$157	\$160	\$169	\$160	\$160	\$152
Insurance Defense: Property Damage	50 Lawyers or Fewer	Partner	30	\$175	\$195	\$213	\$206	\$203	\$180
		Associate	21	\$150	\$160	\$165	\$168	\$163	\$149
	51-200 Lawyers	Partner	34	\$190	\$210	\$315	\$252	\$270	\$255
Intellectual Property: Patents	501-1,000 Lawyers	Partner	16	\$912	\$952	\$1,165	\$988	\$930	\$962
		Associate	22	\$523	\$599	\$877	\$661	\$588	\$601
	More Than 1,000 Lawyers	Partner	15	\$895	\$1,046	\$1,210	\$1,045	\$1,066	\$997
		Associate	20	\$739	\$820	\$915	\$801	\$743	\$686

#:25746

Section IV: In-Depth Analysis for Select US Cities

New York NY

2022 — Real Rates for Associate and Partner							Trend	Trend Analysis - Mean		
Practice Area	Firm Size	Role	n	First Quartile	Median	Third Quartile	2022	2021	2020	
Miscellaneous: General Advice & Counsel	More Than 1,000 Lawyers	Partner	11	\$1,550	\$1,695	\$1,875	\$1,684	\$1,585	\$1,427	
Real Estate: Other	501-1,000 Lawyers	Associate	14	\$503	\$614	\$713	\$643	\$623	\$655	

_ _ _

Philadelphia PA By Practice Area and Firm Size

2022 — Real Rates for Associate and Partner							Trend	Analysis	s - Mean
Practice Area	Firm Size	Role	n	First Quartile	Median	Third Quartile	2022	2021	2020
Bankruptcy and Collections	201-500 Lawyers	Partner	18	\$495	\$564	\$650	\$568	\$524	\$541
		Associate	17	\$300	\$375	\$485	\$393	\$311	\$304
Commercial	51-200 Lawyers	Partner	22	\$675	\$960	\$1,096	\$867	\$678	\$628
		Associate	16	\$373	\$425	\$486	\$446	\$390	\$347
	201-500 Lawyers	Partner	39	\$625	\$732	\$826	\$740	\$627	\$619
		Associate	48	\$407	\$437	\$503	\$447	\$357	\$348
	501-1,000 Lawyers	Partner	24	\$564	\$728	\$891	\$789	\$742	\$752
	More Than 1,000 Lawyers	Partner	13	\$864	\$945	\$1,285	\$1,049	\$919	\$921
		Associate	19	\$485	\$624	\$829	\$683	\$638	\$586
Corporate: Other	51-200 Lawyers	Partner	31	\$588	\$732	\$918	\$736	\$779	\$710
		Associate	31	\$389	\$425	\$500	\$439	\$429	\$410
	201-500 Lawyers	Partner	27	\$560	\$650	\$860	\$710	\$642	\$669
		Associate	30	\$396	\$428	\$455	\$431	\$374	\$342
	501-1,000 Lawyers	Partner	26	\$652	\$719	\$935	\$777	\$794	\$803
		Associate	19	\$409	\$488	\$535	\$466	\$433	\$476
	More Than 1,000 Lawyers	Partner	50	\$818	\$895	\$1,033	\$962	\$925	\$908
		Associate	49	\$444	\$530	\$568	\$553	\$530	\$523

Philadelphia PA By Practice Area and Firm Size

2022 — Real Rates for A	Trend Analysis - Mear								
Practice Area	Firm Size	Role	n	First Quartile	Median	Third Quartile	2022	2021	2020
Corporate: Regulatory and Compliance	501-1,000 Lawyers	Associate	11	\$325	\$468	\$781	\$605	\$427	\$452
	More Than 1,000 Lawyers	Partner	19	\$688	\$830	\$891	\$804	\$847	\$783
Employment and Labor: Other	501-1,000 Lawyers	Partner	19	\$525	\$585	\$640	\$594	\$598	\$603
Insurance Defense: Auto and Transportation	50 Lawyers or Fewer	Partner	39	\$178	\$185	\$200	\$186	\$181	\$182
		Associate	40	\$170	\$170	\$200	\$178	\$169	\$158
Insurance Defense: Other	50 Lawyers or Fewer	Partner	52	\$185	\$200	\$224	\$204	\$196	\$182
		Associate	50	\$170	\$175	\$200	\$180	\$169	\$162
	51-200 Lawyers	Partner	21	\$175	\$180	\$200	\$192	\$200	\$233
		Associate	15	\$160	\$163	\$186	\$170	\$161	\$166
	201-500 Lawyers	Partner	33	\$185	\$210	\$240	\$219	\$223	\$224
		Associate	16	\$183	\$195	\$200	\$191	\$187	\$197
Insurance Defense: Property Damage	50 Lawyers or Fewer	Partner	33	\$180	\$194	\$200	\$194	\$191	\$191
		Associate	34	\$171	\$180	\$187	\$178	\$172	\$174
	51-200 Lawyers	Partner	11	\$180	\$199	\$210	\$210	\$222	\$231
		Associate	11	\$173	\$180	\$220	\$198	\$199	\$181
Intellectual Property: Patents	201-500 Lawyers	Associate	13	\$365	\$420	\$450	\$423	\$352	\$322
	501-1,000 Lawyers	Partner	12	\$660	\$760	\$825	\$785	\$660	\$730

San Francisco CA

By Practice Area and Firm Size

022 — Real Rates for Associate and Partner								Trend Analysis - Mear				
Practice Area	Firm Size	Role	n	First Quartile	Median	Third Quartile	2022	2021	2020			
Commercial	51-200 Lawyers	Partner	11	\$420	\$500	\$720	\$602	\$562	\$633			
	501-1,000 Lawyers	Partner	18	\$694	\$945	\$1,050	\$936	\$873	\$922			
		Associate	14	\$356	\$480	\$738	\$561	\$518	\$403			
Corporate: Mergers, Acquisitions and Divestitures	More Than 1,000 Lawyers	Partner	14	\$868	\$868	\$1,007	\$931	\$933	\$955			
Corporate: Other	501-1,000 Lawyers	Partner	21	\$795	\$961	\$1,125	\$994	\$894	\$871			
		Associate	12	\$662	\$829	\$1,014	\$808	\$716	\$592			
	More Than 1,000 Lawyers	Partner	12	\$958	\$1,080	\$1,194	\$1,102	\$1,039	\$926			
Corporate: Regulatory and Compliance	501-1,000 Lawyers	Partner	16	\$693	\$760	\$974	\$849	\$783	\$863			
Employment and Labor: Other	501-1,000 Lawyers	Partner	18	\$486	\$585	\$636	\$594	\$608	\$560			
	More Than 1,000 Lawyers	Partner	11	\$790	\$833	\$914	\$847	\$809	\$890			
Finance and Securities: Investments and Other Financial Instruments	501-1,000 Lawyers	Associate	13	\$620	\$780	\$890	\$755	\$745	\$753			
Financial Instruments	50 Lawyers or Fewer	Partner	26	\$205	\$250	\$265	\$245	\$236	\$248			
	201-500 Lawyers	Partner	41	\$255	\$280	\$285	\$331	\$356	\$397			
Intellectual Property: Patents	501-1,000 Lawyers	Partner	11	\$978	\$1,266	\$1,383	\$1,177	\$1,040	\$1,075			

Washington DC By Practice Area and Firm Size

022 — Real Rates for Associate and Partner								
Firm Size	Role	n	First Quartile	Median	Third Quartile	2022	2021	2020
201-500 Lawyers	Partner	39	\$749	\$820	\$1,026	\$882	\$778	\$717
	Associate	39	\$463	\$545	\$693	\$576	\$521	\$476
501-1,000 Lawyers	Partner	50	\$712	\$850	\$1,150	\$972	\$873	\$911
More Than 1,000 Lawyers	Partner	39	\$955	\$1,065	\$1,375	\$1,156	\$1,016	\$997
	Associate	27	\$634	\$837	\$1,046	\$842	\$698	\$643
201-500 Lawyers	Partner	11	\$611	\$751	\$988	\$803	\$780	\$738
More Than 1,000 Lawyers	Partner	22	\$1,061	\$1,286	\$1,369	\$1,224	\$1,142	\$1,010
	Associate	27	\$655	\$785	\$835	\$776	\$756	\$632
50 Lawyers or Fewer	Partner	25	\$495	\$618	\$761	\$606	\$585	\$583
	Associate	16	\$350	\$417	\$697	\$497	\$461	\$537
51-200 Lawyers	Partner	29	\$752	\$826	\$884	\$821	\$839	\$798
201-500 Lawyers	Partner	78	\$740	\$868	\$1,008	\$888	\$806	\$751
	Associate	64	\$453	\$562	\$680	\$577	\$550	\$478
501-1,000 Lawyers	Partner	136	\$925	\$950	\$999	\$975	\$941	\$910
	Associate	182	\$670	\$695	\$695	\$668	\$650	\$581
More Than 1,000 Lawyers	Partner	142	\$885	\$1,082	\$1,274	\$1,101	\$1,024	\$976
	Associate	117	\$536	\$703	\$915	\$751	\$702	\$641
	Firm Size 201-500 Lawyers 501-1,000 Lawyers More Than 1,000 Lawyers 201-500 Lawyers More Than 1,000 Lawyers S0 Lawyers 50 Lawyers or Fewer 51-200 Lawyers 201-500 Lawyers 50 Lawyers or Fewer 51-200 Lawyers 201-500 Lawyers 201-500 Lawyers 501-1,000 Lawyers	Firm SizeRole201-500 LawyersPartner3ssociateAssociate501-1,000 LawyersPartnerMore Than 1,000 LawyersPartner201-500 LawyersPartner201-500 LawyersPartnerMore Than 1,000 LawyersPartner50 Lawyers or FewerPartner50 Lawyers or FewerPartner51-200 LawyersPartner201-500 LawyersPartner50 Lawyers or FewerPartner51-200 LawyersPartner201-500 LawyersPartner201-500 LawyersPartner201-500 LawyersPartner3ssociateAssociate501-1,000 LawyersPartnerAssociateAssociateMore Than 1,000 LawyersPartnerMore Than 1,000 LawyersPartner	Firm SizeRolen201-500 LawyersPartner Associate39501-1,000 LawyersPartner 3939501-1,000 LawyersPartner 3939More Than 1,000 LawyersPartner 1139201-500 LawyersPartner 1127201-500 LawyersPartner 2221More Than 1,000 LawyersPartner 2222Associate Associate2750 Lawyers or FewerPartner 252550 Lawyers or FewerPartner 2525Associate Lawyers161651-200 LawyersPartner 2929201-500 LawyersPartner 162850 LawyersPartner 162950 LawyersPartner 161651-200 LawyersPartner 16182More Than 1,000 LawyersPartner 142142	Firm SizeRolenFirst Quartile201-500 LawyersPartner39\$749Associate39\$463501-1,000 LawyersPartner39\$463501-1,000 LawyersPartner50\$712More Than 1,000 LawyersPartner39\$955Associate Lawyers201\$634201-500 LawyersPartner11\$611More Than 1,000 LawyersPartner22\$1,061More Than 1,000 LawyersPartner22\$1,061Associate Fewer27\$655\$49550 Lawyers or FewerPartner 25\$49551-200 LawyersPartner Partner29\$752201-500 LawyersPartner 78\$740Associate 64\$453\$925501-1,000 LawyersPartner 136\$925More Than 1,000 LawyersPartner 136\$925More Than 1,000 LawyersPartner 142\$885	Firm SizeRolen $\begin{array}{c} \begin{array}{c} \mbox{Partner} \\ 201-500 \\ \mbox{Lawyers} \end{array}$ Partner39\$749\$820 $\begin{array}{c} \mbox{Associate} \\ \mbox{Lawyers} \end{array}$ 39\$463\$545 $\begin{array}{c} \mbox{Sol} 501-1,000 \\ \mbox{Lawyers} \end{array}$ Partner39\$463\$545 $\begin{array}{c} \mbox{More Than} \\ 1,000 \ \mbox{Lawyers} \end{array}$ Partner39\$955\$1,065 $\begin{array}{c} \mbox{Associate} \\ \mbox{Lawyers} \end{array}$ Partner39\$955\$1,065 $\begin{array}{c} \mbox{More Than} \\ 1,000 \ \mbox{Lawyers} \end{array}$ Partner11\$611\$751 $\begin{array}{c} \mbox{More Than} \\ 1,000 \ \mbox{Lawyers} \end{array}$ Partner22\$1,061\$1,286 $\begin{array}{c} \mbox{More Than} \\ 1,000 \ \mbox{Lawyers} \end{array}$ Partner22\$1,061\$1,286 $\begin{array}{c} \mbox{More Than} \\ 1,000 \ \mbox{Lawyers} \end{array}$ Partner22\$1,061\$1,286 $\begin{array}{c} \mbox{Sociate} \\ \mbox{Fewer} \end{array}$ Partner25\$495\$618 $\begin{array}{c} \mbox{Sociate} \\ \mbox{Lawyers} \end{array}$ Partner29\$752\$826 $\begin{array}{c} \mbox{Sol} \mbox{Lawyers} \end{array}$ Partner78\$740\$868 $\begin{array}{c} \mbox{Col} \mbox{Lawyers} \end{array}$ Partner78\$740\$868 $\begin{array}{c} \mbox{Sol} \mbox{Lawyers} \end{array}$ Partner136\$925\$950 $\begin{array}{c} \mbox{Sol} \mbox{Lawyers} \end{array}$ Partner1	Firm Size Role n Quartile Median Third Quartile 201-500 Partner 39 \$749 \$820 \$1,026 Associate 39 \$749 \$820 \$1,026 Associate 39 \$743 \$820 \$1,026 Sol-1,000 Partner 39 \$463 \$545 \$693 More Than 1,000 Lawyers Partner 39 \$955 \$1,065 \$1,375 Associate 27 \$634 \$837 \$1,046 201-500 Partner 11 \$611 \$751 \$988 More Than 1,000 Lawyers Partner 22 \$1,061 \$1,286 \$1,369 Associate 27 \$655 \$785 \$835 More Than 1,000 Lawyers Partner 25 \$495 \$618 \$761 Associate 27 \$655 \$785 \$884 \$201-500 \$417 \$697 Lawyers Partner 29 \$752	Firm Size Role n $\frac{First}{Quartile}$ Median $\frac{Third}{Quartile}$ 2022 201-500 Partner 39 \$749 \$820 \$1,026 \$882 Associate 39 \$749 \$820 \$1,026 \$882 Associate 39 \$463 \$545 \$693 \$576 501-1,000 Partner 50 \$712 \$850 \$1,150 \$972 More Than Partner 39 \$955 \$1,065 \$1,375 \$1,156 Associate 27 \$634 \$837 \$1,046 \$842 Associate 27 \$634 \$837 \$1,046 \$842 Associate 27 \$655 \$785 \$835 \$776 More Than Partner 22 \$1,061 \$1,286 \$1,369 \$1,224 Associate 27 \$655 \$785 \$835 \$776 S0 Lawyers Partner 25 \$495 \$618 \$71 \$606	$ \begin{array}{c c c c c c c c c c c c c c c c c c c $

Washington DC By Practice Area and Firm Size

022 — Real Rates for Associate and Partner								Trend Analysis - Mean			
Practice Area	Firm Size	Role	n	First Quartile	Median	Third Quartile	2022	2021	2020		
Corporate: Regulatory and Compliance	51-200 Lawyers	Partner	30	\$589	\$835	\$931	\$780	\$808	\$831		
		Associate	30	\$395	\$455	\$590	\$489	\$501	\$505		
	201-500 Lawyers	Partner	44	\$706	\$797	\$907	\$812	\$752	\$714		
		Associate	41	\$476	\$553	\$672	\$573	\$541	\$498		
	501-1,000 Lawyers	Partner	128	\$856	\$950	\$1,112	\$979	\$975	\$933		
		Associate	143	\$561	\$646	\$717	\$659	\$621	\$595		
	More Than 1,000 Lawyers	Partner	76	\$935	\$1,108	\$1,274	\$1,101	\$1,014	\$991		
		Associate	79	\$503	\$647	\$824	\$669	\$651	\$615		
Corporate: Tax	More Than 1,000 Lawyers	Partner	32	\$1,040	\$1,187	\$1,437	\$1,221	\$1,198	\$1,069		
		Associate	38	\$529	\$780	\$1,036	\$825	\$739	\$715		
Employment and Labor: Other	201-500 Lawyers	Partner	14	\$544	\$735	\$763	\$693	\$712	\$639		
	501-1,000 Lawyers	Partner	24	\$498	\$662	\$1,065	\$814	\$800	\$739		
		Associate	13	\$414	\$435	\$629	\$500	\$464	\$463		
	More Than 1,000 Lawyers	Partner	29	\$616	\$783	\$845	\$796	\$715	\$811		
		Associate	13	\$480	\$538	\$615	\$583	\$467	\$536		
Finance and Securities: Investments and Other Financial Instruments	501-1,000 Lawyers	Partner	28	\$986	\$1,148	\$1,371	\$1,187	\$1,051	\$1,054		
	More Than 1,000 Lawyers	Partner	23	\$982	\$1,178	\$1,375	\$1,184	\$1,200	\$1,036		

Washington DC By Practice Area and Firm Size

2022 — Real Rates for Associate and Partner

Practice Area	Firm Size	Role	n	First Quartile	Median	Third Quartile	2022	2021	2020
Finance and Securities: Loans and Financing	201-500 Lawyers	Partner	12	\$726	\$1,125	\$1,295	\$1,013	\$854	\$854
		Associate	14	\$400	\$512	\$650	\$582	\$528	\$498
Intellectual Property: Patents	201-500 Lawyers	Partner	18	\$904	\$989	\$1,032	\$931	\$901	\$730
	501-1,000 Lawyers	Partner	36	\$872	\$950	\$1,121	\$1,002	\$986	\$917
		Associate	37	\$689	\$740	\$1,003	\$776	\$690	\$649
	More Than 1,000 Lawyers	Partner	14	\$898	\$988	\$1,279	\$1,081	\$1,006	\$890
		Associate	20	\$697	\$775	\$841	\$757	\$658	\$614
Miscellaneous: General Advice & Counsel	More Than 1,000 Lawyers	Partner	12	\$1,321	\$1,400	\$1,496	\$1,394	\$1,260	\$1,162

Case 2:19-ml-02905-JAK-MRW Document 815-1 Filed 09/22/23 Page 258 of 302 Page ID

Section V: International Analysis

All data and analysis based on data collected thru Q2 2022

Section IV: International Analysis

Country	Role	n	First Quartile	Median	Third Quartile	2022	2021	2020
Argentina	Partner	22	\$52	\$58	\$240	\$135	\$122	\$160
	Associate	28	\$50	\$222	\$280	\$213	\$151	\$155
Australia	Partner	133	\$491	\$561	\$649	\$570	\$550	\$495
	Associate	192	\$261	\$322	\$423	\$347	\$348	\$319
	Paralegal	42	\$176	\$204	\$260	\$220	\$196	\$215
Austria	Partner	11	\$420	\$499	\$994	\$684	\$612	\$508
	Associate	19	\$425	\$444	\$834	\$598	\$555	\$517
Belgium	Partner	44	\$389	\$560	\$848	\$635	\$688	\$605
	Associate	78	\$231	\$339	\$582	\$446	\$393	\$391
	Paralegal	15	\$185	\$265	\$419	\$297	\$312	\$276
Bermuda	Partner	22	\$740	\$843	\$905	\$823	\$816	\$797
Brazil	Partner	70	\$295	\$350	\$500	\$396	\$419	\$429
	Associate	109	\$121	\$200	\$330	\$225	\$237	\$243

Section IV: International Analysis

Country	Role	n	First Quartile	Median	Third Quartile	2022	2021	2020
Brazil	Paralegal	36	\$49	\$75	\$75	\$81	\$99	\$107
Canada	Partner	501	\$450	\$593	\$800	\$629	\$603	\$594
	Associate	222	\$325	\$465	\$595	\$483	\$458	\$417
	Paralegal	241	\$145	\$230	\$300	\$232	\$222	\$215
Cayman Islands	Partner	20	\$1,100	\$1,240	\$1,297	\$1,184	\$1,039	\$990
China	Partner	111	\$523	\$658	\$857	\$703	\$697	\$699
	Associate	219	\$260	\$380	\$525	\$417	\$406	\$416
	Paralegal	63	\$240	\$265	\$353	\$282	\$271	\$294
Czech Republic	Partner	12	\$252	\$368	\$456	\$371	\$329	\$344
	Associate	24	\$253	\$268	\$352	\$300	\$253	\$245
Denmark	Associate	21	\$186	\$270	\$344	\$268	\$292	\$322
Finland	Partner	17	\$426	\$507	\$553	\$509	\$521	\$478
	Associate	19	\$249	\$269	\$395	\$324	\$322	\$321

Section IV: International Analysis

Country	Role	n	First Quartile	Median	Third Quartile	2022	2021	2020
Finland	Paralegal	12	\$165	\$172	\$186	\$170	\$161	\$124
France	Partner	126	\$473	\$574	\$719	\$604	\$609	\$567
	Associate	217	\$313	\$379	\$520	\$427	\$422	\$377
	Paralegal	36	\$159	\$220	\$305	\$220	\$225	\$214
Germany	Partner	248	\$365	\$517	\$712	\$569	\$549	\$522
	Associate	310	\$323	\$376	\$444	\$416	\$409	\$411
	Paralegal	60	\$201	\$225	\$261	\$241	\$215	\$210
Greece	Associate	13	\$122	\$159	\$220	\$169	\$176	\$204
Hong Kong	Partner	62	\$670	\$853	\$961	\$835	\$859	\$873
	Associate	88	\$260	\$377	\$587	\$420	\$537	\$409
	Paralegal	43	\$229	\$302	\$382	\$325	\$316	\$306
Hungary	Associate	11	\$172	\$175	\$185	\$220	\$233	\$165
India	Partner	12	\$300	\$395	\$471	\$385	\$367	\$359

Section IV: International Analysis

Country	Role	n	First Quartile	Median	Third Quartile	2022	2021	2020
India	Associate	21	\$176	\$200	\$249	\$213	\$197	\$202
Indonesia	Associate	15	\$125	\$210	\$293	\$217	\$262	\$262
Ireland	Partner	45	\$490	\$590	\$669	\$608	\$576	\$534
	Associate	71	\$311	\$393	\$431	\$385	\$397	\$365
	Paralegal	24	\$161	\$197	\$240	\$210	\$225	\$206
Israel	Partner	28	\$385	\$500	\$534	\$448	\$403	\$372
	Associate	30	\$228	\$275	\$300	\$266	\$249	\$262
Italy	Partner	36	\$383	\$531	\$598	\$555	\$577	\$515
	Associate	115	\$228	\$290	\$413	\$343	\$366	\$320
	Paralegal	17	\$122	\$159	\$222	\$179	\$161	\$143
Japan	Partner	59	\$318	\$440	\$561	\$483	\$511	\$538
	Associate	55	\$244	\$289	\$440	\$349	\$389	\$392
	Paralegal	35	\$88	\$131	\$177	\$147	\$159	\$160

Section IV: International Analysis

Countries

Country	Role	n	First Quartile	Median	Third Quartile	2022	2021	2020
Korea, Republic of	Partner	106	\$513	\$605	\$678	\$613	\$592	\$617
	Associate	98	\$270	\$324	\$400	\$335	\$308	\$298
	Paralegal	19	\$163	\$182	\$236	\$200	\$219	\$203
Luxembourg	Partner	27	\$630	\$662	\$735	\$671	\$641	\$685
	Associate	56	\$302	\$394	\$456	\$392	\$411	\$436
Mexico	Partner	26	\$356	\$446	\$514	\$469	\$417	\$448
	Associate	30	\$262	\$329	\$389	\$335	\$327	\$307
	Paralegal	13	\$102	\$120	\$139	\$123	\$145	\$132
Netherlands	Partner	81	\$400	\$489	\$669	\$545	\$597	\$537
	Associate	185	\$270	\$349	\$442	\$370	\$397	\$357
New Zealand	Partner	19	\$475	\$514	\$558	\$510	\$500	\$462
	Associate	22	\$237	\$331	\$433	\$364	\$308	\$327
Norway	Partner	20	\$370	\$411	\$551	\$500	\$527	\$487

#:25759

Countries

Country	Role	n	First Quartile	Median	Third Quartile	2022	2021	2020
Norway	Associate	18	\$201	\$248	\$299	\$265	\$244	\$263
Philippines	Associate	13	\$194	\$241	\$307	\$229	\$181	\$209
Poland	Partner	22	\$185	\$265	\$354	\$291	\$297	\$239
	Associate	68	\$147	\$182	\$209	\$193	\$196	\$191
Portugal	Associate	18	\$136	\$143	\$172	\$166	\$200	\$205
Russian Federation	Partner	28	\$401	\$675	\$783	\$639	\$670	\$656
	Associate	53	\$296	\$350	\$503	\$425	\$358	\$365
	Paralegal	25	\$150	\$150	\$230	\$202	\$174	\$176
Singapore	Partner	46	\$506	\$665	\$899	\$722	\$630	\$704
	Associate	86	\$358	\$465	\$669	\$500	\$470	\$481
	Paralegal	16	\$252	\$286	\$376	\$305	\$298	\$276
South Africa	Partner	33	\$247	\$350	\$422	\$387	\$307	\$299
	Associate	29	\$122	\$180	\$216	\$194	\$192	\$160

Section IV: International Analysis

Country	Role	n	First Quartile	Median	Third Quartile	2022	2021	2020
Spain	Partner	32	\$480	\$657	\$714	\$592	\$607	\$561
	Associate	96	\$285	\$402	\$523	\$423	\$413	\$397
Sweden	Associate	17	\$297	\$365	\$399	\$345	\$349	\$335
Switzerland	Partner	31	\$426	\$490	\$591	\$547	\$545	\$522
	Associate	37	\$318	\$363	\$455	\$404	\$386	\$362
Taiwan	Partner	18	\$269	\$354	\$413	\$357	\$437	\$408
	Associate	38	\$180	\$230	\$265	\$247	\$231	\$222
Thailand	Partner	19	\$456	\$677	\$771	\$614	\$602	\$599
	Associate	11	\$219	\$325	\$440	\$334	\$317	\$365
	Paralegal	17	\$220	\$265	\$303	\$276	\$240	\$248
Turkey	Partner	14	\$207	\$221	\$433	\$340	\$469	\$406
	Associate	46	\$196	\$205	\$313	\$259	\$251	\$224
United Arab Emirates	Partner	24	\$550	\$684	\$758	\$668	\$695	\$720

Section IV: International Analysis

Country	Role	n	First Quartile	Median	Third Quartile	2022	2021	2020
United Arab Emirate	es Associate	31	\$387	\$504	\$634	\$494	\$451	\$467
	Paralegal	14	\$220	\$289	\$361	\$292	\$274	\$272
United Kingdom	Partner	535	\$629	\$802	\$1,027	\$877	\$850	\$787
	Associate	902	\$400	\$523	\$705	\$573	\$551	\$514
	Paralegal	290	\$170	\$220	\$280	\$238	\$231	\$195
United States	Partner	10,592	\$430	\$653	\$969	\$749	\$738	\$705
	Associate	9,930	\$329	\$485	\$703	\$546	\$541	\$503
	Paralegal	4,215	\$150	\$225	\$325	\$247	\$244	\$232

Section IV: International Analysis

Australia

By Role

LULL NO		i i ui ciici	5, A3500	acco, and	rurureg	uis	
Role	n	First Quartile	Median	Third Quartile	2022	2021	2020
Partner	133	\$491	\$561	\$649	\$570	\$550	\$495
Associate	192	\$261	\$322	\$423	\$347	\$348	\$319
Paralegal	42	\$176	\$204	\$260	\$220	\$196	\$215

Section IV: International Analysis

Australia

By Practice Area and Matter Type

Practice Area	Matter Type	Role	n	First Quartile	Median	Third Quartile	2022	2021	2020
Corporate: Other	Litigation	Partner	15	\$619	\$662	\$665	\$672	\$605	\$543
		Associate	16	\$285	\$375	\$440	\$379	\$349	\$292
Corporate: Regulatory and Compliance	Non-Litigation	Partner	17	\$479	\$545	\$582	\$549	\$546	\$489
		Associate	28	\$267	\$272	\$335	\$308	\$331	\$305
Employment and Labor: Other	Non-Litigation	Associate	13	\$225	\$269	\$304	\$275	\$276	\$293
Intellectual Property: Trademarks	Non-Litigation	Associate	15	\$280	\$323	\$425	\$359	\$311	\$286

Case 2:19-ml-02905-JAK-MRW Document 815-1 Filed 09/22/23 Page 269 of 302 Page ID #:25764

Australia

By Industry Group and Matter Type

2022 — Real Rates for Partners and Associates

Section IV: International Analysis

Industry Group	Matter Type	Role	n	First Quartile	Median	Third Quartile	2022	2021	2020
Financials Excluding Insurance	Non-Litigation	Partner	40	\$551	\$610	\$664	\$628	\$633	\$608
		Associate	56	\$276	\$370	\$480	\$381	\$369	\$341
Technology and Telecommunications	Non-Litigation	Partner	38	\$377	\$535	\$573	\$487	\$458	\$451
		Associate	47	\$232	\$270	\$333	\$297	\$304	\$291

Case 2:19-ml-02905-JAK-MRW Document 815-1 Filed 09/22/23 Page 270 of 302 Page ID #:25765

Section IV: International Analysis

Australia

By Firm Size

2022 — Real Rates for Partners and Associates

Firm Size	Role	n	First Quartile	Median	Third Quartile	2022	2021	2020
50 Lawyers or Fewer	Associate	11	\$265	\$333	\$398	\$330	\$262	\$285
51-200 Lawyers	Partner	18	\$457	\$542	\$583	\$545	\$471	\$371
	Associate	22	\$256	\$288	\$325	\$308	\$256	\$267
201-500 Lawyers	Partner	20	\$559	\$613	\$652	\$615	\$607	\$572
	Associate	30	\$276	\$334	\$445	\$356	\$330	\$336
More Than 1,000 Lawyers	Partner	40	\$560	\$643	\$756	\$670	\$683	\$611
	Associate	63	\$294	\$400	\$514	\$408	\$430	\$391

#:25766

Section IV: International Analysis

Canada

By Role

Role	n	First Quartile	Median	Third Quartile	2022	2021	2020
Partner	501	\$450	\$593	\$800	\$629	\$603	\$594
Associate	222	\$325	\$465	\$595	\$483	\$458	\$417
Paralegal	241	\$145	\$230	\$300	\$232	\$222	\$215

#:25767

Canada

By Practice Area and Matter Type

Practice Area	Matter Type	Role	n	First Quartile	Median	Third Quartile	2022	2021	2020
Commercial	Litigation	Partner	116	\$399	\$521	\$635	\$529	\$542	\$533
	Non-Litigation	Partner	104	\$582	\$761	\$900	\$752	\$715	\$675
		Associate	42	\$476	\$545	\$744	\$606	\$556	\$504
		Paralegal	41	\$251	\$300	\$353	\$307	\$281	\$267
Corporate: Other	Litigation	Partner	24	\$533	\$646	\$775	\$634	\$594	\$589
	Non-Litigation	Partner	108	\$599	\$793	\$902	\$761	\$692	\$680
		Associate	37	\$441	\$540	\$717	\$594	\$524	\$476
		Paralegal	36	\$170	\$263	\$323	\$256	\$241	\$238
Corporate: Regulatory and Compliance	Non-Litigation	Partner	25	\$617	\$716	\$821	\$735	\$682	\$632
		Associate	12	\$537	\$567	\$601	\$579	\$566	\$433
Employment and Labor: Other	Litigation	Partner	12	\$415	\$526	\$552	\$507	\$591	\$568
	Non-Litigation	Partner	16	\$411	\$450	\$531	\$482	\$535	\$582
Finance and Securities: Investments and Other Financial Instruments		Partner	57	\$620	\$785	\$885	\$770	\$782	\$757
		Paralegal	24	\$250	\$330	\$365	\$318	\$299	\$294
Finance and Securities: Loans and Financing	Non-Litigation	Partner	14	\$646	\$815	\$986	\$836	\$638	\$644
Intellectual Property: Patents	Non-Litigation	Partner	11	\$335	\$560	\$614	\$526	\$501	\$445

2022 — Real Rates for Partners, Associates, and Paralegals

Section IV: International Analysis

Case 2:19-ml-02905-JAK-MRW Document 815-1 Filed 09/22/23 Page 273 of 302 Page ID #:25768

Section IV: International Analysis

Canada

By Industry Group and Matter Type

2022 — Real Rates for Partners and Associates

Industry Group	Matter Type	Role	n	First Quartile	Median	Third Quartile	2022	2021	2020
Financials Excluding Insurance	Litigation	Partner	212	\$375	\$495	\$593	\$508	\$516	\$508
	Non-Litigation	Partner	217	\$605	\$785	\$901	\$769	\$732	\$712
		Associate	73	\$475	\$590	\$747	\$621	\$576	\$532
Industrials	Non-Litigation	Partner	16	\$461	\$549	\$788	\$670	\$674	\$605
Technology and Telecommunications	Litigation	Partner	12	\$627	\$746	\$896	\$762	\$646	\$581
	Non-Litigation	Partner	31	\$426	\$534	\$635	\$541	\$554	\$552
		Associate	14	\$348	\$411	\$480	\$406	\$403	\$352

Canada

By Firm Size

Section IV: International Analysis

2022 — Real Rates for Partners and Associates

Firm Size	Role	n	First Quartile	Median	Third Quartile	2022	2021	2020
50 Lawyers or Fewer	Partner	39	\$350	\$375	\$525	\$432	\$458	\$431
	Associate	29	\$268	\$329	\$450	\$344	\$336	\$315
51-200 Lawyers	Partner	77	\$474	\$550	\$720	\$576	\$557	\$537
201-500 Lawyers	Partner	174	\$547	\$735	\$885	\$711	\$661	\$651
	Associate	77	\$425	\$505	\$600	\$519	\$483	\$456
501-1,000 Lawyers	Partner	158	\$496	\$630	\$818	\$660	\$623	\$618
	Associate	69	\$404	\$563	\$721	\$589	\$563	\$472
More Than 1,000 Lawyers	Partner	11	\$678	\$735	\$1,582	\$1,025	\$907	\$871

Section IV: International Analysis

France

By Role

Role	n	First Quartile	Median	Third Quartile	2022	2021	2020
Partner	126	\$473	\$574	\$719	\$604	\$609	\$567
Associate	217	\$313	\$379	\$520	\$427	\$422	\$377
Paralegal	36	\$159	\$220	\$305	\$220	\$225	\$214

Case 2:19-ml-02905-JAK-MRW Document 815-1 Filed 09/22/23 Page 276 of 302 Page ID #:25771

France

By Role

Section IV: International Analysis

Practice Area	Matter Type	Role	n	First Quartile	Median	Third Quartile	2022	2021	2020
Corporate: Other	Non-Litigation	Partner	14	\$285	\$370	\$574	\$520	\$533	\$508
		Associate	17	\$255	\$390	\$538	\$441	\$443	\$310
Corporate: Regulatory and Compliance	Non-Litigation	Partner	11	\$702	\$843	\$925	\$796	\$605	\$521
		Associate	12	\$336	\$389	\$573	\$448	\$402	\$302
Finance and Securities: Investments and Other Financial Instruments	5	Partner	15	\$515	\$544	\$701	\$607	\$641	\$612
		Associate	37	\$331	\$364	\$520	\$418	\$412	\$447

Case 2:19-ml-02905-JAK-MRW Document 815-1 Filed 09/22/23 Page 277 of 302 Page ID #:25772

Section IV: International Analysis

France

By Industry Group and Matter Type

2022 — Real Rates for Partners and Associates

Industry Group	Matter Type	Role	n	First Quartile	Median	Third Quartile	2022	2021	2020
Financials Excluding Insurance	Non-Litigation	Partner	60	\$476	\$540	\$646	\$569	\$590	\$568
		Associate	130	\$304	\$370	\$494	\$410	\$415	\$393
Technology and Telecommunications	Non-Litigation	Partner	25	\$468	\$574	\$574	\$549	\$546	\$513
		Associate	33	\$318	\$320	\$433	\$378	\$385	\$312

France

By Firm Size

Section IV: International Analysis

2022 — Real	Rates for	Partners ar	nd Associates

Firm Size	Role	n	First Quartile	Median	Third Quartile	2022	2021	2020
501-1,000 Lawyers	Partner	17	\$520	\$540	\$613	\$566	\$608	\$524
	Associate	38	\$290	\$350	\$410	\$367	\$372	\$382
More Than 1,000 Lawyers	Partner	63	\$535	\$677	\$841	\$699	\$706	\$658
	Associate	127	\$338	\$435	\$551	\$468	\$478	\$419

#:25774

Section IV: International Analysis

Germany By Role

Role	n	First Quartile	Median	Third Quartile	2022	2021	2020
Partner	248	\$365	\$517	\$712	\$569	\$549	\$522
Associate	310	\$323	\$376	\$444	\$416	\$409	\$411
Paralegal	60	\$201	\$225	\$261	\$241	\$215	\$210

#:2577

Section IV: International Analysis

Germany

By Practice Area and Matter Type

2022 — Real Rates for Partners, Associates, and Paralegals First Third **Practice Area** Matter Type 2022 2021 2020 Role n Median Quartile Quartile Commercial Non-Litigation Partner \$409 19 \$347 \$362 \$381 \$396 \$404 Corporate: Mergers, Non-Litigation Associate Acquisitions and 14 \$374 \$647 \$852 \$668 \$465 \$528 Divestitures **Corporate: Other** Litigation Associate 21 \$375 \$405 \$440 \$427 \$380 \$316 Non-Litigation Partner 11 \$401 \$477 \$736 \$607 \$599 \$563 Associate 19 \$320 \$395 \$523 \$488 \$467 \$462 **Corporate: Regulatory** Non-Litigation Partner and Compliance 54 \$381 \$469 \$634 \$568 \$479 \$449 Associate 74 \$325 \$353 \$411 \$384 \$398 \$398 **Employment and** Non-Litigation Associate Labor: Other 15 \$292 \$306 \$322 \$306 \$277 \$293 **Intellectual Property:** Non-Litigation Partner Other 11 \$340 \$343 \$310 \$283 \$341 \$346 **Intellectual Property:** Litigation Partner Patents 31 \$423 \$587 \$806 \$610 \$571 \$531 Non-Litigation Partner 33 \$508 \$409 \$318 \$345 \$407 \$397 Associate 22 \$343 \$380 \$393 \$388 \$354 \$320 **Intellectual Property:** Non-Litigation Partner Trademarks 12 \$470 \$715 \$443 \$725 \$647 \$539

Associate

20

\$370

\$447

\$570

\$475

\$409

\$380

Case 2:19-ml-02905-JAK-MRW Document 815-1 Filed 09/22/23 Page 281 of 302 Page ID #:25776

Section IV: International Analysis

Germany By Industry Group and Matter Type

2022 — Real Rates for Partners and Associates

Industry Group	Matter Type	Role	n	First Quartile	Median	Third Quartile	2022	2021	2020
Financials Excluding Insurance	Non-Litigation	Partner	36	\$674	\$708	\$774	\$717	\$738	\$715
		Associate	68	\$357	\$444	\$564	\$474	\$475	\$495
Health Care No	Non-Litigation	Partner	23	\$393	\$415	\$489	\$476	\$475	\$452
		Associate	19	\$295	\$329	\$413	\$354	\$360	\$366
Industrials	Non-Litigation	Partner	19	\$327	\$339	\$343	\$413	\$470	\$420
Technology and Telecommunications	Litigation	Partner	23	\$451	\$637	\$806	\$625	\$511	\$507
		Associate	17	\$321	\$399	\$405	\$392	\$337	\$352
	Non-Litigation	Partner	97	\$353	\$494	\$710	\$583	\$537	\$479
		Associate	116	\$340	\$369	\$407	\$399	\$380	\$348

Germany By Firm Size

Section IV: International Analysis

2022 — F	Real Rates for Pa	rtners, Associates	s, and Paralegals

2022 - Real Ra		iers, As	sociates, a		alegais			
Firm Size	Role	n	First Quartile	Median	Third Quartile	2022	2021	2020
50 Lawyers or Fewer	Partner	13	\$321	\$423	\$445	\$374	\$372	\$329
201-500 Lawyers	Partner	42	\$353	\$409	\$477	\$414	\$416	\$408
	Associate	41	\$353	\$353	\$385	\$364	\$351	\$339
More Than 1,000 Lawyers	Partner	124	\$540	\$688	\$771	\$669	\$652	\$642
	Associate	202	\$324	\$389	\$513	\$433	\$434	\$437

Section IV: International Analysis

United Kingdom By Role

			-	-	_		
Role	n	First Quartile	Median	Third Quartile	2022	2021	2020
Partner	535	\$629	\$802	\$1,027	\$877	\$850	\$787
Associate	902	\$400	\$523	\$705	\$573	\$551	\$514
Paralegal	290	\$170	\$220	\$280	\$238	\$231	\$195

#:2577

Section IV: International Analysis

United Kingdom

By Practice Area and Matter Type

2022 — Real Rates for Partners, Associates, and Paralegals First Third 2022 2021 2020 **Practice Area** Matter Type Role Median n Quartile Quartile Commercial Litigation Associate 18 \$365 \$411 \$594 \$429 \$382 \$446 Paralegal 16 \$63 \$167 \$230 \$158 \$179 \$186 Non-Litigation Partner 15 \$501 \$532 \$640 \$645 \$681 \$663 Associate 20 \$282 \$497 \$456 \$440 \$413 \$431 Paralegal 12 \$129 \$195 \$202 \$186 \$203 \$184 **Corporate: Mergers,** Non-Litigation Partner Acquisitions and 37 \$1,225 \$1,410 \$2,350 \$1,615 \$1,438 \$960 Divestitures Associate 57 \$620 \$856 \$1,063 \$881 \$813 \$557 **Corporate: Other** Litigation Partner 37 \$604 \$665 \$805 \$744 \$734 \$803 Associate 55 \$348 \$465 \$552 \$473 \$479 \$472 Paralegal 19 \$198 \$265 \$293 \$259 \$198 \$192 Non-Litigation Partner \$883 \$938 \$814 52 \$737 \$1,111 \$939 Associate 87 \$452 \$613 \$850 \$660 \$606 \$569 Paralegal 33 \$245 \$280 \$347 \$306 \$258 \$129 Corporate: Regulatory Non-Litigation Partner and Compliance 45 \$605 \$778 \$977 \$820 \$717 \$707 Associate 71 \$401 \$497 \$633 \$543 \$447 \$454 Paralegal 16 \$240 \$277 \$281 \$265 \$217 \$183 **Corporate: Tax** Non-Litigation Partner 20 \$608 \$809 \$837 \$846 \$1,046 \$848

#:25780

United Kingdom By Practice Area and Matter Type

Section IV: International Analysis

Practice Area	Matter Type	Role	n	First	Median	Third	2022	2021	2020
Corporate: Tax	Non-Litigation	Associate		Quartile		Quartile			
•			36	\$346	\$471	\$608	\$490	\$569	\$509
Employment and Labor: Agreements	Non-Litigation	Associate	26	\$325	\$452	\$546	\$423	\$359	\$403
Employment and Labor: Other	Litigation	Partner	15	\$854	\$971	\$1,119	\$963	\$1,030	\$842
	Non-Litigation	Partner	46	\$561	\$716	\$811	\$702	\$593	\$631
		Associate	46	\$383	\$558	\$667	\$550	\$462	\$446
Finance and Securities: Investments and Other Financial Instruments		Partner	80	\$644	\$797	\$969	\$819	\$879	\$802
		Associate	129	\$391	\$512	\$641	\$539	\$557	\$532
Finance and Securities: Loans and Financing	Non-Litigation	Partner	60	\$864	\$1,290	\$1,466	\$1,152	\$1,078	\$1,095
		Associate	115	\$614	\$785	\$980	\$762	\$713	\$663
Intellectual Property: Patents	Litigation	Partner	22	\$655	\$778	\$982	\$802	\$804	\$754
		Paralegal	14	\$196	\$233	\$272	\$230	\$221	\$161
	Non-Litigation	Partner	13	\$363	\$428	\$487	\$431	\$481	\$450
Intellectual Property: Trademarks	Non-Litigation	Partner	12	\$595	\$679	\$901	\$702	\$667	\$692
		Associate	25	\$320	\$424	\$450	\$406	\$395	\$381
		Paralegal	21	\$205	\$220	\$248	\$239	\$229	\$201
Miscellaneous: General Advice & Counsel	Non-Litigation	Partner	13	\$590	\$657	\$800	\$740	\$722	\$669
		Associate	28	\$420	\$506	\$599	\$529	\$498	\$480

Case 2:19-ml-02905-JAK-MRW Document 815-1 Filed 09/22/23 Page 286 of 302 Page ID #:25781

United Kingdom By Industry Group and Matter Type

Section IV: International Analysis

2022 — Real Rates for Partners and Associates

Industry Group	Matter Type	Role	n	First Quartile	Median	Third Quartile	2022	2021	2020
Financials Excluding Insurance	Litigation	Partner	21	\$795	\$878	\$1,157	\$962	\$875	\$794
		Associate	44	\$348	\$493	\$634	\$509	\$507	\$496
	Non-Litigation	Partner	246	\$718	\$870	\$1,100	\$914	\$916	\$888
		Associate	469	\$413	\$540	\$741	\$585	\$590	\$558
Industrials	Non-Litigation	Partner	51	\$590	\$1,284	\$2,229	\$1,286	\$1,238	\$706
		Associate	73	\$510	\$852	\$1,048	\$805	\$713	\$596
Technology and Telecommunications	Litigation	Partner	20	\$674	\$751	\$852	\$751	\$698	\$707
		Associate	29	\$364	\$475	\$551	\$451	\$403	\$389
	Non-Litigation	Partner	74	\$527	\$707	\$869	\$704	\$670	\$644
		Associate	129	\$353	\$471	\$571	\$474	\$416	\$429

United Kingdom By Firm Size

Section IV: International Analysis

2022 — Real Rates for Partners and Associates

2022 – Real Ra								
Firm Size	Role	n	First Quartile	Median	Third Quartile	2022	2021	2020
50 Lawyers or Fewer	Partner	13	\$619	\$657	\$727	\$643	\$615	\$589
	Associate	17	\$410	\$420	\$476	\$441	\$396	\$374
51-200 Lawyers	Partner	15	\$488	\$646	\$822	\$689	\$604	\$491
	Associate	11	\$362	\$485	\$597	\$541	\$410	\$352
201-500 Lawyers	Partner	34	\$668	\$794	\$866	\$781	\$837	\$699
	Associate	65	\$418	\$512	\$628	\$535	\$543	\$463
501-1,000 Lawyers	Partner	15	\$617	\$943	\$1,199	\$952	\$1,098	\$1,172
	Associate	33	\$276	\$481	\$660	\$494	\$636	\$655
More Than 1,000 Lawyers	Partner	339	\$689	\$870	\$1,101	\$905	\$874	\$838
	Associate	609	\$420	\$546	\$723	\$585	\$565	\$530

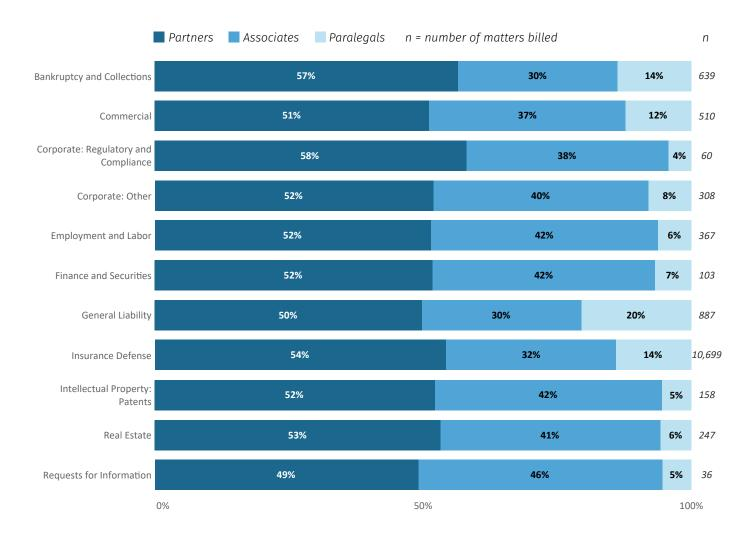
Case 2:19-ml-02905-JAK-MRW Document 815-1 Filed 09/22/23 Page 288 of 302 Page ID

Section VI: Matter Staffing Analysis

All data and analysis based on data collected thru Q2 2022

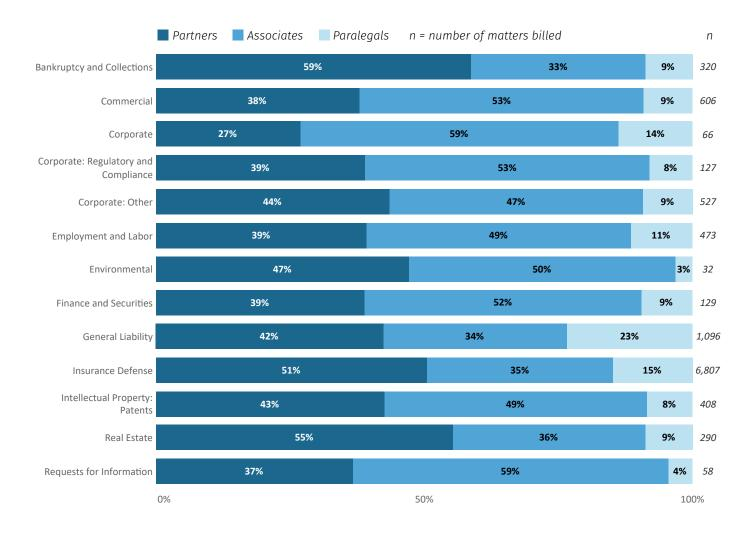
Section VI: Matter Staffing Analysis

Short Litigation Matters, 40 to 100 Total Hours Billed



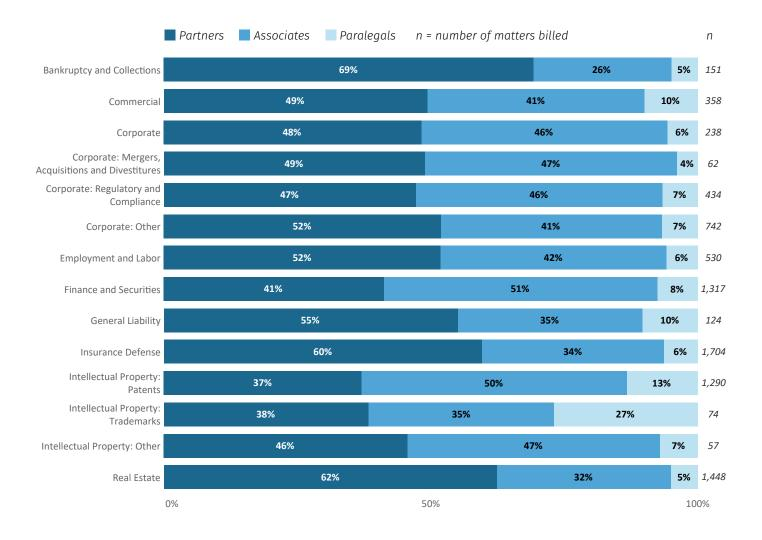
Section VI: Matter Staffing Analysis

Long Litigation Matters, More Than 100 Total Hours Billed



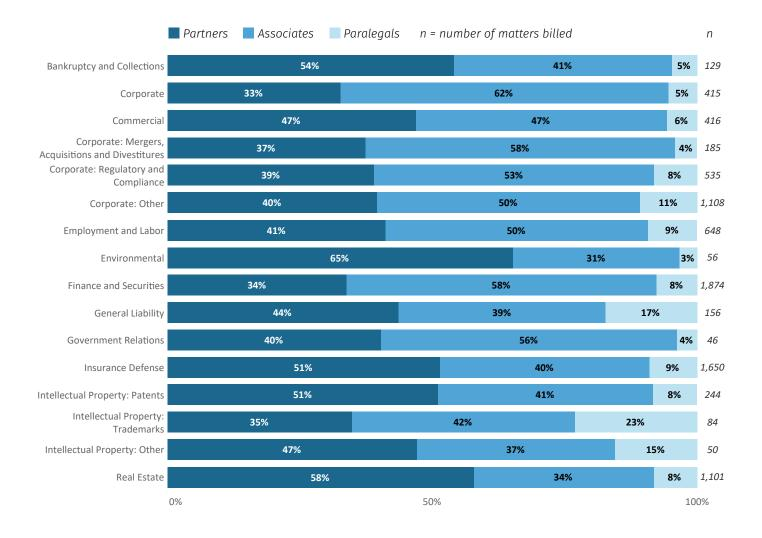
Section VI: Matter Staffing Analysis

Short Non-Litigation Matters, 40 to 100 Total Hours Billed



Section VI: Matter Staffing Analysis

Long Non-Litigation Matters, More Than 100 Total Hours Billed



Section VII: Data Methodology

All data and analysis based on data collected thru Q2 2022

Appendix: Data Methodology

Invoice Information

Data in Wolters Kluwer ELM Solutions' reference database and the 2022 Real Rate Report were taken from invoice line-item entries contained in invoices received and approved by participating companies.

Invoice data were received in the Legal Electronic Data Exchange Standard (LEDES) format (LEDES.org). The following information was extracted from those invoices and their line items:

- Law firm (which exists as a random number in the ELM Solutions reference database)
- Timekeeper ID (which exists as a random number in the ELM Solutions reference database)
- Matter ID (which exists as a random number in the ELM Solutions reference database)
- Timekeeper's position (role) within the law firm (partner, associate, paralegal, etc.)
- Uniform Task-Based Management System Code Set, Task Codes, and Activity Codes (UTBMS.com)
- Date of service
- Hours billed
- Hourly rate billed
- Fees billed

Non-Invoice Information

To capture practice area details, the matter ID within each invoice was associated with matter profiles containing areas of work in the systems of each company. The areas of work were then systematically categorized into legal practice areas. Normalization of practice areas was done based on company mappings to system-level practice areas available in the ELM Solutions system and by naming convention.

The majority of analyses included in this report have been mapped to one of 11 practice areas, further divided into sub-areas and litigation/non-litigation (for more information on practice areas and subareas, please refer to pages 232-234).

To capture location and jurisdiction details, law firms and timekeepers were systematically mapped to the existing profiles within ELM Solutions systems, as well as with publicly available data sources for further validation and normalization. Where city location information is provided, it includes any address within that city's defined Core-Based Statistical Area (CBSA) as defined by the Office of Management and Budget (OMB). The CBSAs are urban centers with populations of 10,000 or more and include all adjacent counties that are economically integrated with that urban center.

Where the analyses focus on partners, associates, and paralegals, the underlying data occasionally included some sub-roles, such as "senior partner" or "junior associate." In such instances, those timekeeper sub-roles were placed within the broader partner, associate, and paralegal segments.

Demographics regarding law firm size, location, and lawyer years of experience were augmented by incorporating publicly available information.

Appendix: Data Methodology A Note on US Cities

Throughout the report, we have used city names to refer to CBSA and consistently used the principal city in the CBSA to refer to the entire area. The following are the shorthand city names used in this report and the corresponding CBSA designations, as defined by the OMB.

CBSA Name

Principal City

Akron, OH	Akron, OH
Albany, NY	Albany-Schenectady-Troy, NY
Albuquerque, NM	Albuquerque, NM
Atlanta, GA	Atlanta-Sandy Springs-Alpharetta, GA
Austin, TX	Austin-Round Rock-Georgetown, TX
Baltimore, MD	Baltimore-Columbia-Towson, MD
Baton Rouge, LA	Baton Rouge, LA
Birmingham, AL	Birmingham-Hoover, AL
Boise City, ID	Boise City, ID
Boston, MA	Boston-Cambridge-Newton, MA-NH
Bridgeport, CT	Bridgeport-Stamford-Norwalk, CT
Buffalo, NY	Buffalo-Cheektowaga, NY
Burlington, VT	Burlington-South Burlington, VT
Charleston, SC	Charleston-North Charleston, SC
Charleston, WV	Charleston, WV
Charlotte, NC	Charlotte-Concord-Gastonia, NC-SC
Chicago, IL	Chicago-Naperville-Elgin, IL-IN-WI
Cincinnati, OH	Cincinnati, OH-KY-IN
Cleveland, OH	Cleveland-Elyria, OH
Columbia, SC	Columbia, SC
Columbus, OH	Columbus, OH
Dallas, TX	Dallas-Fort Worth-Arlington, TX
Dayton, OH	Dayton-Kettering, OH
Denver, CO	Denver-Aurora-Lakewood, CO
Detroit, MI	Detroit-Warren-Dearborn, MI
Fresno, CA	Fresno, CA
Grand Rapids, MI	Grand Rapids-Kentwood, MI
Greenville, SC	Greenville-Anderson, SC
Harrisburg, PA	Harrisburg-Carlisle, PA

Appendix: Data Methodology A Note on US Cities

Principal City

Hartford, CT Honolulu, HI Houston, TX Indianapolis, IN Jackson, MS Jacksonville, FL Kansas City, MO Lafayette, LA Las Vegas, NV Lexington, KY Little Rock, AR Los Angeles, CA Louisville, KY Madison, WI Memphis, TN Miami, FL Milwaukee, WI Minneapolis, MN Nashville, TN New Haven, CT New Orleans, LA New York, NY Oklahoma City, OK Omaha, NE Orlando, FL Philadelphia, PA Phoenix, AZ Pittsburgh, PA Portland, ME Portland, OR Providence, RI Raleigh, NC Reno, NV

CBSA Name

Hartford-East Hartford-Middletown, CT Urban Honolulu HI Houston-The Woodlands-Sugar Land, TX Indianapolis-Carmel-Anderson, IN Jackson, MS Jacksonville, FL Kansas City, MO-KS Lafayette, LA Las Vegas-Henderson-Paradise, NV Lexington-Fayette, KY Little Rock-North Little Rock-Conway, AR Los Angeles-Long Beach-Anaheim, CA Louisville/Jefferson County, KY-IN Madison, WI Memphis-Forrest City, TN-MS-AR Miami-Fort Lauderdale-Pompano Beach, FL Milwaukee-Waukesha, WI Minneapolis-St. Paul-Bloomington, MN-WI Nashville-Davidson-Murfreesboro-Franklin, TN New Haven-Milford, CT New Orleans-Metairie, LA New York-Newark-Jersey City, NY-NJ-PA Oklahoma City, OK Omaha-Council Bluffs, NE-IA Orlando-Kissimmee-Sanford, FL Philadelphia-Camden-Wilmington, PA-NJ-DE-MD Phoenix-Mesa-Chandler, AZ Pittsburgh, PA Portland-South Portland, ME Portland-Vancouver-Hillsboro, OR-WA Providence-Warwick, RI-MA Raleigh-Cary, NC Reno-Carson City-Fernley, NV

Appendix: Data Methodology A Note on US Cities

Principal City

CBSA Name

Richmond, VA Rochester, NY Sacramento, CA Salt Lake City, UT San Diego, CA San Francisco, CA San Jose, CA San Juan, PR Savannah, GA Seattle, WA St. Louis, MO Syracuse, NY Tallahassee, FL Tampa, FL Toledo, OH Trenton, NJ Tulsa, OK Washington, DC Wheeling, WV

Richmond, VA Rochester, NY Sacramento-Roseville-Folsom, CA Salt Lake City, UT San Diego-Chula Vista-Carlsbad, CA San Francisco-Oakland-Berkeley, CA San Jose-Sunnyvale-Santa Clara, CA San Juan-Bayamon-Caguas, PR Savannah, GA Seattle-Tacoma-Bellevue, WA St. Louis, MO-IL Syracuse, NY Tallahassee, FL Tampa-St. Petersburg-Clearwater, FL Toledo, OH Trenton-Princeton, NJ Tulsa, OK Washington-Arlington-Alexandria, DC-VA-MD-WV Wheeling, WV-OH

Appendix: Data Methodology

Anonymization of the Dataset

Prior to inclusion in the ELM Solutions reference database, we systematically scrubbed the data of any information that would identify a particular matter, company, law firm, invoice, or timekeeper (individual). To ensure relationships necessary for analysis, those variables were assigned randomly generated numbers. To maintain data integrity and allow for proper analysis, these numbers are linked across data tables to enforce their associations.

To further ensure anonymity and confidentiality:

- The information is published in such a manner as to make it reasonably impervious to reverse analysis should some attempt be made to determine what data might pertain to any company, law firm, timekeeper, invoice, or matter.
- The 2022 Real Rate Report will not reveal which ELM Solutions client or clients are included or excluded in its analyses.
- Clients are not and will not be informed as to whether their data are included within a particular facet of analysis.
- No textual description of any legal work performed by any individual exists in the ELM Solutions reference database.

A Note on Insurance Litigation

We aim to provide a point of comparison for companies purchasing law firm services. To improve comparability, we removed data related to insurance company defense litigation for all analyses unless noted otherwise. Insurance litigation tends to be less expensive than other types of litigation, as it is typically more repetitive and less complex.

"Real Rate" Definition

The information in this report consists of data taken from client invoices submitted by law firms for work performed from 2018 through 2022. All invoices were submitted through the ELM Solutions billing systems.

The analyses contained in this report are derived from aggregating hours, fees, and rates submitted as line items on those invoices. For a line item to qualify for inclusion in this report, it had to undergo multiple and rigorous testing processes to ensure its validity.

For example, for a rate to be loaded to the ELM Solutions reference database and used in this report, it must have been part of an invoice line entry in which all of the following items were included:

- Name of the biller
- Role of the biller
- Date of activity
- Hourly rate charged
- Time charged
- UTBMS code associated with the time charged
- Total amount charged for the activity

In addition, each line item's hourly rate was validated against its "real rate" (calculated by dividing the total amount charged for the activity by the time charged). Any line items with an hourly rate that did not align closely with the real rate were not loaded to the reference database.

Real Rate = Line-Item Total/Line-Item Hours (Units) Example: \$4,000/10 Hours = Real Rate of \$400

Adjustments the client made to line-item amounts after submission are not factored into the dataset. These types of adjustments may impact the effective rate paid by the client to the law firm but do not reflect the real rate billed.

Appendix: Data Methodology

In short, the real rate is the rate appearing on an approved invoice at the invoice line-item level.

Aggregations of data taken from millions of these line-item-level invoice entries are the core of the information analyzed.

A Note on Negotiated Rates and Billing

Practices law firms can generally follow vary for submitting "negotiated" rates on invoices. Firms may submit the negotiated rate as the hourly rate identified on the invoice line item, insert a vendor line-item adjustment to ensure compliance, or provide a vendor invoice level adjustment to bring the total amount of the fees into compliance with agreed-on discounts. Although the former two are considered part of the real rate calculation, the latter can be problematic. It is not directly linked to a line item, and therefore, to determine the rate, it should not be assumed that the adjustment is related to a specific line item. Invoice-level adjustments may represent a credit or some other type of adjustment placed on the invoice. To ensure these types of adjustments would not adversely impact the analysis contained within the 2022 Real Rate Report, the team reviewed the population of invoices and line items to determine what the deviation of the real rate might be based on inclusion or exclusion. The analysis demonstrated that the variance was not significant (less than 1%).

As such, we decided not to include the vendor-level adjustments in the report.

Types of Matters Included in the Analysis

Matters within the ELM Solutions system are associated with areas of work described and defined by ELM Solutions clients. Those areas of work were analyzed and systematically categorized into legal practice areas. Normalization of practice areas was supported by mappings to system-level practice areas available in the ELM Solutions system and by naming convention. All data included within this report have been mapped to a corresponding practice area. The majority of our analyses focus on the following 12 practice areas:

- Bankruptcy and Collections
- Commercial
- Corporate
- Employment and Labor
- Environmental
- Finance and Securities
- General Liability
- Government Relations
- Insurance Defense
- Intellectual Property
- Marketing and Advertising
- Real Estate

Within each client's areas of work, sub-areas are often identified. The lists that follow identify client areas of work and, within those areas, the sub-areas underneath each practice area. Often, the same subarea appears within different practice areas. For example, the sub-area "General/Other" when listed under "Commercial and Contracts" refers to general work provided regarding commercial and contracts matters. When listed under the "Employment and Labor" practice area, the same sub-area refers to work provided on employment and labor. Where applicable and practicable, each area and sub-area has been further subdivided into litigation and nonlitigation work for granular analysis.

Tax

Treasury

Superfund

Waste/Remediation

Loans and Financing

Appendix: Data Methodology

Bankruptcy and Collections

Chapter 11 Collections General/Other Workouts and Restructuring

Partnerships and Joint Ventures

Regulatory and Compliance

White Collar/Fraud/Abuse

Commercial (Commercial Transactions and Agreements)

Contract Breach or Dispute General, Drafting, and Review General/Other

Corporate¹

Antitrust and Competition Corporate Development General/Other Governance Information and Technology Mergers, Acquisitions, and Divestitures

Employment and Labor

ADAGeneral/OtherAgreementsImmigrationCompensation and BenefitsUnion Relations and Negotiations/NLRBDiscrimination, Retaliation, and Harassment/EEOWages, Tips, and OvertimeEmployee Dishonesty/MisconductWrongful TerminationERISAERISA

Environmental

General/Other Health and Safety

Finance and Securities

Commercial Loans and Financing Debt/Equity Offerings Fiduciary Services General/Other

General Liability

Asbestos/Mesothelioma Auto and Transportation Consumer Related Claims Crime, Dishonesty and Fraud General/Other Personal Injury/Wrongful Death Premises Product and Product Liability Property Damage Toxic Tort

SEC Filings and Financial Reporting Securities and Banking Regulations

Investments and Other Financial Instruments

1 All references to "Corporate: General/Other" in the Real Rate Report are the aggregation of all Corporate sub-areas excluding the Mergers, Acquisitions, and Divestitures sub-area and the Regulatory and Compliance sub-area.

Appendix: Data Methodology

Government Relations

General/Other Lobbying and Relations

Insurance Defense

Auto and Transportation General/Other Personal Injury/Wrongful Death Product and Product Liability Professional Liability Property Damage Toxic Tort

Intellectual Property²

General/Other Licensing Patents Trademarks

Marketing and Advertising

General/Other

Real Estate

Construction/Development Easement and Right of Way General/Other Land Use/Zoning/Restrictive Covenants Landlord/Tenant Issues Leasing Property/Land Acquisition or Disposition Titles

2 All references to "Intellectual Property: General/Other" in the Real Rate Report are the aggregation of all Intellectual Property sub-areas excluding the Patents and Trademarks sub-areas.



ELM Solutions

About Wolters Kluwer ELM Solutions

Wolters Kluwer ELM Solutions is the market-leading global provider of enterprise legal spend and matter management, contract lifecycle management, and legal analytics solutions. We provide a comprehensive suite of tools that address the growing needs of corporate legal operations departments to increase operational efficiency and reduce costs. Corporate legal and insurance claims departments trust our innovative technology and end-to-end customer experience to drive world-class business outcomes. Wolters Kluwer ELM Solutions was named a leader in both the IDC MarketScape: Worldwide Enterprise Legal Spend Management 2020 Vendor Assessment and IDC MarketScape: Worldwide Enterprise Matter Management 2020 Vendor Assessment. The award-winning products include Passport[®], one of the highest rated ELM solutions in the latest Hyperion MarketView™ Legal Market Intelligence Report; TyMetrix[®] 360°, the industry's leading SaaS-based e-billing and matter management solution; CLM Matrix, named a "strong performer" in the 2019 Q1 CLM Forrester Wave report; and the LegalVIEW[®] portfolio of legal analytics solutions based upon the industry's largest and most comprehensive legal spend database, with more than \$155 billion in invoices.